ALL KURI TEC® FOOD GRADE HOSES ARE NOW

Phthalate 1997

FREE

1405

Leaders in Thermoplastic Hose Innovation and Manufacturing

Visit us www.kuriyama.com On the Web!

EDITION 0716

KKTCA0716

Cautionary Statement

All Products sold and distributed by Kuriyama of America, Inc. are in the nature of commodities and they are sold by published specifications and not for particular purposes, uses or applications. Purchaser shall first determine their suitability for the intended purposes, uses or applications and shall either conduct its own engineering studies or tests, or retain qualified engineers, consultants or testing laboratories and consult with them before determining the proper use, suitability or propriety of the merchandise or Products for the intended purposes, uses or applications.

Kuriyama of America, Inc. ("Seller") does not recommend the Products for any particular purpose, use or application, and the Purchaser or user thereof shall assume full responsibility for the suitability, propriety, use and application of the Products. Purchaser shall follow all instructions contained in Seller's catalogs, brochures, technical bulletins and other documents regarding the Products. The Products, including but not limited to, hose, tubing or couplings, may fail due to the use or conveyance of substances at elevated or lowered temperatures or at excessive pressure, the conveyance of abrasive, injurious, flammable, explosive or damaging substances. Hose or tubing used in bent configurations will be subjected to increased abrasion. Hose clamps or couplings may loosen after initial installation and all sections of hose and tubing including connections, couplings, clamps, conductivity and bonding should be inspected frequently, regularly and consistently, and should be replaced, adjusted or re-tightened for the avoidance of leakage, for the prevention of injuries or damages, and for general safety purposes. Except as indicated in its Limited Warranty, Seller shall not be liable or responsible for direct or indirect injuries or damages caused by or attributed to the failure or malfunction of any Products sold or distributed by it.

Purchasers or users of the Products should frequently and consistently undertake inspections and protective measures with respect to the use and application of Products, which should include the examination of tube and cover, conditions of the hose or tubing, and the identification, repair or replacement of sections showing cracking, blistering, separations, internal and external abrasions, leaking or slipped couplings or connections and make proper proof tests.

Limited Warranty

The Products sold or distributed by Seller are warranted to its customers to be free from defects in material and workmanship at the time of shipment by us, subject to the following provisions.

ALL WARRANTY CLAIMS SHALL BE MADE WITHIN SIX (6) MONTHS AFTER SELLER SHIPPED THE PRODUCTS. SELLER'S LIABILITY HEREUNDER IS LIMITED AT SELLER'S EXCLUSIVE DISCRETION, TO 1) THE PURCHASE PRICE OF ANY PRODUCTS PROVING DEFECTIVE; 2) REPAIR OF ANY DEFECTIVE PRODUCT OR PART THEREOF; OR 3) REPLACEMENT OF ANY DEFECTIVE PRODUCT OR PART UPON ITS AUTHORIZED RETURN TO SELLER.

THIS WARRANTY IS IN LIEU OF AND EXCLUDES ALL OTHER WAR-RANTIES, EXPRESSED, IMPLIED, STATUTORY, OR OTHERWISE CREATED UNDER APPLICABLE LAW INCLUDING, BUT NOT LIMITED TO, THE WARRANTY OF MERCHANTABILITY AND THE WARRANTY OF FITNESS FOR A PARTICULAR PURPOSE. IN NO EVENT SHALL SELLER OR THE MANUFACTURER OF THE PRODUCT BE LIABLE FOR SPECIAL, INCIDENTAL, OR CONSEQUENTIAL DAMAGES, INCLUDING LOSS OF PROFITS, WHETHER OR NOT CAUSED BY OR RESULTING FROM THE NEGLIGENCE OF SELLER AND/OR THE MANUFACTURER OF THE PRODUCT, UNLESS SPECIFICALLY PROVIDED HEREIN. IN ADDITION, THIS WARRANTY SHALL NOT APPLY TO ANY PRODUCTS OR PORTIONS THEREOF WHICH HAVE BEEN SUBJECTED TO ABUSE, MISUSE, IMPROPER INSTALLATION, MAINTENANCE, OR OPERATION, ELECTRICAL FAILURE OR ABNORMAL CONDITIONS, AND TO PROD-UCTS WHICH HAVE BEEN TAMPERED WITH, ALTERED, MODIFIED, REPAIRED, REWORKED BY ANYONE NOT APPROVED BY SELLER, OR USED IN ANY MANNER INCONSISTENT WITH THE PROVISIONS OF THE "CAUTIONARY STATEMENT" ABOVE OR ANY INSTRUCTIONS OR SPECIFICATIONS PROVIDED WITH OR FOR THE PRODUCT.

09/2005

Information from page 6

Application Guide Caution

NOTE: This application guide provides information on typical hose applications. Actual results may vary due to variances in the operating conditions involving temperature, chemical resistance, working pressure, etc. Please refer to the specifications printed for each product in this catalog, along with information regarding chemical resistance and our Cautionary Statement, to better insure successful results.

The trademarks contained in this publication are trademarks of Kuriyama of America, Inc. and Kuriyama Canada, Inc.

2

Kuri Tec[®] Hose & Tubing Index by Series Number

		-			
Series	Page	Series	Page	Series	Page
136	21	HS1138	40	K1171	33
220	14	HS1171	41	K1173	33
221	15	HS1174	41	K1174	33
2600	12	HS1176	41	K1176	33
2840	13	HS1181	41	K1181	34
2841	13	HS1184	41	K1184	34
2844	13	HS1186	41	K1186	34
2846	13	HS1231	39	K1231	30
3300	11	HS1234	39	K1234	30
A1141	29	HS1236	39	K1236	30
A1144	29	HS1317	42	K2163	35
A1146	29	HS2163HDW	42	K3130	23
A1148	29	HS5090	39	K3150	22
A1243	54	HS5094	39	K3280	20
A1263	55	HS5096	39	K3285	20
A1307	36	HSC2840	38	K4131	49
A1317	37	HSC2841	38	K4132	49
A1628	50	HSC2844	38	K4137	49
A1661	48	HSC2846	38	K4350	51
A1687	47	HSC2960	38	K5090	28
A1730	16	K010	9	K5094	28
A3236	17	K018	8	K5096	28
A4086	46	K050	10	K6136	19
A4143	44	K2W	58	K6155	18
A4143S	44	K1131	31	K6158	18
A4164	56	K1134	31	K7000	59
A4176	57	K1136	31	K7130	27
A9350	52	K1137	31	K7160	26
HS1131	40	K1138	31	K7300	25
HS1134	40	K1154	32		
HS1136	40	K1156	32		
	k	Kuri Tec [®] Siz	zina Cod	е	
02 = 1/8"			•	= 11/4"	36 = 21/4"
03 = 3/16"				= 1 1/2"	40 = 21/2"
04 = 1/4"	08 = 1	/2" 16 =	1" 32	= 2"	48 = 3"
		Kuri Tec [®] Co Refers to last digit in			

4 = Red

5 = White

NOTE: Although every effort has been made to accurately show the color of the Kuri Tec® hoses in this catalog, because of the

BECAUSE WE CONTINUALLY EXAMINE WAYS TO IMPROVE OUR PRODUCTS, WE RESERVE THE RIGHT TO ALTER SPECIFICATIONS OR DISCONTINUE PRODUCTS WITHOUT PRIOR NOTICE.

6 = Blue

7 = Green

1 =Yellow

0 = Clear/Blue Tint 2 = Orange

3 = Black

Example: K1134 Polyair Hose is red ... the last digit (4) refers to the color code.

† Note: Color code does not apply to 136, 220 and 221 Series Products

limitations of four-color process printing, some of the colors shown herein may not be exact.

3

8 = Grey

DESCRIPTION

Cautionary, Warranty & Application Guide Caution Information	.2
Index by Series Number, Sizing and Color Code	
Application Guide	
Application Guide	

Tubing Products:

TYPE

KLEARON™ 68 - Series K018 NEW PRODUCT!	8
KLEARON™ 73 Series K010 PVC Tubing	9
K050 - 73 Shore "A" PVC Tubing	10
3300 Polyurethane-lined PVC Tubing NEW PRODUCT!	.11
2600 - 85 Shore "A" FDA Polyurethane Tubing (Bulk)	.12
2840, 41, 44, 46 - 95 Shore "A" Ether Based Polyurethane Tubing (Bulk)	13
HSC2840, 41, 44, 46 Polyurethane Self-Store Assemblies, HSC2960 Polyurethane Hose Assembly	38
220 Series LLDPE Food Grade PE Tubing	14
221 Series Industrial Grade PE Tubing	.15

Reinforced Water Supply & Food Grade Hoses:

A1730 Flexible FDA Polyethylene Hose NEW PRODUCT!1	U
A3236 High Purity LLDPE Water Hose1	7
K6155, K6158 PVC Potable Water Hoses1	8
K6136 High Purity PVC Street to Home Potable Water Hose NEW PRODUCT!19	9
K3280, K3285 NSF 61 Certified Connector Hoses2	0
136 RV Water Hose2	1
CLEARBRAID® K3150 Series RF2	2
CLEARBRAID® K3130 Series BF2	3
The Clear Evolution	4
POLYWIRE® PLUS Series K7300 NEW PRODUCT!	5
POLYSPRING® Series K71602	6
POLYWIRE® Series K71302	7

Reinforced Air & Water Hoses:

PNEU-THANE™ K5090, 94, 96 Air Hose (Bulk)	28
PNEU-THANE™ HS5090, 94, 96 Assemblies	
A1141, 44, 46, 48 PVC Polyurethane Alloy Hose (Bulk)	29
TUNDRA-AIR [®] Series K1231, K1234, K1236 Hose (Bulk) NEW PRODUCT!	
TUNDRA-AIR® HS1231, 34, 36 Assemblies	39
POLYAIR [®] Series K1131, 34, 36, 37, 38 Air Hose (Bulk)	31
POLYAIR [®] HS1131, 34, 36, 38 Assemblies	
K1154, K1156 General Purpose Air Hose (Bulk)	32
K1171, 73, 74, 76 General Service Air Hose (Bulk)	33
General Service HS1171, 74, 76 Assemblies	41
K1181, 84, 86 Utility Grade PVC Air Hose (Bulk)	34

NOTE: Color coded to match page tabs.

ТҮРЕ	DESCRIPTION	PAGI
Reinforced Air & \	Water Hoses Continued:	
Utility Grade PVC H	S1181, 84, 86 Assemblies	41
K2163 Contractor P	VC Water Hose (Bulk) NEW PRODUCT!	35
	actors Water Hose Assemblies NEW PRODUCT!	
	ty PVC Water Hose (Bulk)	
	VC Water Hose (Bulk)	
HS1317 Water Hose	Assemblies NEW PRODUCT!	42
	Air & Water Hose Assemblies:	
Kuri Tec Industrial P	oint-of-Purchase (IPOP) Display NEW PRODUCT!	43
	High Pressure Spray/Transfer Hoses:	
	ose	
	Hose with Static Wire	
	e PE Spray/Transfer Hose	
	thane 800 PSI Spray Hose	
	thane 600 PSI Spray Hose	
	600 PSI Spray Hoses	
	thane 300 PSI Spray Hose	
	ssure Spray Hose	
	e PE Yarn reinforced Dual Line Spray Hose e Plus Warranty Program	
Rumec Fenomanc	e Flus wairanty Flogran	
Technical Bulletin		
Technical Bulletin, S	pray Hoses	53
Specialty Product		
· · · · · · · · · · · · · · · · · · ·	Hose	
	ature Air Breathing Hose NEW PRODUCT!	
	PVC Air Hose, PVC Cover NEW PRODUCT!	
	PVC Air Hose, Polyurethane Cover NEW PRODUCT!	
	K2W Weighted Aeration Tubing NEW PRODUCT!	
K7000 Anti-Stat Bla	sting Hose NEW PRODUCT!	59
Specialized Produ	ict and Design Options:	
	and Design Options NEW!	60 - 61
Product Inquiry For	orm: n NEW!	60
		02
	Compliance Footnotes:	C 2
	mpliance Footnotes	
Fitting Suggestion		- 01 05
Chemical Resista		
Chemical Resistanc	e	

NOTE: Color coded to match page tabs.

BECAUSE WE CONTINUALLY EXAMINE WAYS TO IMPROVE OUR PRODUCTS, WE RESERVE THE RIGHT TO ALTER SPECIFICATIONS OR DISCONTINUE PRODUCTS WITHOUT PRIOR NOTICE.

INDEX

	K018 K010	K050	3300	2600	2840 2841 2844 2846	HSC2840 HSC2841 HSC2844 HSC2844	HSC2960	220	221	A1730	A3236	K6136 K6155 K6158	K3280 K3285	136	K3150	K3130	K7300	K7160 K7130	K5090 K5094 K5096 HS5090 HS5094 HS5096
Abrasive Slurry Transfer Aeration Systems, Ponds & Lakes Air Conditioning Drainage	· ·	~		 	 Image: A start of the start of			~	~										
Air Lines, Assembly Operations Air Lines, Breathing Air Lines, Low Temperature		~				 ✓ ✓ 	 ✓ ✓ 								~	~		~	~ ~
Air Supply Type C Anti-Stat Blasting Agents Car Wash Applications					~													 V 	
Chemical Transfer Chemical Transfer, Low Temperature Conductive Applications, Air												~							
Contamination Disposal - Incinerate Construction Water Transfer Coolant Lines										 									
Deionized Water Transfer Drain Lines — Furnace, Refrigeration, etc. Drinking Water Lines, Marine & RV	✓ ✓	~						~	~			~	~	~	 	~		 	
Environmental Clean-Up Flexible Water Connectors Food and Beverage Transfer Granular Transfer Lines	~			<pre>/</pre>	 ✓ 					~	 		~		~	~	~	~	
Ice Clearing, Aeration Ice Making Machines	 ✓ 							~											
Induction Welding Tubing Lines Injection Molding Coolant Lines In-Plant Air/Water Lines												 							
Irrigation Supply Lines Laboratory Tubing Light Duty Washdown	~																		
Liquid Food Products Lubrication/Air Drop Lines Marine Water Supply Line Metering Pumps					 									~					
Metering Pumps Municipal & Industrial Watering Paint Fluid Transfer — High Pressure Paint Fluid Transfer — Low Pressure																			
Paint Fluid Transfer — Static Conducting Pneumatic Air Lines Pneumatic Lines	V					~	~	~	~						 ✓ 	~			~
Pneumatic Parts Transfer Powdered Food Products				~											~	~		v	
Printing Press Equipment Recreational Vehicle Water Supply Line Robotic Air Lines					~									~					
Semiconductor Water Transfer Spray, Lawn, Low Pressure Spraying — Agricultural, Vineyard											 	 	~						
Spraying, Nursery Spraying, Pest Control Spraying, Tree, High Pressure Static Dissipation, In-Plant Air											_								
Static Dissipation, Prainting Equipment Static Dissipation, Painting Equipment Static Dissipation, Pneumatic Tools Temporary Residential Water Supply Line											~	~							
Transmission Fluid Transfer Vacuum & Pressure Combination Lines Vacuum Pumps & Lines																	~ ~	~	
Wastewater Lagoons, Aeration Washdown, Heavy Duty Water Bottling Equipment	·		~						~		~								
Water Distribution Lines Water Purification Systems Water Recirculation	✓ ✓		v v					~				~							
Water Sampling Water Softener Lines Water Transfer								~			~	~	~	~	~ ~	~ ~	~	~	
Water Transfer, Potable Watering — Golf Courses, Lawns			~									~	~	~	~	~	~	~	

NOTE: Color coded to match page tabs.

	A1141 A1144 A1146 A1147 A1149	K1131 K1134 K1136 K1137 K1138 HS1231 HS1234 K1231 K1234	HS1184		K2163	41207	A1317	NYLON	A 41 4 2 C	14096	A1607	A1628	K4131 K4232 K4137	K4250	40250	A1243 A1263	A4164 A4176	K2W	K7000
Abrasive Slurry Transfer	A1148	K1236	HS1189	n511/0	n52103NUW	A1307	HS1317	A4143	A4143S	A4086	A1687	A1661	A1251	K4350	A9350	A1203	A4170		K/000
Aeration Systems, Ponds & Lakes																		~	
Air Conditioning Drainage Air Lines, Assembly Operations	v	~	~	~															
Air Lines, Breathing																v			
Air Lines, Low Temperature Air Supply Type C		v		v												v			
An Supply Type C Anti-Stat Blasting Agents Car Wash Applications																			~
Chemical Transfer										~									
Chemical Transfer, Low Temperature Contamination Disposal - Incinerate								~		~									
Construction Water Transfer					V														
Coolant Lines Deionized Water Transfer	~																		
Drain Lines — Furnace, Refrigeration, etc.																			
Drinking Water Lines, Marine & RV Environmental Clean-Up																			
Flexible Water Connectors Food and Beverage Transfer Granular Transfer Lines																			
Ice Clearing, Aeration																		~	
Ice Making Machines Induction Welding Tubing Lines	~																		
Injection Molding Coolant Lines	~																		
In-Plant Air/Water Lines		v	v																
Irrigation Supply Lines Laboratory Tubing					~		~		_										
Light Duty Washdown						v													
Liquid Food Products																			
Lubrication/Air Drop Lines Marine Water Supply Line	~																		
Metering Pumps																			
Municipal & Industrial Watering Non-Conductive Applications					 												~		
Paint Fluid Transfer — High Pressure										~									
Paint Fluid Transfer — Low Pressure Paint Fluid Transfer — Static Conducting									~	~									
Paint Fluid Transfer — Static Conducting Pneumatic Air Lines		V	v	v					~										
Pneumatic Lines																			
Pneumatic Parts Transfer Powdered Food Products																			
Printing Press Equipment																			
Recreational Vehicle Water Supply Line Robotic Air Lines	~																		
Semiconductor Water Transfer	V																		
Spray, Lawn, Low Pressure														V	v				
Spraying — Agricultural, Vineyard Spraying, Nursery												~	v	~					
Spraying, Pest Control												~							
Spraying, Tree, High Pressure										~	v								
Static Dissipation, In-Plant Air Static Dissipation, Painting Equipment Static Dissipation, Pneumatic Tools																	V V V		
Temporary Residential Water Supply Line																			
Transmission Fluid Transfer Vacuum & Pressure Combination Lines	~																		
Vacuum Pumps & Lines Wastewater Lagoons, Aeration																		~	
Washdown, Heavy Duty					~		v						~						
Water Bottling Equipment Water Distribution Lines																			
Water Purification Systems Water Recirculation																		~	
Water Sampling																			
Water Softener Lines																			
Water Transfer Water Transfer, Potable		 Image: A second s	 	 Image: A start of the start of		 ✓ 	~												
						 Image: A start of the start of	 Image: A start of the start of												

NOTE: Color coded to match page tabs.



KLEARON[™] 68 Series K018 **Clear PVC Tubing**

Clear Phthalate Free PVC food grade tubing for applications requiring more flexibility.

Construction:

Crystal clear Phthalate Free PVC compound, formulated with ingredients in compliance with applicable FDA⁽⁰³⁾, RoHS⁽¹⁶⁾ and USP⁽¹⁹⁾ Class VI requirements.

Features:

- High gloss.
- Blue tint.
- Food grade clear PVC tubing.
- Self-extinguishing.
- Compound hardness 68±3 Shore "A".
- Now Phthalate Free!

Applications:

Tubing for laboratories.

Water, air, drainage lines.

• Ideal for medical applications requiring USP class VI.

· Similar to K010 applications in which a slightly more

• Beverage dispensing & ice making applications.

flexible tube is desired by the customer.

Water transfer, purification systems.

Nomi	nal Spec	cificatio	ns								
Series No.	Size Code		ninal D		ninal D		ninal all	Working Pressure† (PSI)	Standard Length	Approx. Wt. per	
		(In)	(mm)	(In)	(mm)	(In)	(mm)	@70°F (20°C)	Ctn/Coils	Pkg.	
K018	0204	1/8	3.2	1/4	6.4	1/16	1.6	65	100 ft.	2.0 lbs.	
K018	0305	3/16	4.8	5/16	7.9	1/16	1.6	55	100 ft.	2.7 lbs.	
K018	0306	3/16	4.8	3/8	9.5	3/32	2.4	60	100 ft.	4.5 lbs.	
K018	0406	1/4	6.4	3/8	9.5	1/16	1.6	55	100 ft.	3.4 lbs.	
K018	0407	1/4	6.4	7/16	11.1	3/32	2.4	58	100 ft.	5.5 lbs.	
K018	0507	5/16	7.9	7/16	11.1	1/16	1.6	50	100 ft.	4.0 lbs.	
K018	0508	5/16	7.9	1/2	12.7	3/32	2.4	55	100 ft.	6.5 lbs.	
K018	0608	3/8	9.5	1/2	12.7	1/16	1.6	45	100 ft.	4.7 lbs.	
K018	0609	3/8	9.5	9/16	14.3	3/32	2.4	50	100 ft.	7.5 lbs.	
K018	0709	7/16	11.1	9/16	14.3	1/16	1.6	35	100 ft.	5.3 lbs.	
K018	0810	1/2	12.7	5/8	15.9	1/16	1.6	30	100 ft.	6.0 lbs.	
K018	1013	5/8	15.9	13/16	20.6	3/32	2.4	35	100 ft.	11.6 lbs.	

Service Temperature Range: +25°F (-4°C) to +150°F (+65°C)

* Note: Working Pressure decreases as temperature increases. Pressure ratings can only be obtained with proper coupling procedures. Use of compression fittings with Kuri Tec® non-reinforced PVC tubing is not recommended. Hose claims involving use of these fittings will be disallowed.

NOTE: For details of the following compliances mentioned above, refer to footnotes listed on page 63.

FDA⁽⁰³⁾, Phthalate Free⁽¹⁵⁾, RoHS⁽¹⁶⁾, USP⁽¹⁹⁾

Please refer to the back page for the location of your nearest warehouse for availability of products/sizes shown.

UBING PRODUCTS

Kuri Tec[®]

KLEARON[™] 73 Series K010 **Clear PVC Tubing**

NSF

Clear food and beverage grade Phthalate Free PVC tubing.

Construction:

Crystal clear Phthalate Free PVC compound, formulated with ingredients in compliance with applicable FDA⁽⁰³⁾ requirements, meets USDA⁽¹⁸⁾, 3A⁽⁰¹⁾, NSF(13), UL(17), RoHS(16) and USP(19) Class VI criteria.

Features:

- High gloss crystal clear appearance with glass smooth interior to reduce sediment buildup.
- Blue tint to enhance clarity.
- NSF-51 certified material.
- Self-extinguishing.
- Compound hardness 73 ±3 Shore "A".
- Now Phthalate Free!


Applications:

- Tubing for laboratories.
- Water distillation lines.
- Deionized water systems.
- Air conditioning drainage.
- Refrigeration drainage.
- Air lines.
- Bottling plants.
- Beverage dispensing units.
- Ice making machines.
- Printing press equipment.
- High efficiency furnace drainage.
- Transfer of weak chemicals & acids.

† Note: Working Pressure decreases as temperature increases. Pressure ratings can only be obtained with proper coupling procedures. Use of compression fittings with Kuri Tec® nonreinforced PVC tubing is not recommended. Hose claims involving use of these fittings will be disallowed.

NOTE: For details of the following compliances mentioned above, refer to footnotes listed on page 63.

3A⁽⁰¹⁾, **FDA**⁽⁰³⁾, **NSF**⁽¹³⁾, **Phthalate** FREE⁽¹⁵⁾, RoHS⁽¹⁶⁾, UL⁽¹⁷⁾, USDA⁽¹⁸⁾ **USP**⁽¹⁹⁾



Service Temperature Range: +25°F (-4°C) to +150°F (+65°C)

Series No.	Size Code	Nom II			ninal D	Nom Wa		(PSI)	Standard Length	Approx Wt. pe
		(In)	(mm)	(In)	(mm)	(In)	(mm)	@70°F (20°C)	Ctn/Coils	Pkg.
K010	0204	1/8	3.2	1/4	6.4	1/16	1.6	65	100 ft.	2.0 lb
K010	0304	3/16	4.8	1/4	6.4	1/32	0.8	50	100 ft.	1.2 lb
K010	0305	3/16	4.8	5/16	7.9	1/16	1.6	55	100 ft.	2.7 lb
K010	0306	3/16	4.8	3/8	9.5	3/32	2.4	60	100 ft.	4.5 lb
K010	0406	1/4	6.4	3/8	9.5	1/16	1.6	55	100 ft.	3.4 lt
K010	0407	1/4	6.4	7/16	11.1	3/32	2.4	58	100 ft.	5.5 lt
K010	0408	1/4	6.4	1/2	12.7	1/8	3.2	60	100 ft.	8.0 lt
K010	0507	5/16	7.9	7/16	11.1	1/16	1.6	50	100 ft.	4.0 lt
K010	0508	5/16	7.9	1/2	12.7	3/32	2.4	55	100 ft.	6.5 lt
K010	0509	5/16	7.9	9/16	14.3	1/8	3.2	60	100 ft.	9.4 lt
K010	0608	3/8	9.5	1/2	12.7	1/16	1.6	45	100 ft.	4.7 lt
K010	0609	3/8	9.5	9/16	14.3	3/32	2.4	50	100 ft.	7.5 ll
K010	0610	3/8	9.5	5/8	15.9	1/8	3.2	55	100 ft.	10.7 II
K010	0709	7/16	11.1	9/16	14.3	1/16	1.6	35	100 ft.	6.0 II
K010	0810	1/2	12.7	5/8	15.9	1/16	1.6	30	100 ft.	6.0 I
K010	0811	1/2	12.7	11/16	17.5	3/32	2.4	40	100 ft.	9.5 II
K010	0812	1/2	12.7	3/4	19.1	1/8	3.2	45	100 ft.	13.4 II
K010	1012	5/8	15.9	3/4	19.1	1/16	1.6	25	100 ft.	8.2 II
K010	1013	5/8	15.9	13/16	20.6	3/32	2.4	35	100 ft.	11.6
K010	1014	5/8	15.9	7/8	22.2	1/8	3.2	40	100 ft.	16.1
K010	1216	3/4	19.1	1	25.4	1/8	3.2	35	100 ft.	18.8 I
K010	1218	3/4	19.1	1 1/8	28.6	3/16	4.8	40	100 ft.	30.0
K010	1220	3/4	19.1	1 1/4	31.8	1/4	6.4	45	100 ft.	42.9 II
K010	1418	7/8	22.2	1 1/8	28.6	1/8	3.2	30	100 ft.	21.4
K010	1420	7/8	22.2	1 1/4	31.8	3/16	4.8	35	100 ft.	34.1
K010	1620	1	25.4	1 1/4	31.8	1/8	3.2	25	100 ft.	24.1
K010	1622	1	25.4	1 3/8	34.9	3/16	4.8	30	100 ft.	38.2 II
K010	1624	1	25.4	1 1/2	38.1	1/4	6.4	35	100 ft.	53.6 I
K010	2024	1 1/4	31.8	1 1/2	38.1	1/8	3.2	20	50 ft.	14.8 I
K010	2026	1 1/4	31.8	1 5/8	41.3	3/16	4.8	30	50 ft.	23.1
K010	2028	1 1/4	31.8	1 3/4	44.5	1/4	6.4	40	50 ft.	32.21
K010	2430	1 1/2	38.1	1 7/8	47.6	3/16	4.8	30	50 ft.	27.1
K010	2432	1 1/2	38.1	2	50.8	1/4	6.4	35	50 ft.	37.5
K010	3240	2	50.8	2 1/2	63.5	1/4	6.4	35	50 ft.	48.2

Please refer to the back page for the location of your nearest warehouse for availability of products/sizes shown. BECAUSE WE CONTINUALLY EXAMINE WAYS TO IMPROVE OUR PRODUCTS. WE RESERVE THE RIGHT TO ALTER SPECIFICATIONS OR DISCONTINUE PRODUCTS WITHOUT PRIOR NOTICE.



Series K050 Clear PVC Tubing

Phthalate

Utility grade clear food grade Phthalate Free PVC tubing for general use applications.

Construction:

Clear Phthalate Free PVC compound formulated with ingredients in compliance with applicable FDA⁽⁰³⁾ and RoHS⁽¹⁶⁾ requirements.

Features:

- High gloss clear appearance with glass smooth interior to reduce sediment buildup.
- FDA compliant Phthalate Free PVC compound.

- Self-extinguishing.
- Compound hardness 75 ±3 Shore "A".
- Now Phthalate Free!

Applications:

- Air conditioning drainage.
- Refrigeration drainage.
- Air lines.
- Printing press equipment.
- High efficiency furnace drainage.
- Transfer of weak chemicals and acids.

Service Temperature Range: +25°F (-4°C) to +150°F (+65°C)

Nomi	nal Spec	ificati	ons							
Series	Size	Nomi	nal ID	Nomii	nal OD		al Wall kness	Working Pressuret (PSI)	Standard Length	Approx. Wgt. Per
Number	Code	(in)	(mm)	(in)	(mm)	(in)	(mm)	@70°F(20°C)	Ctn/Coils	Pkg. (lbs.)
K050	0204	1/8	3.2	1/4	6.4	1/16	1.6	65	100 ft	2.0 lbs.
K050	0305	3/16	4.8	5/16	7.9	1/16	1.6	55	100 ft	2.7 lbs.
K050	0406	1/4	6.4	3/8	9.5	1/16	1.6	55	100 ft	3.4 lbs.
K050	0408	1/4	6.4	1/2	12.7	1/8	3.2	60	100 ft	8.0 lbs.
K050	0507	5/16	7.9	7/16	11.1	1/16	1.6	50	100 ft	4.0 lbs.
K050	0608	3/8	9.5	1/2	12.7	1/16	1.6	45	100 ft	4.7 lbs.
K050	0609	3/8	9.5	9/16	14.3	3/32	2.4	50	100 ft	7.5 lbs.
K050	0610	3/8	9.5	5/8	15.9	1/8	3.2	55	100 ft	10.7 lbs.
K050	0810	1/2	12.7	5/8	15.9	1/16	1.6	30	100 ft	6.0 lbs.
K050	0812	1/2	12.7	3/4	19.1	1/8	3.2	45	100 ft	13.4 lbs.
K050	1013	5/8	15.9	13/16	20.6	3/32	2.4	35	100 ft	11.6 lbs.
K050	1014	5/8	15.9	7/8	22.2	1/8	3.2	40	100 ft	16.1 lbs.
K050	1216	3/4	19.1	1	25.4	1/8	3.2	35	100 ft	18.8 lbs.
K050	1418	7/8	22.2	1 ¹ /8	28.6	1/8	3.2	30	100 ft	21.4 lbs.
K050	1620	1	25.4	1 ¹ / ₄	31.8	1/8	3.2	25	100 ft	24.1 lbs.
K050	2024	1 ¹ / ₄	31.8	1 ¹ / ₂	38.1	1/8	3.2	20	50 ft	14.8 lbs.
K050	2430	1 ¹ / ₂	38.1	1 ⁷ /8	47.6	3/16	4.8	30	50 ft	27.1 lbs.
K050	2432	1 ¹ / ₂	38.1	2	50.8	1/4	6.4	35	50 ft	37.5 lbs.
K050	3240	2	50.8	2 ¹ / ₂	63.5	1/4	6.4	35	50 ft	48.2 lbs.


† Note: Working Pressure decreases as temperature increases. Pressure ratings can only be obtained with proper coupling procedures.

NOTE: For details of the following compliances mentioned above, refer to footnotes listed on page 63.

FDA⁽⁰³⁾, Phthalate Free⁽¹⁵⁾, RoHS⁽¹⁶⁾

Please refer to the back page for the location of your nearest warehouse for availability of products/sizes shown.

Series 3300 Ether-Based Polyurethane-Lined Clear PVC Tubing



Special clear flexible tubing combining a food grade PVC outer surface with an inner liner of NSF-61 listed polyurethane.

Construction:

73±3 Shore "A" Clear FDA⁽⁰³⁾ PVC, lined with an 80 Shore "A" clear Ether-Based Polyurethane which is in compliance with NSF⁽⁰⁹⁾ and RoHS⁽¹⁶⁾ requirements.

Features:

- NSF-61 listed polyurethane liner inside a 73±3 Shore "A" PVC outer layer.
- Non-PVC contact surface.
- The polyurethane liner offers improved oil resistance compared to PVC.

Applications:

- Applications in which a flexible tube with NSF-61 contact material is desired.
- Lower cost alternative to urethane tubing.
- Sight glass tubing.
- Low pressure oil transfer.

Nom	inal Spe	cificati	ons							
Series No.	Size Code	-	ninal D	Nom O	ninal D		ninal all	Working Pressure† (PSI)	Standard Length	Approx. Wt. per
		(In)	(mm)	(In)	(mm)	(In)	(mm)	@70°F (20°C)	Ctn/Coils	Pkg.
3300 3300 3300	0406 0507 0609	1/4 5/16 3/8	6.4 7.9 9.5	3/8 7/16 9/16	9.5 11.1 14.3	1/16 1/16 3/32	1.6 1.6 2.4	40 50 25	100 ft. 100 ft. 100 ft.	3.2 lbs. 4.0 lbs. 7.2 lbs.


Service Temperature Range: +25°F (-4°C) to +140°F (+60°C)

† Note: Working Pressure decreases as temperature increases. Pressure ratings can only be obtained with proper coupling procedures.

NOTE: For details of the following compliances mentioned above, refer to footnotes listed on page 63.

FDA⁽⁰³⁾, NSF⁽⁰⁹⁾, RoHS⁽¹⁶⁾

Please refer to the back page for the location of your nearest warehouse for availability of products/sizes shown.



Series 2600 85 Shore "A" Ether-Based Clear Food Grade Polyurethane Tubing

Clear polyurethane ether-based food grade tubing for transfer of air, fluids and abrasive slurries.

Construction:

85 Shore "A" Durometer ether-based polyurethane tubing in transparent blue tint. Blue tint 2600 material conforms to FDA⁽⁰⁷⁾ requirements. Also in compliance with RoHS⁽¹⁶⁾ requirements.

Features:

- Abrasion and cut resistance.
- Good flex fatigue and resilience characteristics.
- Excellent resistance to ozone, solvents and fuel.
- Good resistance to hydrolysis and algae.
- Slight blue tint allows see-through convenience.
- Complies with RMA's Class A designation for high oil resistance.

- Silicone-free.
- One-piece lengths.

Applications:

- Transfer of air and fluids under severe conditions.
- Feed and return lines.
- Abrasive slurry transfer.
- Granular transfer lines.
- Robotics control lines.
- Insulating sleeves.
- Lubrication lines.
- Metering pumps.

Note: Not recommended for transfer of brake fluids.

Service Temperature Range: -40°F (-40°C) to +175°F (+80°C)

Nomi	nal Spe	ecifica	ation	S							
Series	Size		ninal D		ninal D		ninal /all		/orking e† (PSI)	Standard Length	Approx. Wt. per
No.	Code	(In)	(mm)	(In)	(mm)	(In)	(mm)	@ 70°F (20°C)	@ 122°F (50°C)	Coil/Box	Pkg.
2600	0204	1/8	3.2	1/4	6.4	1/16	1.6	100	75	100 ft.	2 lbs.
2600	0305	3/16	4.8	5/16	7.9	1/16	1.6	75	50	100 ft.	3 lbs.
2600	0406	1/4	6.4	3/8	9.5	1/16	1.6	60	45	100 ft.	3.5 lbs.
2600	0507	5/16	7.9	7/16	11.1	1/16	1.6	50	35	100 ft.	4 lbs.
2600	0608	3/8	9.5	1/2	12.7	1/16	1.6	45	30	100 ft.	5 lbs.
2600	0812	1/2	12.7	3/4	19.1	1/8	3.2	60	45	100 ft.	13 lbs.

† Note: Working Pressure decreases as temperature increases. Pressure ratings can only be obtained with proper coupling procedures.

Note: When exceptional oil and fuel resistance is needed, we suggest use of Series 2810 ester-based tubing — call for details.

NOTE: For details of the following compliances mentioned above, refer to footnotes listed on page 63.

FDA⁽⁰⁷⁾, RoHS⁽¹⁶⁾

Please refer to the back page for the location of your nearest warehouse for availability of products/sizes shown.

Series 2840, 2841, 2844, 2846

95 Shore "A" Ether-Based Heavy Duty Polyurethane Tubing


Ether-based polyurethane tubing available in colors for transfer of air, fluids and abrasive slurries.

Construction:

Series 2840, 2841, 2844, 2846 — 95 Shore "A" Durometer ether-based polyurethane tubing in transparent FDA⁽⁰⁷⁾ blue tint, 2840 – Blue Tint, as well as three industrial grade solid colors: 2841 – Yellow, 2844 – Red, 2846 – Blue

Features:

- Abrasion and cut resistance.
- Good flex fatigue and resilience characteristics.
- Excellent resistance to ozone, solvents and fuel.
- Good resistance to hydrolysis and algae.
- Slight blue* tint allows see-through convenience.
- Complies with RMA's Class A designation for high oil resistance.
- Silicone-free.



- One-piece lengths.
- Individually bagged self store assemblies are available, see page 38.
- RoHS⁽¹⁶⁾ compliant.

Applications:

- Transfer of air and fluids under severe conditions.
- Feed and return lines.
- Abrasive slurry transfer.
- Granular transfer lines.
- Robotics control lines.
- Insulating sleeves.
- Lubrication lines.
- Metering pumps.

Note: Not recommended for transfer of brake fluids.

Service Temperature Range: -40°F (-40°C) to +175°F (+80°C)

No	minal	Spe	cific	ation	S									
	Serie	s No•		Size	Nomi	nal ID	Nomin	al OD		/orking e† (PSI)	Standard	Lengths	Appro per	x. Wt. Pkg.
2840 B' Tint	2841 Yellow	2844 Red	2846 Blue	Code	(In)	(mm)	(In)	(mm)	@ 70°F (20°C)	@ 122°F (50°C)	Spool/Box	Coil/Box	300 ft.	100 ft.
~	~	~	~	04	1/4	6.5	.375	9.5	125	75	300 ft.	100 ft.	9.5 lbs.	3.1 lbs.
			~	05	5/16	8.0	.472	12.0	125	75	300 ft.	100 ft.	14.7 lbs.	4.9 lbs.
~	~	~	~	06	3/8	9.5	.570	14.5	125	75	300 ft.	100 ft.	21.7 lbs.	7.2 lbs.


† Note: Working Pressure decreases as temperature increases. Pressure ratings can only be obtained with proper coupling procedures.

* Note: The blue tint Series 2840 material conforms to the same FDA regulations as Series 2600.

Note: When exceptional oil and fuel resistance is needed, we suggest use of Series 2810 ester-based tubing which is RoHS⁽¹⁵⁾ compliant — call for details.

NOTE: For details of the following compliances mentioned above, refer to footnotes listed on page 63.

FDA⁽⁰⁷⁾, RoHS⁽¹⁶⁾



220 Series Linear Low Density Food Grade Polyethylene Tubing

LLDPE food grade tubing for standard industrial applications.

Construction:

Linear low density food grade polyethylene tubing in compliance with FDA⁽⁰⁶⁾ requirements – natural color. Also in compliance with RoHS⁽¹⁶⁾ requirements.

Features:

- Economical and lightweight.
- LLDPE resin provides excellent environmental stress crack resistance.
- Natural color.

- Excellent resistance to solvents.
- Chemically inert.

Applications:

- Transfer of air and liquids in industrial applications.
- Water lines.
- Water softener lines.
- Pneumatic logic control lines.
- Vending equipment.

Nom	inal Spe	cifica	tions									
Series	Size		ninal)D		ninal D	Nom Wa			Vorking re† (PSI)	Stand Leng		Approx. Wt. per
No.	Code	(In)	(mm)	(In)	(mm)	(In)	(mm)	@ 70°F (20°C)	@ 122°F (50°C)	Spool/Coil	Pkg.	Pkg.
220	0440x1K	1/4	6.4	.170	4.3	.040	1.0	140	60	1000 ft.	Spool	11 lbs.
220	0440x2K	1/4	6.4	.170	4.3	.040	1.0	140	60	2000 ft.	Spool	22 lbs.
220	0440x500	1/4	6.4	.170	4.3	.040	1.0	140	60	500 ft.	Spool	6 lbs.
220	0440x100	1/4	6.4	.170	4.3	.040	1.0	140	60	100 ft.	Coil	1 lbs.
220	0462x2K	1/4	6.4	.125	3.1	.062	1.6	150	75	2000 ft.	Spool	30 lbs.
220	0562x15C	5/16	7.9	.188	4.8	.062	1.6	150	75	1500 ft.	Spool	30 lbs.
220	0662x1K	3/8	9.5	.250	6.4	.062	1.6	125	50	1000 ft.	Spool	25 lbs.
220	0662x500	3/8	9.5	.250	6.4	.062	1.6	125	50	500 ft.	Spool	13 lbs.
220	0662x100	3/8	9.5	.250	6.4	.062	1.6	125	50	100 ft.	Coil	3 lbs.
220	0862x500	1/2	12.7	.375	9.5	.062	1.6	100	35	500 ft.	Spool	18 lbs.
220	0862x100	1/2	12.7	.375	9.5	.062	1.6	100	35	100 ft.	Spool	3.6 lbs.
220	1062x500	5/8	15.9	.500	12.7	.062	1.6	75	25	500 ft.	Coil	23 lbs.
220	1062x100	5/8	15.9	.500	12.7	.062	1.6	75	25	100 ft.	Coil	4.8 lbs.

Service Temperature Range: -50°F (-45°C) to +140°F (+60°C)


† Note: Working Pressure decreases as temperature increases. Pressure ratings can only be obtained with proper coupling procedures.

NOTE: For details of the following compliances mentioned above, refer to footnotes listed on page 63.

FDA⁽⁰⁶⁾, RoHS⁽¹⁶⁾

Please refer to the back page for the location of your nearest warehouse for availability of products/sizes shown.

221 Series Linear Low Density Industrial Grade Polyethylene Tubing



LLDPE industrial grade colored tubing for general industrial applications.

Construction:

• Linear low density polyethylene tubing - black color in compliance with RoHS⁽¹⁶⁾ requirements.

Features:

- Economical and lightweight.
- LLDPE resin provides excellent environmental stress crack resistance.
- Resistant to sunlight and other forms of ultra-violet radiation.

- Chemically inert.
- Excellent resistance to solvents.

Applications:

- Transfer of air and liquids in industrial applications.
- Humidifier fill lines.
- For outdoor uses where exposure to sunlight occurs.
- Air conditioning drain lines.
- Instrument air lines.

Additional sizes not shown of the following colors are available on special order: 2231-Yellow, 2232-Orange, 2234-Red, 2236-Blue, 2237-Green and are in compliance with RoHS⁽¹⁶⁾ requirements.

Non	ninal Spe	cifica	tions									
Series	Size		ninal D	Nominal ID		Nominal Wall			Norking re† (PSI)	Stand Leng		Approx. Wt. per
No.	Code	(In)	(mm)	(In)	(mm)	(In)	(mm)	@ 70°F (20°C)	@ 122°F (50°C)	Spool/Coil	Pkg.	Pkg.
221	0440x2K	1/4	6.4	.170	4.3	.040	1.0	140	60	2000 ft.	Spool	22 lbs.
2231	0440x1K	1/4	6.4	.170	3.1	.040	1.0	140	60	1000 ft.	Spool	11 lbs.
2232	0440x1K	1/4	6.4	.170	3.1	.040	1.0	140	60	1000 ft.	Spool	11 lbs.
2234	0440x1K	1/4	6.4	.170	3.1	.040	1.0	140	60	1000 ft.	Spool	11 lbs.
2236	0440x1K	1/4	6.4	.170	3.1	.040	1.0	140	60	1000 ft.	Spool	11 lbs.
2237	0440x1K	1/4	6.4	.170	3.1	.040	1.0	140	60	1000 ft.	Spool	11 lbs.
221	0462x2K	1/4	6.4	.125	3.1	.062	1.6	150	75	2000 ft.	Spool	30 lbs.
221	0562x15C	5/16	7.9	.188	4.8	.062	1.6	150	75	1500 ft.	Spool	30 lbs.
221	0662x500	3/8	9.5	.250	6.4	.062	1.6	125	50	500 ft.	Spool	13 lbs.
221	0662x1K	3/8	9.5	.250	6.4	.062	1.6	125	50	1000 ft.	Spool	25 lbs.
221	0862x500	1/2	12.7	.375	9.5	.062	1.6	100	35	500 ft.	Spool	18 lbs.
221	1062x500	5/8	15.9	.500	12.7	.062	1.6	75	25	500 ft.	Coil	23 lbs.

Service Temperature Range: -50°F (-45°C) to +140°F (+60°C)

† Note: Working Pressure decreases as temperature increases. Pressure ratings can only be obtained with proper coupling procedures.

NOTE: For details of the following compliances mentioned above, refer to footnotes listed on page 63.

RoHS⁽¹⁶⁾

Please refer to the back page for the location of your nearest warehouse for availability of products/sizes shown.



Series A1730 Flexible FDA Polyethylene Hose

A flexible food grade hose for those applications in which a PVC hose may not be suitable.

Construction:

- Tube 82 Shore "A" polyethylene in compliance with FDA⁽⁰⁴⁾ and RoHS⁽¹⁶⁾ requirements.
- Reinforcement High tensile strength yarn.
- Cover 68 Shore "A" flexible polyethylene cover in compliance with FDA⁽⁰⁴⁾ and RoHS⁽¹⁶⁾ requirements.

Features:

- Flexible non-chlorinated non-PVC hose.
- Can be incinerated without harmful emissions.
- Light weight.
- Now Phthalate Free!

Applications:

- Applications involving radiation or other contaminants that require disposal of the hose after use.
- Food transfer.

Service Temperature Range: -60°F (-51°C) to +120°F (+49°C)

Nomi	nal Sp	pecific	ations								
Series	Size	Nom	ninal D	Non O	ninal D	Max. W Pressur	Standard Length		Approx. Wt. per Pkg.		
No.	Code		(mm)	@ 70°F (20°C)	@ 122°F (50°C)	Coil Length		Full Coil	Cut Length		
A1730	04	1/4	6.5	.460	11.7	150	75	500 ft.	100 ft.	22.5 lbs.	4.5 lbs.
A1730	06	3/8	9.5	.593	15.1	150	75	300 ft.	100 ft.	19.8 lbs.	6.6 lbs.
A1730	08	1/2	12.7	.740	18.8	150	75	300 ft.	100 ft.	17.3 lbs.	9.1 lbs.

† Note: Working Pressure decreases as temperature increases. Pressure ratings can only be obtained with proper coupling procedures. Use of compression fittings with Kuri Tec[®] yarn-reinforced hose is not recommended. Hose claims involving use of these fittings will be disallowed.

NOTE: For details of the following compliances mentioned above, refer to footnotes listed on page 63.



Series A3236 High Purity LLDPE Water Hose



A flexible, non-contaminating food grade hose that is ideal for use in food, beverage and water applications.

Construction:

- Tube Special co-extruded tube with the inner contact surface meeting applicable FDA⁽⁰⁴⁾, NSF⁽¹²⁾ and RoHS⁽¹⁶⁾ requirements.
- Reinforcement High tensile strength yarn.
- Cover Blue EVA copolymer... complies with FDA⁽⁰⁴⁾ and RoHS⁽¹⁶⁾ requirements.

Features:

- Extremely light weight.
- Good resistance to U. V. and weather aging.
- Exceptionally low hydrocarbon extraction into water, as compared to the EPA MCL's (maximum contaminant levels) for drinking water.
- Extremely low hydrocarbon absorption from contaminated water samples.
- Excellent low temperature flexibility.

- Excellent chemical resistance.
- Silicone-free.
- One-piece lengths.
- Opaque jacket reduces tendency for algae growth in warm, sunny applications.
- Now Phthalate Free!

Applications:

- Transfer of food, beverages and water.
- Transfer of deionized water.
- Water sampling.
- Water bottling equipment.
- Water transfer lines for semiconductor manufacturing, where applicable.
- Temporary residential water supply lines.
- Environmental clean-up applications involving water and chemicals.

Nomin	al Speci	fications	;						
Series	Series Size No. Code	Nomi	nal ID	Nomi	nal OD		Vorking re† (PSI)	Standard Length	Approx. Wt. per
No.	Code	(In)	(mm)	(In)	(mm)	@ 70°F (20°C)	@ 122°F (50°C)	Coils	Pkg.
A3236	08 12	1/2	12.7	.750 1.125	19.1	200	100	300 ft. 300 ft.	33 lbs.
A3236 A3236	12	3/4 1	19.1 25.4	1.125	28.6 34.9	200 150	100 75	300 ft.	68 lbs. 59 lbs.

Service Temperature Range: -10°F (-23°C) to +140°F (+60°C)

Note: * For applications requiring minimal stretch, this hose is also available with longitudinal cords by ordering Series A3246 . . . check with factory for minimum quantity requirements.

Use of compression fittings with Kuri Tec[®] yarn-reinforced hose is not recommended. Hose claims involving use of these fittings will be disallowed. **† Note:** Working Pressure decreases as temperature increases. Pressure ratings can only be obtained with proper coupling procedures.

NOTE: For details of the following compliances mentioned above, refer to footnotes listed on page 63.

FDA⁽⁰⁴⁾, NSF⁽¹²⁾, Phthalate Free^{(15),} RoHS⁽¹⁶⁾



A High Purity non-conductive NSF Certified, Phthalate Free hose with colored jacket which is ideal for potable water and deionized water transfer.

Construction:

- Tube Clear Phthalate Free PVC compound, formulated in compliance with FDA⁽⁰³⁾ and NSF⁽¹²⁾ criteria.
- Reinforcement High tensile strength yarn.
- Cover Phthalate Free PVC compound, available in two solid colors: K6155 – White and K6158 – Grey. Additional non-toxic colors (Red, Black, Blue, Green, Yellow and Purple) are available on a special order basis.

Features:

- Made with Phthalate Free PVC compounds certified under NSF-51/NSF-61.
- White or gray jacket to reduce tendency for algae growth and U. V. degradation in warm sunny applications.
- Non-marking cover.

- Non-perforated cover.
- Non-conductive compounds.
- Silicone-free.
- One-piece lengths.
- RoHS⁽¹⁶⁾ compliant.
- Now Phthalate Free!

Applications:

- Transfer of potable water.
- Transfer of deionized water.
- Induction welding tubing lines.
- Temporary residential water supply lines.
- Water transfer lines for semiconductor manufacturing, where applicable.
- Applications requiring a non-conductive hose.

Service Temperature Range: +25°F (-4°C) to +150°F (+65°C)

Nominal	Specifica	tions								
	dard Colors	Size	Nomi	nal ID	Nomi	nal OD		n Working 'e† (PSI)	Standard Length	Approx. Wt.
K6155 White	K6158 Grey	Code	(In)	(mm)	(In)	(mm)	@70°F (20°C)	@122°F (50°C)	Coils	per Pkg.
	~	06	3/8	9.5	.594	15.1	225	125	300 ft.	27 lbs.
~	~	08	1/2	12.7	.750	19.1	200	100	300 ft.	40 lbs.
~	~	12	3/4	19.1	1.031	26.2	150	85	200 ft.	43 lbs.
~	~	16	1	25.4	1.300	33.0	125	75	200 ft.	59 lbs.
	~	24	1 1/2	38.1	1.938	49.2	100	50	100 ft.	64 lbs.

† Note: Working Pressure decreases as temperature increases. Pressure ratings can only be obtained with proper coupling procedures. Use of compression fittings with Kuri Tec[®] yarn-reinforced hose is not recommended. Hose claims involving use of these fittings will be disallowed.

NOTE: For details of the following compliances mentioned above, refer to footnotes listed on page 63.

FDA⁽⁰³⁾, NSF⁽¹²⁾, Phthalate Free⁽¹⁵⁾, RoHS⁽¹⁶⁾

Please refer to the back page for the location of your nearest warehouse for availability of products/sizes shown.

Series K6136 High Purity Street to Home Potable Water Hose

CERTIFIED UNDER STANDARD 51



A quality NSF Certified, Phthalate Free potable water hose specifically designed for temporary water supply and bypass applications.

Construction:

- Tube Pure white Phthalate Free PVC compound, formulated in compliance with applicable FDA⁽⁰³⁾ and RoHS⁽¹⁶⁾ requirements... meets NSF⁽¹²⁾ criteria.
- Reinforcement High tensile strength yarn, with longitudinal yarns to prevent elongation under pressure.
- Cover Blue high quality Phthalate Free PVC compound, uniquely blended to provide excellent abrasion- and weather-resistance . . . blue color signifies pure water line.

Features:

- High purity NSF-61⁽¹²⁾ certified tube material diminishes water quality concerns regarding surfaces which are contacted by potable water.
- Inner tube is less porous than the tube in commonly-used conventional rubber hoses, and is easier to flush and keep clean.
- Silicone-free.
- White inner tube and blue cover reduce tendency for algae growth in warm, sunny environments.

- Extremely light weight 22 to 25% lighter than conventional rubber hose . . . helps to reduce worker fatigue.
- Hassle-free and easier to use . . . requires less installation time than rigid pipe.
- Strong and durable . . . ideal for construction site environments.
- Heavy duty construction limits kinking in the hot summer sun.
- Good abrasion resistance.
- Does not leave a bad taste or odor in the water, unlike conventional rubber hoses.
- Now Phthalate Free!

Applications:

- Transfer of potable water.
- Water purification systems.
- Temporary surface bypass potable water lines for municipal construction sites.
- Water sampling.

Nomin	al Specif	fications	•						
Series	Size	Nomi	inal ID	Nomi	nal OD		Vorking re† (PSI)	Standard Length	Approx. Wt. per
No.	Code	(In)	(mm)	(In)	(mm)	@ 70°F (20°C)	@ 122°F (50°C)	Reel	Pkg.
K6136	12	3/4	19.1	1.125	28.6	250	110	500 ft.	168 lbs.
K6136	32	2	50.8	2.48	63.0	110	45	100 ft.	96 lbs.

Service Temperature Range: -10°F (-23°C) to +150°F (+65°C)

† Note: Working Pressure decreases as temperature increases. Pressure ratings can only be obtained with proper coupling procedures. Use of compression fittings with Kuri Tec[®] yarn-reinforced hose is not recommended. Hose claims involving use of these fittings will be disallowed.

Note: Series K6136 is sold in Canada under the Pureflex® name.

NOTE: For details of the following compliances mentioned above, refer to footnotes listed on page 63.

FDA⁽⁰³⁾, NSF⁽¹²⁾, Phthalate Free⁽¹⁵⁾, RoHS⁽¹⁶⁾

Please refer to the back page for the location of your nearest warehouse for availability of products/sizes shown.



A flexible, Phthalate Free non-contaminating NSF-61 certified hose that is ideal for use in drinking water applications.

Construction:

- Tube Clear K3280 or white K3285 Phthalate Free tube compound is formulated in compliance with applicable FDA⁽⁰³⁾ regulations, certified under NSF⁽¹⁰⁾ and RoHS⁽¹⁶⁾ criteria.
- Reinforcement High tensile strength multifilament polyester yarn.
- Cover Clear Phthalate Free PVC compound formulated in compliance with applicable FDA⁽⁰³⁾ regulations, certified under NSF⁽¹¹⁾ criteria.

Kuri Tec[®]



Features:

- Made with PVC Phthalate Free compounds certified under NSF-61.
- When coupled properly, hose will pass high temperature extreme test requirement of ASME⁽⁰²⁾ criteria.
- Closely-packed white polyester yarn design ensures minimal expansion of the hose while in service.
- Silicone-free.
- One-piece lengths (cut pieces also available).
- Now Phthalate Free!

Applications:

- Flexible water connectors.
- Transfer of potable water.
- Transfer of deionized water.
- Water transfer lines for semiconductor manufacturing, where applicable.

Nominal Specifications Series No. Max. Working Standard Approx. Nominal ID Nominal OD Pressure[†] (PSI) Size Length Wt. per K3280 K3285 @ 70°F @ 150°F Coils Code Pkg. (In) (mm) (In) Clear White Tube (mm)(20°C) (66°C) 04 .260 6.6 .440 11.1 180 125 500 ft. 28 lbs. ~ * 05 .320 8.1 .485 12.3 180 125 500 ft. 29 lbs. 06 .380 9.7 .595 15.1 180 125 500 ft. 46 lbs. 1 08 .505 12.8 .740 18.8 180 125 500 ft. 64 lbs.

Service Temperature Range: +14°F (-10°C) to +140°F (+60°C) Domestic Hot and Cold Water

† Note: Working Pressure decreases as temperature increases. The pressure ratings of hose assemblies can be affected by the type of fitting used and the coupling procedure. We cannot be responsible for the suitability of the user's fittings or the coupling method used. Use of compression fittings with Kuri Tec[®] yarn-reinforced hose is not recommended. Hose claims involving use of these fittings will be disallowed.

*** Note:** Non stock item.

NOTE: For details of the following compliances mentioned above, refer to footnotes listed on page 63.

ASME⁽⁰²⁾, FDA⁽⁰³⁾, NSF⁽¹¹⁾, Phthalate Free⁽¹⁵⁾, RoHS⁽¹⁶⁾

Series 136 Non-Toxic RV Water Hose – IAPMO TS 25 & 31 Listed



Specifically designed for use in water pressure lines on recreational vehicles and boats — certified with IAPMO for cold water systems.

Construction:

- Tube White Phthalate Free PVC compound, formulated in compliance with FDA⁽⁰³⁾, NSF⁽¹¹⁾ and RoHS⁽¹⁶⁾ criteria.
- Reinforcement High tensile strength yarn.
- Cover Clear Phthalate Free PVC compound, formulated in compliance with FDA⁽⁰³⁾ and NSF⁽¹¹⁾ criteria.

Features:

- Manufactured in compliance with standard IAPMO TS 25.
- Certified for use in recreational vehicle cold water pressure systems.
- Opaque core tube reduces tendency for algae growth in warm sunny applications.

- Core tube material complies with standard IAPMO TS 31 and the requirements of NSF 61⁽¹¹⁾.
- Silicone-free.
- One-piece lengths.
- Now Phthalate Free!

Applications:

- Specifically designed and formulated for use as water pressure lines in the recreational vehicle and marine markets.
- Drinking water lines in recreational vehicles and pleasure craft.
- Suitable for potable water applications where a transparent hose is not required.

Nomina	al Specif	ications							
Series	Size		ninal D		ninal)D		Norking re† (PSI)	Standard Length	Approx. Wt. per
No.	Code	(in)	(mm)	(In)	(mm)	@ 70°F (20°C)	@ 122°F (50°C)	Coils	Pkg.
136	06	3/8	9.5	.565	16.7	150	60	500 ft.	39 lbs.
136	08	1/2	12.7	.688	17.5	150	60	500 ft.	49 lbs.
136	10	5/8	15.9	.813	20.7	150	60	300 ft.	36 lbs.

Service Temperature Range: +25°F (-4°C) to +125°F (+52°C)

† Note: Working Pressure decreases as temperature increases. Pressure ratings can only be obtained with proper coupling procedures. Use of compression fittings with Kuri Tec[®] yarn-reinforced hose is not recommended. Hose claims involving use of these fittings will be disallowed.

Note: A black colored jacket version (Series 133) is also available on request.

NOTE: For details of the following compliances mentioned above, refer to footnotes listed on page 63.

FDA⁽⁰³⁾, IAPMO⁽⁰⁸⁾, NSF⁽¹¹⁾, Phthalate Free⁽¹⁵⁾, RoHS⁽¹⁶⁾





Phthalate

A lightweight standard wall crystal clear Phthalate Free yarn reinforced hose suitable for a wide variety of food and beverage applications.

Construction:

Crystal clear Phthalate Free PVC compound, formulated with ingredients in compliance with applicable FDA⁽⁰³⁾ requirements, meets USDA⁽¹⁸⁾, 3A⁽⁰¹⁾, NSF⁽¹³⁾, UL⁽¹⁷⁾, RoHS⁽¹⁶⁾ and USP⁽¹⁹⁾ Class VI criteria. Reinforced with spiraled polyester yarn and longitudinal orange tracer yarns for identification.

Features:

- Constructed with Phthalate Free compounds.
- NSF-51 certified material.
- Crystal clear allows visual confirmation of product flow.
- Longitudinally-reinforced to reduce elongation under pressure.

Light weight.

- Self-extinguishing.
- Non-marking.
- Silicone-free.
- Non-conductive.
- One-piece lengths.
- Resistant to chemicals (see chemical-resistance chart).
- Compound hardness 73 ±3 Shore "A".
- Now Phthalate Free!

Applications:

- Food & beverage dispensing.
- Deionized water.
- Liquid food products.
- Air and water lines.
- Powdered food products.
- Potable water transfer.
- Air breathing lines.
- Pneumatic lines.
- Packaging machines.

Nom	inal S	pecifi	catio	ns							
Series	Size		ninal D	Non Ol	ninal D		/orking re† (PSI)	Standard	I Lengths	Approx. Wt. per Pkg.	
No.	Code	(In)	(mm)	(In)	(mm)	@ 70°F (20°C)	@ 122°F (50°C)	Full Coil	Cut Length	Full Coil	Cut Length
K3150	03	3/16	4.8	.375	9.5	250	150	300 ft.	100 ft.	13 lbs.	4 lbs.
K3150	04	1/4	6.5	.438	11.1	250	150	300 ft.	100 ft.	17 lbs.	6 lbs.
K3150	05	5/16	7.9	.531	13.5	250	135	300 ft.	100 ft.	24 lbs.	8 lbs.
K3150	06	3/8	9.5	.594	15.1	225	125	300 ft.	100 ft.	27 lbs.	9 lbs.
K3150	08	1/2	12.7	.750	19.1	200	100	300 ft.	100 ft.	40 lbs.	13 lbs.
K3150	10	5/8	15.9	.891	22.6	200	100	200 ft.	100 ft.	35 lbs.	18 lbs.
K3150	12	3/4	19.1	1.031	26.2	150	85	200 ft.	100 ft.	43 lbs.	22 lbs.
K3150	16	1	25.4	1.300	33.0	125	75	200 ft.	100 ft.	59 lbs.	30 lbs.
K3150	20	1 1/4	31.8	1.620	41.1	100	55	100 ft.	50 ft.	45 lbs.	23 lbs.
K3150	24	1 1/2	38.1	1.938	49.2	100	50	100 ft.	50 ft.	64 lbs.	32 lbs.
K3150	32	2	50.8	2.490	63.2	75	35	100 ft.	50 ft.	94 lbs.	47 lbs.
K3150	MM04	.157	4.0	.354	9.0	250	150	_	100 ft.	_	4 lbs.
K3150	MM06	.236	6.0	.433	11.0	250	150		100 ft.	—	6 lbs.
K3150	MM08	.315	8.0	.531	13.5	250	135		100 ft.	—	8 lbs. 🔁
K3150	MM10	.394	10.0	.630	16.0	225	125		100 ft.	—	10 lbs.
K3150	MM12	.472	12.0	.709	18.0	200	100		100 ft.	—	12 lbs.
K3150	MM19	.748	19.0	1.024	26.0	150	85	—	100 ft.	—	21 lbs.

Service Temperature Range: +25°F (-4°C) to +150°F (+65°C)



† Note: Working Pressure decreases as temperature increases. Pressure ratings can only be obtained with proper coupling procedures. Use of compression fittings with Kuri Tec[®] yarn-reinforced hose is not recommended. Hose claims involving use of these fittings will be disallowed.

CLEARBRAID® is a registered trademark of Accuflex Industrial Hose, Ltd. and is used under license by Kuriyama of America, Inc.

NOTE: For details of the following compliances mentioned above, refer to footnotes listed on page 63.

3A⁽⁰¹⁾, **FDA**⁽⁰³⁾, **NSF**⁽¹³⁾, **P**hthalate **F**ree⁽¹⁵⁾, **R**0**HS**⁽¹⁶⁾, **UL**⁽¹⁷⁾, **USDA**⁽¹⁸⁾, **USP**⁽¹⁹⁾

CLEARBRAID® K3130 Series BF **Heavy Wall PVC Food** & Beverage Hose

NSF CERTIFIED UNDER STANDARD 51

A heavier walled crystal clear Phthalate Free yarn reinforced hose suitable for a wide variety of food and beverage applications.

Construction:

Crystal clear Phthalate Free PVC compound, formulated with ingredients in compliance with applicable FDA⁽⁰³⁾ requirements, meets USDA⁽¹⁸⁾, 3A⁽⁰¹⁾, NSF⁽¹³⁾, UL⁽¹⁷⁾, RoHS⁽¹⁶⁾ and USP⁽¹⁹⁾ Class VI criteria. Reinforced with spiraled polyester yarn and longitudinal blue tracer yarns for identification.

Features:

- Constructed with Phthalate Free compounds.
- NSF-51 certified material.

Nominal Specifications

- Crystal clear allows visual confirmation of product flow.
- Longitudinally-reinforced to reduce elongation under pressure.
- · Light weight.
- Self-extinguishing.

- Non-marking.
- Silicone-free.
- One-piece lengths.
- Resistant to chemicals (see chemical-resistance chart).
- Compound hardness 73 ±3 Shore "A".
- Now Phthalate Free!

Applications:

- Food & beverage dispensing.
- Deionized water.
- Liquid food products.
- Air and water lines.
- Powdered food products.
- Potable water transfer.
- Air breathing lines.
- Pneumatic lines.
- Packaging machines.

Service Temperature Range: +25°F (-4°C) to +150°F (+65°C)

		heenu	Jauoi	19							
Series	Size	Nominal Nominal ID OD		-	lorking re† (PSI)	Standard	d Lengths	Approx. Wt. per Pkg.			
No.	Code	(In)	(mm)	(In)	(mm)	@ 70°F (20°C)	@ 122°F (50°C)	Full Coil	Cut Length	Full Coil	Cut Length
K3130	02	1/8	3.2	.328	8.3	350	200	300 ft.	100 ft.	12 lbs.	4 lbs.
K3130	03	3/16	4.8	.406	10.3	350	200	300 ft.	100 ft.	17 lbs.	6 lbs.
K3130	04	1/4	6.5	.500	12.7	350	200	300 ft.	100 ft.	24 lbs.	8 lbs.
K3130	05	5/16	7.9	.563	14.3	275	160	300 ft.	100 ft.	28 lbs.	9 lbs.
K3130	06	3/8	9.5	.625	15.9	275	145	300 ft.	100 ft.	32 lbs.	11 lbs.
K3130	08	1/2	12.7	.813	20.7	250	130	300 ft.	100 ft.	52 lbs.	17 lbs.
K3130	10	5/8	15.9	1.000	25.4	225	125	200 ft.	100 ft.	52 lbs.	26 lbs.
K3130	12	3/4	19.1	1.125	28.6	200	120	200 ft.	100 ft.	60 lbs.	30 lbs.
K3130	16	1	25.4	1.375	34.9	150	85	200 ft.	100 ft.	76 lbs.	38 lbs.
K3130	20	1 1/4	31.8	1.750	44.5	125	75	100 ft.	50 ft.	64 lbs.	32 lbs.
K3130	24	1 1/2	38.1	2.000	50.8	100	65	100 ft.	50 ft.	75 lbs.	38 lbs.
K3130	32	2	50.8	2.500	63.5	75	55	100 ft.	50 ft.	96 lbs.	48 lbs. 丿

† Note: Working Pressure decreases as temperature increases. Pressure ratings can only be obtained with proper coupling procedures. Use of compression fittings with Kuri Tec® yarn-reinforced hose is not recommended. Hose claims involving use of these fittings will be disallowed.

CLEARBRAID® is a registered trademark of Accuflex Industrial Hose, Ltd. and is used under license by Kuriyama of America, Inc.

NOTE: For details of the following compliances mentioned above, refer to footnotes listed on page 63.

3A⁽⁰¹⁾. FDA⁽⁰³⁾. NSF⁽¹³⁾. Phthalate Free⁽¹⁵⁾. RoHS⁽¹⁶⁾. UL⁽¹⁷⁾. USDA⁽¹⁸⁾. USP⁽¹⁹⁾



Kuri Tec® **THE CLEAR EVOLUTION!**

 CRYSTAL CLEAR PHTHALATE FREE PVC
 GLASS SMOOTH INTERIOR
 ABRASION RESISTANT
 COMPLIES WITH - 3A⁽⁰¹⁾, FDA⁽⁰³⁾, NSF⁽¹³⁾, Phthalate Free⁽¹⁵⁾, RoHS⁽¹⁶⁾, USDA⁽¹⁸⁾

POLYWIRE® PLUS SERIES K7300

- Wire Reinforced For Vacuum and
 - Static Dissipation
 - Yarn Reinforced For Pressure
- Kink Resistant for Tight Bends



POLYWIRE® PLUS THE BEST OF BOTH DESIGNS IN ONE HOSE!

POLYWIRE[®] Series K7130 Heavy Wall

• Helical Wire

- Full Vacuum
- Grounding Wire for Static Dissipation
- Kink Resistant Design

POLYSPRING[®] Series K7160 Standard Wall

CLEARBRAID® Series K3150 Standard Wall

CLEARBRAID[®] Series K3130 Heavy Wall

• Yarn Reinforced for High Pressure Applications

POLYWIRE® PLUS Series K7300 Hose Heavy Wall Wire-Yarn Reinforced Vacuum/ Pressure Hose



A unique crystal clear Phthalate Free PVC hose suitable for applications requiring a vacuum hose with higher pressure capability or as a pressure hose with vacuum capability.

Construction:

- Crystal clear Phthalate Free PVC compound reinforced with high tensile yarns and helically-wound spring steel wire.
- The inner food contact surface is made with Phthalate Free PVC compound formulated with ingredients in compliance with applicable FDA⁽⁰³⁾ requirements, meets USDA⁽¹⁸⁾, 3A⁽⁰¹⁾, NSF⁽¹³⁾ and RoHS⁽¹⁶⁾ criteria.

Features:

- Wire helix reinforcement prevents kinking or collapsing... hose diameter will not expand under normal rated working pressures.
- 29.9" Hg vacuum rating @ 70°F.
- Electrogalvanized helical steel wire can be used for static dissipation (see below ††).
- Yarn reinforcement provides higher working pressure.
- Heavy duty construction prevents hose O.D. from expanding and I.D. from collapsing.



- Crystal clear allows visual confirmation of product flow Glass-smooth interior – reduces material buildup.
- Inner contact surface material is NSF certified for food applications (standard 51). It also meets other criteria such as 3A and USDA.
- Resistant to chemicals (see chemical-resistance chart in Kuri Tec Catalog).
- Self-extinguishing.
- Non-marking.
- Silicone-free.
- Now Phthalate Free!

Applications:

- Pressure and vacuum applications which require excellent kink resistance.
- Ideal for applications which require the hose to withstand both high vacuum and pressure.
- Water transfer.
- Liquid food transfer.

Nominal Specifications												
Series No.	Size	Nomi	nal ID	Nominal OD		Maximum Working Pressure† (PSI)		Standard	Approx. Wt.	Min. Bend		
Series NU.	O. Code (In) (mm)		(In)	(mm)	mm) @ 70°F @ 122°F Ler (20°C) (50°C)		Length Coils	per Pkg.	Radius @ 70°F			
K7300	08	1/2	12.7	.906	23.0	250	125	25/50/100 ft.	6.5/13/26 lbs.	2"		
K7300	12	3/4	19.1	1.196	30.4	225	112	25/50/100 ft.	10/20/40 lbs.	2 1/2"		
K7300	16	1	25.4	1.464	37.2	225	112	25/50/100 ft.	13.3/26.5/53 lbs.	3 1/2"		
K7300	20	1 1/4	31.8	1.780	45.2	175	87	25/50 ft.	18.5/37 lbs.	4 1/2"		
K7300	24	1 1/2	38.1	2.030	51.6	175	87	25/50 ft.	21.5/43 lbs.	5 1/2"		
K7300	32	2	50.8	2.600	66.0	150	75	25/50 ft.	32/64 lbs.	7"		

Service Temperature Range: +15°F (-9°C) to +150°F (+65°C)

† Note: Working Pressure decreases as temperature increases. Pressure ratings can only be obtained with proper coupling procedures. Use of compression fittings with Kuri Tec[®] yarn-reinforced hose is not recommended. Hose claims involving use of these fittings will be disallowed. †† Caution: This product is designed to dissipate static electricity when the metal wire is properly connected to ground, through the fitting or other means.

NOTE: For details of the following compliances mentioned above, refer to footnotes listed on page 63.

3A⁽⁰¹⁾, FDA⁽⁰³⁾, NSF⁽¹³⁾, Phthalate Free⁽¹⁵⁾, RoHS⁽¹⁶⁾, USDA⁽¹⁸⁾

Please refer to the back page for the location of your nearest warehouse for availability of products/sizes shown.



POLYSPRING® Series K7160 Standard Wall PVC Food & Beverage Vacuum/

Transfer Hose

Phthalate

Standard wall food and beverage grade vacuum/transfer hose with rated working pressures.

Construction:

Crystal clear Phthalate Free PVC compound, formulated with ingredients in compliance with applicable FDA⁽⁰³⁾ requirements, meets USDA⁽¹⁸⁾, 3A⁽⁰¹⁾, NSF⁽¹³⁾, UL⁽¹⁷⁾, USP⁽¹⁹⁾ and RoHS⁽¹⁶⁾ criteria. Reinforced with helically-wound spring steel wire.

Features:

- 29.9" HG vacuum rating @ 70°F.
- Spiral wire reinforcement prevents kinking or collapsing
 ... hose diameter will not expand under normal rated working pressures.
- Crystal clear allows visual confirmation of product flow.
- Glass-smooth interior reduces material buildup.
- Electrogalvanized helical steel wire can be used for static dissipation (see below[‡]).
- Resistant to chemicals (see chemical-resistance chart).

- Non-marking.
- Silicone-free.
- One-piece lengths.
- Special cut piece lengths available through 1" ID size check with factory.
- Now Phthalate Free!

Applications:

- Full vacuum lines.
- Industrial vacuum pumps.
- Food & beverage dispensing.
- Air and water supply lines.
- Pneumatic parts transfer.
- Car wash applications.
- Coolant lines.
- Air breathing lines.
- Deionized water systems.

• Self-extinguishing.

Service Temperature Range: +25°F (-4°C) to +150°F (+65°C)

Nomin	ial Sp	ecifica	tions							
Series No.	Size	Nomi	nal ID	Nomii	nal OD		n Working re† (PSI)	Standard	Approx. Wt.	Min. Bend Radius
Selles No.	Code	(in)	(mm)	(In)	(mm)	@ 70°F (20°C)	@ 122°F (50°C)	Length Coils	per Pkg.	@ 70°F
K7160	04	1/4	6.4	.460	11.7	150	70	50/100 ft.	3.5/7 lbs.	1"
K7160	06	3/8	9.5	.600	15.2	100	70	50/100 ft.	5.5/11 lbs.	1 1/2"
K7160	08	1/2	12.7	.750	19.1	100	70	50/100 ft.	7.5/15 lbs.	2"
K7160	10	5/8	15.9	.891	22.6	100	50	50/100 ft.	9.5/19 lbs.	2 1/2"
K7160	12	3/4	19.1	1.031	26.2	70	50	50/100 ft.	12/24 lbs.	3"
K7160	16	1	25.4	1.297	32.9	70	35	50/100 ft.	16.5/33 lbs.	4"
K7160	20	1 1/4	31.8	1.609	40.9	70	35	50 ft.	25 lbs.	5"
K7160	24	1 1/2	38.1	1.860	47.2	50	30	50 ft.	29 lbs.	6"
K7160	32	2	50.8	2.391	60.7	50	30	50 ft.	42 lbs.	8"
K7160	36	2 1/4	57.2	2.750	69.9	50	30	50 ft.	58 lbs.	9"
K7160	40	2 1/2	63.5	3.000	76.2	50	30	50 ft.	69 lbs.	10"
K7160	48	3	76.2	3.500	88.9	50	30	25/50 ft.	40.5/81 lbs.	12"

† Note: Working Pressure decreases as temperature increases. Pressure ratings can only be obtained with proper coupling procedures. Use of compression fittings with Kuri Tec[®] yarn-reinforced hose is not recommended. Hose claims involving use of these fittings will be disallowed.

‡ CAUTION: This product is designed to dissipate static electricity when the metal wire is properly connected to ground, through the fitting or other means.

NOTE: For details of the following compliances mentioned above, refer to footnotes listed on page 63.

3A⁽⁰¹⁾, FDA⁽⁰³⁾, NSF⁽¹³⁾, Phthalate Free⁽¹⁵⁾, RoHS⁽¹⁶⁾, UL⁽¹⁷⁾, USDA⁽¹⁸⁾, USP⁽¹⁹⁾

Phthalate

Kuri Tec[®]

POLYWIRE® Series K7130

Heavy Wall PVC Food & Beverage Vacuum/ **Transfer Hose**



Heavy wall food and beverage grade Phthalate Free vacuum/transfer hose with rated working pressures.

Construction:

Crystal clear Phthalate Free PVC compound, formulated with ingredients in compliance with applicable FDA⁽⁰³⁾ requirements, meets USDA⁽¹⁸⁾, 3A⁽⁰¹⁾, NSF⁽¹³⁾, UL⁽¹⁷⁾, USP⁽¹⁹⁾ and RoHS⁽¹⁶⁾ criteria. Reinforced with helically-wound spring steel wire.

Features:

- 29.9" HG vacuum rating @ 70°F.
- Spiral wire reinforcement prevents kinking or collapsing ... hose diameter will not expand under normal rated working pressures.
- Crystal clear allows visual confirmation of product flow.
- Glass-smooth interior reduces material buildup.
- Electrogalvanized helical steel wire can be used for static dissipation (see below[±]).
- Resistant to chemicals (see chemical-resistance chart).
- Compound hardness 73 ±3 Shore "A".

- Self-extinguishing.
- Non-marking.
- Silicone-free.
- One-piece lengths.
- Special cut piece lengths available through 1" ID size check with factory.
- Now Phthalate Free!

Applications:

- Full vacuum lines.
- Industrial vacuum pumps.
- Food & beverage dispensing.
- Air and water supply lines.
- Car wash applications.
- Coolant lines.
- Air breathing lines.
- Pneumatic parts transfer.
- Deionized water systems.

Service Temperature Range: +25°F (-4°C) to +150°F (+65°C)

Nomin	ial Sp	ecifica	tions							
Series No.	Size	Nomi	nal ID	Nominal OD			n Working re† (PSI)	Standard	Approx. Wt.	Min. Bend Radius
Series NU.	Code	(In)	(mm)	(In)	(mm)	@ 70°F (20°C)	@ 122°F (50°C)	Length Coils	per Pkg.	@ 70°F
K7130	04	1/4	6.4	.500	12.7	250	80	50/100 ft.	5/10 lbs.	1"
K7130	06	3/8	9.5	.625	15.9	150	80	50/100 ft.	6.5/13 lbs.	1 1/2"
K7130	08	1/2	12.7	.813	20.7	150	80	50/100 ft.	10.5/21 lbs.	2"
K7130	10	5/8	15.9	1.000	25.4	150	65	50/100 ft.	15/30 lbs.	2 1/2"
K7130	12	3/4	19.1	1.125	28.6	150	65	50/100 ft.	18/36 lbs.	3"
K7130	16	1	25.4	1.375	34.9	100	50	50/100 ft.	22/44 lbs.	4"
K7130	20	1 1/4	31.8	1.750	44.5	100	50	50 ft.	37 lbs.	5"
K7130	24	1 1/2	38.1	2.000	50.8	100	35	50 ft.	42 lbs.	6"
K7130	32	2	50.8	2.500	63.5	100	35	50 ft.	56 lbs.	8"

+ Note: Working Pressure decreases as temperature increases. Pressure ratings can only be obtained with proper coupling procedures. Use of compression fittings with Kuri Tec® yarn-reinforced hose is not recommended. Hose claims involving use of these fittings will be disallowed.

‡ CAUTION: This product is designed to dissipate static electricity when the metal wire is properly connected to ground, through the fitting or other means

NOTE: For details of the following compliances mentioned above, refer to footnotes listed on page 63.

3A⁽⁰¹⁾. FDA⁽⁰³⁾. NSF⁽¹³⁾. Phthalate Free⁽¹⁵⁾. RoHS⁽¹⁶⁾. UL⁽¹⁷⁾. USDA⁽¹⁸⁾. USP⁽¹⁹⁾



An extremely lightweight, tough, flexible pneumatic air tool hose that is suitable for a wide range of industrial and construction applications.

Construction:

- Tube Clear ether-based polyurethane.
- Reinforcement High tensile strength yarn.
- Cover Ether-based polyurethane, available in three colors: K5090 Turquoise Tint, K5094 Red, K5096 Blue.

Features:

- Very lightweight and flexible . . . helps to cut down on work-related injuries.
- Good flex fatigue and resilience characteristics.
- Excellent resistance to oils and solvents.
- High oil resistance, complies with ARPM's Class A Designation.
- Superior cut-resistance.
- High abrasion-resistance . . . provides extra long life compared with conventional PVC or rubber air hoses.

Kuri Tec[®]

PNEU-THANE[™] Series K5090, K5094, K5096

Lightweight Reinforced Polyurethane Pneumatic Air Tool Hose

- Good resistance to hydrolysis and algae in warm water applications.
- Silicone-free core and cover.
- Non-conductive compounds.
- Non-marking cover.
- One-piece lengths.
- Individually shrink-wrapped assemblies are available, see page 39.
- RoHS⁽¹⁶⁾ compliant.

Applications:

- For use with pneumatic air tools such as roofing nailers, sanders, chippers, impact wrenches, screwdrivers and staplers.
- In-plant assembly line air service.
- Automotive repair and body shops.
- Construction sites.
- Marine applications.
- Air service for spray painting equipment.

Service	Temperature	Range: -40°F	(-40°C) to	+185°F (+85°C)
---------	-------------	--------------	------------	----------------

Nomi	Nominal Specifications														
Standard	Stock Colors	Size	Nominal ID Nominal OD Pressure† (PSI) Lengths		Nominal ID		Nominal ID		Nominal OD			Approx. Wt. per Pkg.			
K5090 Aqua	K5094 Red K5096 Blue	Code	(In)	(mm)	(In)	(mm)	@70°F (20°C)	@122°F (50°C)	Reel	Coil/Box	500 ft.	100 ft.			
~		04 05	1/4 5/16	6.5 8.0	.395 .472	10.0 12.0	250 250	200 200	500 ft. 500 ft.	100 ft. 100 ft.	27 lbs. 32 lbs.	4 lbs. 5 lbs.			
~	~~~~~~~~~~~~~~~~~~~~~~~~~~~~~~~~~~~~~~~	06 08	3/8 1/2	9.5 12.5	.560 .688	14.2 17.5	250 250	200 200	500 ft. 500 ft.	100 ft. 100 ft.	47 lbs. 57 lbs.	8 lbs. 10 lbs.			

† Note: Working Pressure decreases as temperature increases. Pressure ratings can only be obtained with proper coupling procedures.

NOTE: For details of the following compliances mentioned above, refer to footnotes listed on page 63.

RoHS⁽¹⁶⁾

Please refer to the back page for the location of your nearest warehouse for availability of products/sizes shown.

Series A1141, A1144, A1146, A1148 Special Purpose PVC/ Polyurethane Air Hose



This special blended hose is ideal for general air and water applications that need to operate at higher temperatures than traditional PVC hoses.

Construction:

- Tube Grey PVC/polyurethane alloy.
- Reinforcement High tensile strength yarn.
- Cover PVC/polyurethane alloy, available in four colors: A1141 Yellow, A1144 Red, A1146 Blue, A1148 Grey.

Features:

- Grey core tube has excellent cut resistance . . . complies with ARPM's Class A designation for high oil resistance.
- Highly abrasion-resistant alloy jacket.
- Smooth, non-marking pin-pricked cover.
- Good flexibility over a wide temperature range.
- Good fitting retention at elevated temperatures.

- Silicone-free materials.
- One-piece lengths.
- RoHS⁽¹⁶⁾ compliant.

Applications:

- Transfer of air and water.
- Ideal for applications in rugged or higher temperature environments.
- Induction welding tubing lines.
- Injection molding coolant lines.
- Transfer of deionized water.
- Transfer of transmission and power steering fluids.
- Lubrication/air drop lines.
- Robotic and pneumatic air lines.
- Automotive assembly line air hoses.

Note: Not recommended for transfer of brake fluids.

Service Temperature Range: 0°F (-18°C) to +185°F (+85°C)

Nominal Specifications														
Standard S	tock Colors		Nomi	nal ID	Nomii	nal OD		n Working re† (PSI)	Standard	Approx. Weight				
A1144 Red	A1141 Yellow A1146 Blue A1148 Grey	Size Code	(in)	(mm)	(In)	(mm)	@70°F (20°C)	@122°F (50°C)	Length Reels	per Pkg.				
✓ *	~	04 05	1/4 5/16	6.5 8.0	.460 .520	11.7 13.2	300 300	200 200	500 ft. 500 ft.	37 lbs. 44 lbs.				
v	~	06	3/8	9.5	.625	15.9	300	200	500 ft.	67 lbs.				
\checkmark	 ✓ 	08	1/2	12.7	.770	19.6	300	200	500 ft.	88 lbs.				
*		10	5/8	15.9	.969	24.6	300	175	300 ft.	76 lbs.				
 ✓ 	~	12	3/4	19.0	1.060	26.9	300	150	300 ft.	79 lbs.				

† Note: Working Pressure decreases as temperature increases. Pressure ratings can only be obtained with proper coupling procedures.

* Note: Series A1144 5/16" and 5/8" ID sizes are non stock items.

NOTE: For details of the following compliances mentioned above, refer to footnotes listed on page 63.

RoHS⁽¹⁶⁾

Please refer to the back page for the location of your nearest warehouse for availability of products/sizes shown.

TUNDRA 🔍 AIR 🛛



TUNDRA-AIR® Series K1231, K1232 K1234, K1236 Air & Water Hose

ULTRA FLEXIBLE FOR INDOOR & OUTDOOR APPLICATIONS!

EMPERATUR RANGE

These hoses, made from specially formulated compounds of high grade PVC resin, are engineered to be tough and flexible at very low temperatures. The superior physical properties and design of the hose makes it outperform other general purpose PVC and rubber hoses in cold weather air tool applications.

Construction:

- Tube High grade low temperature PVC compound.
- Reinforcement High tensile strength polyester yarn.
- Cover High grade low temperature PVC compound, available in four colors: K1231 - Yellow, K1232 - Orange, K1234 - Red, K1236 - Blue.

Features:

- Excellent low temperature flexibility.
- Extremely easy to handle, even in cold weather where other PVC hoses become stiff.
- Excellent abrasion resistance.
- Resilient material avoids permanent deformation caused by stresses.

- One-piece lengths.
- Medium oil resistance, complies with APRM's Class B designation
- Non-marking pin-pricked cover.
- Light weight.
- Silicone-free materials.
- RoHS⁽¹⁶⁾ compliant.
- Individually shrink-wrapped assemblies are available, see page 39.

Applications:

- Outdoor air and water hose for use in cold weather, where flexibility is required.
- Ideal for in-plant applications that require very easy handling in tight workspaces.
- In-plant freezer applications requiring air or water service.
- A versatile, lightweight multi-function hose for air, water, or mild chemical use.

Service Temperature Range: -65°F (-54°C) to +150°F (+65°C)

NO	minal	Spe	CITICa	tion	\$									
	Stand Stock C			Size	Nomi	inal ID Nomin				Max. Working Pressure† (PSI)		Approx. Wt. per Pkg.		
	K1232 Orange		K1236 Blue	Code	(In)	(mm)	(In)	(mm)	@ 70°F (20°C)	@ 122°F (50°C)	Length Coils/Reels	100 ft.	300 ft.	500 ft.
~		~	~	04	1/4	6.5	.500	12.7	300	160	100/500 ft.	8 lbs.		38 lbs.
~		~	~	06	3/8	9.5	.625	15.9	300	160	100/500 ft.	10 lbs.		52 lbs.
~		~	~	08	1/2	12.7	.781	19.8	300	160	100/500 ft.	15 lbs.		77 lbs.
*	~	*	*	12	3/4	19.1	1.080	27.4	200	120	100/300 ft.	25 lbs.	74 lbs.	
*	~	*	*	16	1	25.4	1.360	34.5	200	120	100/300 ft.	35 lbs.	104 lbs.	

† Note: Working Pressure decreases as temperature increases. Pressure ratings can only be obtained with proper coupling procedures.

★Note: Series K1231, K1234 and K1236 in 3/4" and 1" ID sizes are non stock items.

NOTE: For details of the following compliances mentioned above, refer to footnotes listed on page 63.

RoHS⁽¹⁶⁾

Please refer to the back page for the location of your nearest warehouse for availability of products/sizes shown.

POLYAIR® Series K1131, K1134, K1136, K1137, K1138 **Multi-Purpose Air** & Water Hose

Our high quality flexible PVC compounds are uniquely blended to make this hose look and feel like comparable rubber hose and stay flexible at low temperatures. Its light weight makes it an ideal hose for air tool applications.

Construction:

- Tube Black PVC compound.
- Reinforcement Spiral polyester yarn with additional longitudinal yarns . . . reduces elongation under pressure.
- Cover PVC compound in five colors: K1131 Yellow, K1134 - Red, K1136 - Blue, K1137 - Green, K1138 -Grey.

Features:

- U. V. and weather resistant.
- Excellent cold weather flexibility.
- · Easily re-coiled after use.
- Medium/high oil resistance, complies with ARPM's Class B Designation.



- Non-marking pin-pricked cover.
- Lightweight.
- One-piece lengths.
- Chemical resistance of PVC.
- Silicone-free materials.
- RoHS⁽¹⁶⁾ compliant.
- Individually shrink-wrapped assemblies are available. see page 40.

Applications:

- Ideal for in-plant applications requiring color coding of hose supply lines.
- Transfer of air, water and mild water-soluble chemicals.
- Outdoor applications requiring a low temperature hose.
- General air supply line for pneumatic tools and paint spray systems.
- Low pressure spray hose for water-soluble chemicals.

Nominal Specifications Approx. **Standard Stock Colors** Max. Working Standard **Nominal ID** Nominal OD Weight Pressure[†] (PSI) Lengths Size per Pkg. K1131 Yellow Code K1134 Red K1136 Blue @122°F K1137 Green @70°F (In) (mm)(In) (mm)Reel Coil Reel Coil (50°C) K1138 Grey (20°C) 04 1/4 6.5 .500 12.7 300 180 500 ft. 100 ft. 44 lbs. 8 lbs. ~ ~ .625 300 500 ft. 100 ft. 67 lbs. 13 lbs. 05 5/16 8.0 15.9 180 1 06 3/8 9.5 .625 15.9 300 180 500 ft. 100 ft. 58 lbs. 11 lbs. ~ 500 ft. 100 ft. 93 lbs. 18 lbs. 80 1/2 12.7 .813 20.7 300 180 ~ 10 .906 23.0 250 125 300 ft. 100 ft. 64 lbs. 19 lbs. V 5/8 15.9 12 3/4 19.0 1.125 28.6 250 100 300 ft. 100 ft. 96 lbs. 30 lbs. ~ 100 ft. 16 25.4 1.406 35.7 250 100 300 ft. 130 lbs. 41 lbs. 1


Service Temperature Range: -40°F (-40°C) to +150°F (+65°C)

+ Note: Working Pressure decreases as temperature increases. Pressure ratings can only be obtained with proper coupling procedures.

NOTE: For details of the following compliances mentioned above, refer to footnotes listed on page 63.

RoHS(16)

Please refer to the back page for the location of your nearest warehouse for availability of products/sizes shown.



Series K1154, K1156 General Purpose PVC Air & Water Hose

A general purpose PVC air and water hose for in plant and outdoor applications in temperate climate conditions.

Construction:

- Tube Black PVC compound.
- Reinforcement High tensile strength yarn.
- Cover PVC compound, available in two colors: K1154 – Red and K1156 – Blue.

Features:

- Economical, flexible and lightweight.
- Excellent abrasion resistance.
- U. V. and weather resistant.
- Non-marking pin-pricked cover.

- Silicone-free materials.
- Complies with RMA's Class B designation for medium/ high oil resistance.
- One piece lengths.

Applications:

- Transfer of air, water and mild water soluble chemicals.
- Ideal for in-plant applications that require an economical general purpose hose.
- Excellent air supply line for pneumatic tools and paint spray systems.

Nomina	Nominal Specifications														
	Series No. 154 K1156 Co		Nominal ID N		Nomin	Nominal OD		Max. Working Pressure† (PSI)		idard igth	Approx. Wt. per Pkg.				
K1154 Red	K1156 Blue	Code	(In)	(mm)	(In)	(mm)	@70°F (20°C)	@122°F (50°C)	Reel	Coil	Reel	Coil			
~	~	04	1/4	6.4	.500	12.7	300	150	500 ft.	100 ft.	44 lbs.	8 lbs.			
~	*	05	5/16	7.9	.625	15.9	300	150	500 ft.	100 ft.	68 lbs.	13 lbs.			
~	~	06	3/8	9.5	.625	15.9	300	150	500 ft.	100 ft.	56 lbs.	11 lbs.			
~	~	08	1/2	12.7	.750	19.1	300	150	500 ft.	100 ft.	70 lbs.	14 lbs.			
~	~	10	5/8	15.9	.895	22.6	200	100	300 ft.	100 ft.	60 lbs.	18 lbs.			
~	~	12	3/4	19.1	1.030	26.2	200	75	300 ft.	100 ft.	72 lbs.	22 lbs.			
~	~	16	1	25.4	1.313	33.3	150	75	300 ft.	100 ft.	105 lbs.	31 lbs.			

Service Temperature Range: +14°F (-10°C) to +150°F (+65°C)

† Note: Working Pressure decreases as temperature increases. Pressure ratings can only be obtained with proper coupling procedures.

★ Note: Series K1156 5/16" ID size is a non stock item.

Please refer to the back page for the location of your nearest warehouse for availability of products/sizes shown.

Series K1171, K1173 K1174, K1176

General Service PVC Air & Water Hose



A general service PVC air and water hose for indoor or outdoor applications requiring a lightweight hose that can operate at lower temperatures.

Construction:

- Tube Black PVC compound.
- Reinforcement High tensile strength yarn.
- Cover PVC compound, available in four colors: K1171 - Yellow, K1173 - Black, K1174 - Red, K1176 - Blue.

Features:

- Economical, lightweight, low temperature alternative to rubber hose.
- Excellent abrasion resistance.
- 300 PSI working pressure on all sizes.
- U. V. and weather resistant.
- Non-marking pin-pricked cover.

- Complies with RMA's Class B designation for medium/ high oil resistance.
- One piece lengths.
- Formulated for low temperature flexibility.
- Individually shrink-wrapped assemblies are available, see page 41.

Applications:

- Transfer of air, water and mild water soluble chemicals.
- Ideal for in-plant and outdoor applications that require an economical general purpose hose.
- Excellent air supply line for pneumatic tools and paint spray systems.

Nor	Nominal Specifications														
	andard S			Size	Nomi	nal ID	al ID Nominal OD			Vorking re† (PSI)	Standard Length	Approx. Wt. per			
K1171 Yellow	K1173 Black	K1174 Red	K1176 Blue	Code	(In)	(mm)	(In)	(mm)	@ 70°F (20°C)	@ 122°F (50°C)	Coils	Pkg.			
222	~ ~ ~	~ ~ ~	~~~~~~~~~~~~~~~~~~~~~~~~~~~~~~~~~~~~~~~	04 06 08	1/4 3/8 1/2	6.5 9.5 12.7	.475 .600 .750	12.1 15.2 19.1	300 300 300	150 150 150	500 ft. 500 ft. 300 ft.	36 lbs. 48 lbs. 42 lbs.			
		~		10	5/8	15.9	.860	21.8	250	125	300 ft.	46 lbs.			

Service Temperature Range: -15°F (-26°C) to +150°F (+65°C)

† Note: Working Pressure decreases as temperature increases. Pressure ratings can only be obtained with proper coupling procedures.



Series K1181, K1184, K1186 Utility Grade PVC Air Hose

A lightweight utility air and water hose economically designed for indoor and outdoor applications operating in temperate climate conditions.

Construction:

- Tube Black PVC compound.
- Reinforcement High tensile strength yarn.
- Cover PVC compound, available in three colors: K1181 – Yellow, K1184 – Red, K1186 – Blue.

Features:

- Economical, lightweight construction.
- U. V. and weather resistant.
- One-piece coils.
- Individually shrink-wrapped assemblies are available, see page 41.

Applications:


- Transfer of air, water and mild water soluble chemicals.
- Indoor/outdoor air tool service.

Service Temperature Range: +14°F (-10°C) to +150°F (+65°C)

Nominal Specifications													
	ard Stock		Size	Nomi	nal ID	Nomir	al OD	Max. Working	Standard	Approx.			
K1181 Yellow	K1184 Red	K1186 Blue	Code	(in)	(mm)	(in)	(mm)	Pressure† (PSI) @ 70° F (20° C)	Length Coils	Wt. per Coil (lbs)			
~	~	~	04	1/4	6.5	.475	12.1	300	500 ft.	35.0			
~	~	~	06	3/8	9.5	.600	15.2	300	500 ft.	47.5			

† Note: Working Pressure decreases as temperature increases. Pressure ratings can only be obtained with proper coupling procedures.

Series K2163 Contractor PVC Water Hose



A heavy duty PVC water hose suitable for general industrial water and construction applications.

Construction:

- Tube: Black PVC compound.
- Reinforcement: High tensile strength yarn.
- Cover: Black PVC weather resistant compound.

Features:

- Cost effective.
- Lightweight.
- Higher working and burst pressures.
- Weather resistant PVC cover.

- Silicone-free.
- One-piece lengths.
- Individually shrink-wrapped assemblies are available, see page 42.


Applications:

- Construction water transfer.
- Heavy duty industrial and commercial watering.
- Irrigation supply lines.
- Municipal maintenance watering.

Service Temperature Range: +2	5°F (-4°C) to +150°F (+65°C)

Nominal Specifications												
Series	Size	Nomi	nal ID	Nomir	nal OD		Vorking °e† (PSI)	Standard Length Coils	Approx. Wt. per Pkg.			
No.	Code	(In)	(mm)	(In)	(mm)	@ 70°F (20°C)	@ 122°F (50°C)		per e agr			
K2163	12	3/4	19.1	1.030	26.2	150	75	300 ft.	65 lbs.			

† Note: Working Pressure decreases as temperature increases. Pressure ratings can only be obtained with proper coupling procedures.



Series A1307 Standard Duty Reinforced PVC Water Hose

An all-purpose PVC hose for light duty industrial watering applications.

Construction:

- Tube Smooth black PVC compound.
- Reinforcement High tensile strength yarn.
- Cover Smooth opaque green PVC compound.

Features:

- Economical.
- Lightweight and easy to handle.
- Good resistance to weather aging, ozone and ultraviolet light.
- Silicone-free.
- One-piece lengths.

Applications:

- Light duty industrial watering.
- Lawn and garden watering.
- Nursery water supply lines.
- Light duty commercial washdown.

Nominal Specifications												
Series	Size	Nomi				/orking e† (PSI)	Standard Length Coils	Approx. Wt. per Pkg.				
No.	Code	(In)	(mm)	(In)	(mm)	@ 70°F (20°C)	@ 122°F (50°C)					
A1307 A1307 A1307	08 10 12	1/2 5/8 3/4	12.7 15.9 19.1	.692 .817 .972	17.6 20.8 24.7	125 125 100	50 50 40	300 ft. 300 ft. 300 ft.	34 lbs. 40 lbs. 53 lbs.			

Service Temperature Range: +25°F (-4°C) to +150°F (+65°C)

† Note: Working Pressure decreases as temperature increases. Pressure ratings can only be obtained with proper coupling procedures.

Series A1317 Heavy Duty Reinforced PVC Water Hose



An all-purpose heavy duty PVC hose that's ideal for golf courses, parks and construction projects.

Construction:

- Tube Smooth black PVC compound.
- Reinforcement High tensile strength yarn.
- Cover Smooth transparent green PVC compound.

Features:

- Higher working and burst pressures.
- Abrasion-resistant cover.
- Good resistance to weather aging.
- Silicone-free.

- One-piece lengths.
- Individually shrink-wrapped assemblies are available, see page 42.

Applications:

- Golf course water lines.
- Heavy duty commercial and construction use.
- Municipal maintenance and park departments.
- Irrigation supply lines.
- Heavy duty washdown.

Service Temperature Range: +25°F (-4°C) to	o +150°F (+65°C)
--	------------------

Nomi	inal Sp	ecific	cation	S					
Series	Size	Nomi	nal ID	Nomiı	nal OD		Vorking re† (PSI)	Standard Length Coils	Approx. Wt. per Pkg.
No.	Code	(In)	(mm)	(In)	(mm)	@ 70°F (20°C)	@ 122°F (50°C)		por ring.
A1317	12	3/4	19.1	1.025	26.0	125	50	300 ft.	65 lbs.
A1317	16	1	25.4	1.297	32.9	125	50	200 ft./300 ft.	60 lbs./90 lbs.

† Note: Working Pressure decreases as temperature increases. Pressure ratings can only be obtained with proper coupling procedures.



Series HSC2840, HSC2841, HSC2844, HSC2846

Ether-Based Polyurethane Self-Store Coiled Tubing Assemblies for Air Tool Service

- Standard assemblies have 4" pigtail and 20" whip end.
 - Permanent crimped male swivel brass fittings provide greater strength and pull-out resistance . . . rubber bend restrictors over fittings prevents scratches and scuffs. Note: Not recommended for transfer of brake fluids.

Note: Hose assemblies are furnished with the following fittings: 1/4" ID - 1/4" x 1/4" M NPT, 3/8" ID - 3/8" x 1/4"M NPT. Service Temperature Range: -40°C (-40°C) to +175°F (+80°C)

Nominal Specifications

Series No. HSC2840 Blue Tint HSC2841 Yellow	Size Code X	Nomi IC		Nom Ol		Maximum Pressur		Working Length	Coil OD	Standard	Approx. Wt.
HSC2844 Red HSC2846 Blue	Length	(In)	(mm)	(In)	(mm)	@70°F (20°C)	@122°F (50°C)	(ft.)	(In)	Package	per Pkg.
 Image: A start of the start of	04 x 10	1/4	6.5	.375	9.5	125	75	8	2	10	5 lbs.
\checkmark	04 x 15	1/4	6.5	.375	9.5	125	75	12	2	10	6.5 lbs.
\checkmark	04 x 20	1/4	6.5	.375	9.5	125	75	16	2	10	8.5 lbs.
\checkmark	04 x 25	1/4	6.5	.375	9.5	125	75	20	2	10	10 lbs.
\checkmark	04 x 30	1/4	6.5	.375	9.5	125	75	24	2	10	12 lbs.
\checkmark	04 x 50	1/4	6.5	.375	9.5	125	75	40	2	1	2 lbs.
\checkmark	06 x 10	3/8	9.5	.570	14.5	125	75	8	3	5	5 lbs.
\checkmark	06 x 15	3/8	9.5	.570	14.5	125	75	12	3	5	7 lbs.
\checkmark	06 x 20	3/8	9.5	.570	14.5	125	75	16	3	5	9 lbs.
\checkmark	06 x 25	3/8	9.5	.570	14.5	125	75	20	3	5	11 lbs.
\checkmark	06 x 30	3/8	9.5	.570	14.5	125	75	24	3	5	12 lbs.
 ✓ 	06 x 50	3/8	9.5	.570	14.5	125	75	40	3	1	4 lbs.



••••

ooifia

Series HSC2960 Polyurethane Self-Store Reinforced Hose Assembly

Note: Each length of assembled tubing or hose includes a 4" pigtail and a 20" whip end, assembled to 1/4" or optional 3/8" (priced upon request) male NPT permanent crimped swivel brass fittings with rubber bend restrictors. Working length is 80% of nominal length shown. 5/16" & 1/2" ID size tubing is priced upon request. Check for availability.

Service Temperature Range: -40°F (-40°C) to +185°F (+85°C)

Nominal Sp	ecifica	uons	5								
Series No. HSC2960	Size Code	Nom II			ninal ID		i Working [†] re (PSI)	Working Length	Coil OD	Standard	Approx. Wt.
Aqua Tint	x Length	(In)	(mm)	(In)	(mm)	@70°F (20°C)	@122°F (50°C)	(ft.)	(In)	Package	per Pkg.
v	04 x 15	1/4	6.5	.395	9.5	225	125	12	2	10	6.5 lbs.
V	04 x 25	1/4	6.5	.395	9.5	225	125	20	2	10	10 lbs.
V	04 x 50	1/4	6.5	.395	9.5	225	125	40	2	1	2 lbs.
v	06 x 15	3/8	9.5	.570	14.5	225	125	12	3	5	7 lbs.
V	06 x 25	3/8	9.5	.570	14.5	225	125	20	3	5	11 lbs.
 ✓ 	06 x 50	3/8	9.5	.570	14.5	225	125	40	3	1	4 lbs.

† Note: Working Pressure decreases as temperature increases. Pressure ratings can only be obtained with proper coupling procedures. Note: Refer to page 13 for Technical Information. Please refer to the back page for the location of your nearest warehouse for availability of products/sizes shown.

PNEU-THANE[™] Series HS5090, HS5094, HS5096



Lightweight Reinforced Polyurethane Pneumatic Air Tool Hose Assemblies (with Rubber Bend Restrictors)

Service Temperature Range: -40°F (-40°C) to +185°F (+85°C)

Nominal Specifications

Standar	d Stock Colors	Size			nal OD		m Working re† (PSI)	Assembled		pprox. V per Pkg		
HS5090 Aqua	HS5094 Red HS5096 Blue	Code	(In)	(mm)	(In)	(mm)	@70°F (20°C)	@122°F (50°C)	Lengths	25 ft.	50 ft.	100 ft.
 ✓ 	V	04	1/4	6.5	.395	10.0	250	200	25/50/100 ft.	1 lbs.	2 lbs.	4 lbs.
(r	 ✓ 	06	3/8	9.5	.560	14.2	250	200	25/50/100 ft.	1.5 lbs.	3 lbs.	6 lbs,

Note: Hose assemblies are furnished with the following fittings: 1/4" ID - 1/4" X 1/4"M NPT, 3/8" ID - 3/8" X 1/4"M NPT.

Note: Refer to page 28 for Technical Information.

TUNDRA-AIR® Series HS1231, HS1234, HS1236

High Grade Low Temperature Air Hose Assemblies

(with Rubber Bend Restrictors)

1/4" and 3/8" sizes only.



Service Temperature Range: -65°F (-54°C) to +150°F (+65°C)

	Jiiiiai	Sheen	llGau	UIIS									
	Standard Stock Colo		Size	Nomi	nal ID	Nomi	nal OD	Maximum Pressur		Assembled	Approx. Wt. per Pkg.		
HS1231 Yellow	HS1234 Red	HS1236 Blue	Code	(In)	(mm)	(In)	(mm)	@70°F (20°C)	@122°F (50°C)	Lengths	25 ft.	50 ft.	100 ft.
~	~	~	04	1/4	6.5	.500	12.7	300	160	25/50/100 ft.	2.0 lbs.	4.0 lbs.	7.8 lbs.
~	 ✓ 	 ✓ 	06	3/8	9.5	.625	15.9	300	160	25/50/100 ft.	2.8 lbs.	5.5 lbs.	10.7 lbs.
~	~	~	08	1/2	12.7	.781	19.8	300	160	25/50/100 ft.	4.1 lbs.	8.1 lbs.	16.0 lbs.

Nominal Specifications

† Note: Working Pressure decreases as temperature increases. Pressure ratings can only be obtained with proper coupling procedures. **Note:** Hose assemblies are furnished with the following fittings: 1/4" ID – 1/4" X 1/4"M NPT, 3/8" ID – 3/8" X 1/4"M NPT, 1/2" ID – 1/2" X 3/8"M NPT.

Note: Refer to page 30 for Technical Information.

Please refer to the back page for the location of your nearest warehouse for availability of products/sizes shown.



POLYAIR® Series HS1131, HS1134, HS1136, HS1138

Multi-Purpose Air Hose Assemblies

- Colors HS1131 Yellow, HS1134 Red, HS1136 Blue and HS1138 - Grey.
- Packaging Assemblies are shrink wrapped and labeled.

Service Temperature Range: -40°F (-40°C) to +150°F (+65°C)

Nominal S	pecifi	cations							
Part Number	ID	OD	Std. Length Coils	Approx. Wt. pere Pkg. (lbs.)	Part Number	ID	OD	Std. Length Coils	Approx. Wt. per Pkg. (lbs,)
HS1131-04X25	1/4"	.500"	25ft.	2.2	HS1134F-16X25	1"	1.406"	25ft.	10.3
HS1131-04X50	1/4"	.500"	50ft.	4.4	HS1134F-16X50	1"	1.406"	50ft.	20.5
HS1131-04X100	1/4"	.500"	100ft.	8.8	HS1134F-16X100	1"	1.406"	100ft.	41.0
HS1131-06X25	3/8"	.625"	25ft.	2.9	HS1136-04X25	1/4"	.500"	25ft.	2.2
HS1131-06X50	3/8"	.625"	50ft.	5.8	HS1136-04X50	1/4"	.500"	50ft.	4.4
HS1131-06X100	3/8"	.625"	100ft.	11.6	HS1136-04X100	1/4"	.500"	100ft.	8.8
HS1131D-08X25	1/2"	.813"	25ft.	4.5	HS1136-06X25	3/8"	.625"	25ft.	2.9
HS1131D-08X50	1/2"	.813"	50ft.	9.0	HS1136-06X50	3/8"	.625"	50ft.	5.8
HS1131D-08X100	1/2"	.813"	100ft.	18.0	HS1136-06X100	3/8"	.625"	100ft.	11.6
HS1131E-12X25	3/4"	1.125"	25ft.	7.5	HS1136D-08X25	1/2"	.813"	25ft.	4.5
HS1131E-12X50	3/4"	1.125"	50ft.	15.0	HS1136D-08X50	1/2"	.813"	50ft.	9.0
HS1131E-12X100	3/4"	1.125"	100ft.	30.0	HS1136D-08X100	1/2"	.813"	100ft.	18.0
HS1131F-16X25	1"	1.406"	25ft.	10.3	HS1136E-12X25	3/4"	1.125"	25ft.	7.5
HS1131F-16X50	1"	1.406"	50ft.	20.5	HS1136E-12X50	3/4"	1.125"	50ft.	15.0
HS1131F-16X100	1"	1.406"	100ft.	41.0	HS1136E-12X100	3/4"	1.125"	100ft.	30.0
HS1134-04X25	1/4"	.500"	25ft.	2.2	HS1136F-16X25	1"	1.406"	25ft.	10.3
HS1134-04X50	1/4"	.500"	50ft.	4.4	HS1136F-16X50	1"	1.406"	50ft.	20.5
HS1134-04X100	1/4"	.500"	100ft.	8.8	HS1136F-16X100	1"	1.406"	100ft.	41.0
HS1134-05X25	5/16"	.625"	25ft.	3.3	HS1138-04X25	1/4"	.500"	25ft.	2.2
HS1134-05X50	5/16"	.625"	50ft.	6.5	HS1138-04X50	1/4"	.500"	50ft.	4.4
HS1134-05X100	5/16"	.625"	100ft.	13.0	HS1138-04X100	1/4"	.500"	100ft.	8.8
HS1134-06X25	3/8"	.625"	25ft.	2.9	HS1138-06X25	3/8"	.625"	25ft.	2.9
HS1134-06X50	3/8"	.625"	50ft.	5.8	HS1138-06X50	3/8"	.625"	50ft.	5.8
HS1134-06X100	3/8"	.625"	100ft.	11.6	HS1138-06X100	3/8"	.625"	100ft.	11.6
HS1134D-08X25	1/2"	.813"	25ft.	4.5	HS1138D-08X25	1/2"	.813"	25ft.	4.5
HS1134D-08X50	1/2"	.813"	50ft.	9.0	HS1138D-08X50	1/2"	.813"	50ft.	9.0
HS1134D-08X100	1/2"	.813"	100ft.	18.0	HS1138D-08X100	1/2"	.813"	100ft.	18.0
HS1134E-10X25	5/8"	.906"	25ft.	4.8	HS1138E-12X25	3/4"	1.125"	25ft.	7.5
HS1134E-10X50	5/8"	.906"	50ft.	9.5	HS1138E-12X50	3/4"	1.125"	50ft.	15.0
HS1134E-10X100	5/8"	.906"	100ft.	19.0	HS1138E-12X100	3/4"	1.125"	100ft.	30.0
HS1134E-12X25 HS1134E-12X50 HS1134E-12X100	3/4" 3/4" 3/4"	1.125" 1.125" 1.125"	25ft. 50ft. 100ft.	7.5 15.0 30.0					

Note: Hose assemblies are furnished with the following fittings: 1/4" ID – 1/4" X 1/4"M NPT, 5/16" ID – 5/16" X 1/4"M NPT, 3/8" ID – 3/8" X 1/4"M NPT, 1/2" ID – 1/2" X 1/2"M NPT, 5/8" ID – 5/8" X 3/4"M NPT, 3/4" ID – 3/4" X 3/4"M NPT, 1" ID – 1" X 1"M NPT, .

Note: Refer to page 31 for Technical Information.

Series HS1171, HS1174, HS1176 General Service PVC Pneumatic Air Tool Hose Assemblies



Service Temperature Range: -15°F (-26°C) to +150°F (+65°C)

Non	ninal S	Specifi	icati	ons									
Stand	ard Stock	Colors	Size	Nom	inal ID	Nomi	nal OD		m Working re† (PSI)	Assembled		pprox. W per Pkg.	
HS1171 Yellow		HS1176 Blue	Code	(In)	(mm)	(In)	(mm)	@70°F (20°C)	@122°F (50°C)	Lengths	25 ft.	50 ft.	100 ft.
222	>>>	२२२	04 06 08	1/4 3/8 1/2	6.5 9.5 12.7	.475 .600 .750	12.1 15.2 19.1	300 300 300	150 150 150	25/50/100 ft. 25/50/100 ft. 25/50/100 ft.	2.6 lbs.		7.4 lbs. 10.2 lbs. 14.0 lbs

Note: Hose assemblies are furnished with the following fittings: 1/4" ID - 1/4" X 1/4"M NPT, 3/8" ID - 3/8" X 1/4"M NPT, 1/2" ID - 1/2" X 3/8"M NPT. **† Note:** Working Pressure decreases as temperature increases. Pressure ratings can only be obtained with proper coupling procedures.

Note: Refer to page 33 for Technical Information.

Series HS1181, HS1184, HS1186 Utility-Grade PVC Air Tool Hose Assemblies



Service Temperature Range: +14°F (-10°C) to +150°F (+65°C)

Non	ninal S	Specif	icati	ons								
Stand	ard Stock	Colors	Size	Nomi	inal ID	Nomi	nal OD	Maximum Working Pressure† (PSI)	Assembled		pprox. W per Pkg	
HS1181 Yellow		HS1186 Blue		(In)	(mm)	(in)	(mm)	@70°F (20°C)	Lengths	25 ft.	50 ft.	100 ft.
~~~~~~~~~~~~~~~~~~~~~~~~~~~~~~~~~~~~~~~	~~~~~~~~~~~~~~~~~~~~~~~~~~~~~~~~~~~~~~~	>>	04 06	1/4 3/8	6.5 9.5	.475 .600	12.1 15.2	300 300	25/50/100 ft. 25/50/100 ft.		3.7 lbs. 5.1 lbs.	

Note: Hose assemblies are furnished with the following fittings: 1/4" ID - 1/4" X 1/4"M NPT, 3/8" ID - 3/8" X 1/4"M NPT.

**† Note:** Working Pressure decreases as temperature increases. Pressure ratings can only be obtained with proper coupling procedures. **Note:** Refer to page 34 for Technical Information.

Please refer to the back page for the location of your nearest warehouse for availability of products/sizes shown.





# Series HS1317 Heavy Duty Reinforced Green PVC Water Hose Assemblies

Service Temperature Range: +25°F (-4°C) to +150°F (+65°C)

Nomi	nal Sp	ecific	ation	5										
Series														
No.	Code	(In)	(mm)	(In)	(mm)	@ 70°F (20°C)	@ 122°F (50°C)		per engi					
HS1317 HS1317	12 16	3/4 1	19.1 25.4	1.025 1.297	26.0 32.9	125 125	50 50	50/100 ft. 50/100 ft.	11 lbs./22 lbs. 15 lbs./30 lbs.					

**† Note:** Working Pressure decreases as temperature increases. Pressure ratings can only be obtained with proper coupling procedures. **Note:** 3/4" Hose assemblies are furnished with heavy-duty Brass GHT, 3/4" M x F fittings. 1" hose assemblies are furnished with 1" NPS pipe thread fittings.

Note: Refer to page 37 for Technical Information.



# Series HS2163HDW

Black Contractors PVC Water Hose Assemblies

Service Temperature Range: +25°F (-4°C) to +150°F (+65°C)

Nomi	nal Sp	pecifi	cation	S									
Series	Size	Nomi	nal ID	Nomiı	nal OD		/orking re† (PSI)	Assembled Lengths	Approx. Wt. per Pkg.				
No.	Code	(In)	(mm)	(In)									
HS2163HDW	12	3/4	19.1	1.030 26.2 150 75 50 ft. 12 lbs.									

**† Note:** Working Pressure decreases as temperature increases. Pressure ratings can only be obtained with proper coupling procedures.

Note: Hose assemblies are furnished with heavy-duty Brass GHT, 3/4" M x F fittings.

Note: Refer to page 35 for Technical Information.

Please refer to the back page for the location of your nearest warehouse for availability of products/sizes shown.

# **Kuri Tec IPOP Display**

# Hose assembly display problem? We've got a solution for YOU!

This new Industrial Point-of-Purchase Display Rack from Kuri Tec[®] provides an efficient way to organize and promote Kuri Tec[®] air hose assembly products to your customers. Its compact size (54" high x  $16^{1}/_{2}$ " wide x  $22^{1}/_{2}$ " deep) will fit into the smallest counter sales or showroom area.

Even better, it's <u>free</u>, with a qualifying order of **Kuri Tec**[@] air hose assemblies. You can choose from any of these popular air hose assemblies:

- Series HS5090, 5094, 5096 Series Pneu-Thane™ Polyurethane air hose assemblies.
- Series HSC2840, 2841, 2844, 2846, & HSC2950 Polyurethane self-store assemblies (display hooks provided with initial order).
- Series HS1231, 1234 and 1236 Tundra-Air[®] Low Temperature PVC air hose.
- Series HS1131, 1134, 1136, 1138 Polyair[®] PVC air hoses.
- Series HS1171, 1173, 1174, 1176 General Service PVC air hoses.
- Series HS1181, 1184, 1186 Utility-Grade PVC air hoses.

Please note: This display rack is intended for the display and sales of authorized **Kuri Tec**[®] products only!

To get your free display rack, contact your Kuriyama sales representative or stocking warehouse.






Kuri Tec[®] Industrial Point-of-Purchase Rack

Kuri Tec[®] Industrial Point-of-Purchase Rack with self-store assemblies on display hooks.

Please refer to the back page for the location of your nearest warehouse for availability of products/sizes shown.



# Series A4143 Medium Pressure Paint Fluid Transfer Hose

Lightweight polyethylene-lined rubber blend hose that is the ideal choice for handling paint and paint-related products in a variety of applications.

#### **Construction:**

- Tube Co-extruded blue LLDPE/rubber blend.
- Reinforcement High tensile strength yarn.
- Cover Black rubber blend compound; Branded "Paint Fluid".

#### **Features:**

- Excellent resistance to paint fluids, lacquers and solvents . . . see chemical resistance chart, referring to both core and cover materials, on Page 66.
- Excellent flexibility.
- Lightweight.
- Silicone-free.

- One-piece lengths.
- Compatible with popular spray fittings, such as Binks and DeVilbiss.
- Excellent cold weather properties.
- RoHS⁽¹⁶⁾ compliant.

#### **Applications:**

- Lower pressure transfer of enamels, lacquers and other finishes.
- Robotic paint spraying equipment.
- Manual paint spraying.
- Spraying of automobile "rustproofing" fluids.
- Low temperature transfer of chemicals.

Nominal	Nominal Specifications														
Series															
No.	Code	(In)	(mm)	(In)	(mm)	@70°F (20°C)	@122°F (50°C)	Reel	Coil	Reel	Coil				
A4143	04	1/4	6.5	.500	12.7	175	85	500 ft.	100 ft.	36 lbs.	7 lbs.				
A4143	06	3/8	9.5	.690	17.3	175	85	500 ft.	100 ft.	60 lbs.	12 lbs.				
A4143	08	1/2	12.7	.875	22.2	175	85	500 ft.	100 ft.	93 lbs.	18 lbs.				
A4143	12	3/4	19.0	1.188	30.2	150	75	—	300/100 ft.	—	85/28 lbs.				
A4143	16	1	25.4	1.500	38.1	125	60	—	200/100 ft.	—	86/43 lbs.				

Service Temperature Range: -40°F (-40°C) to +125°F (+52°C)

**† Note:** Working Pressure decreases as temperature increases. Pressure ratings can only be obtained with proper coupling procedures. Compatible with popular spray fittings, such as Binks and DeVilbiss.

#### CAUTION: NOT FOR USE WITH HOT PAINT. DO NOT EXCEED TEMPERATURE OF 125°F (+52°C). WARNING: IMMERSION OF THE HOSE IN SOLVENTS FOR AN EXTENDED PERIOD OF TIME IS NOT RECOMMENDED DUE TO POTENTIAL SWELLING OF THE HOSE JACKET.

NOTE: For details of the following compliances mentioned above, refer to footnotes listed on page 63.

# RoHS⁽¹⁶⁾

# Series A4143S (with Static Wire) **Medium Pressure Paint Fluid Transfer Hose**

Lightweight polyethylene-lined rubber blend hose that is the ideal choice for handling paint and paint-related products in a variety of applications.

#### Construction:

- Tube Co-extruded blue LLDPE/rubber blend.
- Static wire Embedded copper wire for static conductivity (see note below).‡
- Reinforcement High tensile strength yarn.
- Cover Black rubber blend compound; Branded "Paint Fluid".

Nominal Specifications

#### Features:

- Excellent resistance to paint fluids, lacquers and solvents... see chemical resistance chart, referring to both core and cover materials, on Page 66.
- Excellent flexibility.

- Silicone-free.
- One-piece lengths.
- Compatible with popular spray fittings, such as Binks and DeVilbiss.
- Excellent cold weather properties.
- Static conductivity.
- RoHS⁽¹⁶⁾ compliant.

#### Applications:

- Lower pressure transfer of enamels, lacquers and other finishes.
- Robotic paint spraying equipment.
- Manual paint spraying.
- Spraying of automobile "rustproofing" fluids.
- Low temperature transfer of chemicals.

Lightweight.

Service Temperature Range: -40	0°F (-40°C) to +125°F (+52°C)
--------------------------------	-------------------------------

Nominai	Sheci	licalio	115								
Series	Size	Nomi	nal ID	Nomi	Nominal OD		Max. Working Pressure† (PSI)		idard igth	Approx. Wt. per Pkg.	
No.	Code	(In)	(mm)	(In)	(mm)	@70°F (20°C)	@122°F (50°C)	Reel	Coil	Reel	Coil
A4143S	04	1/4	6.5	.500	12.7	175	85	500 ft.	100 ft.	36 lbs.	7 lbs.
A4143S	06	3/8	9.5	.690	17.3	175	85	500 ft.	100 ft.	60 lbs.	12 lbs.
A4143S	08	1/2	12.7	.875	22.2	175	85	500 ft.	100 ft.	93 lbs.	18 lbs.
A4143S	12	3/4	19.0	1.188	30.2	150	75	—	300/100 ft.	—	85/28 lbs.
A4143S	16	1	25.4	1.500	38.1	125	60	—	200/100 ft.	—	86/43 lbs.


**+** Note: Working Pressure decreases as temperature increases. Pressure ratings can only be obtained with proper coupling procedures. Compatible with popular spray fittings, such as Binks and DeVilbiss.

**‡** Caution: This product is designed to dissipate static electricity when the metal wire is properly grounded through the fitting or by other means.

#### CAUTION: NOT FOR USE WITH HOT PAINT. DO NOT EXCEED TEMPERATURE OF 125°F (+52°C). WARNING: IMMERSION OF THE HOSE IN SOLVENTS FOR AN EXTENDED PERIOD OF TIME IS NOT RECOMMENDED DUE TO POTENTIAL SWELLING OF THE HOSE JACKET.

NOTE: For details of the following compliances mentioned above, refer to footnotes listed on page 63.

**RnHS**(16)



Series A4086

# High Pressure Polyethylene Rubber Blend Reinforced Chemical Spray & Transfer Hose

A premium chemical spray and transfer hose for applications requiring greater chemical-resistance . . . excellent for high pressure tree and orchard spraying, as well as paint, solvent and chemical transfer.

#### **Construction:**

- Tube Co-extruded blue LLDPE/rubber blend.
- Reinforcement High tensile strength yarn ... two-pass spiral construction.
- Cover Blue rubber blend compound.

#### Features:

- Excellent chemical-resistance.
- Extremely light weight.
- Excellent low temperature properties.
- Pin-pricked cover vents vapor . . . helps prevent ballooning.

- Silicone-free.
- RoHS⁽¹⁶⁾ compliant.

#### **Applications:**

- For use in applications where additional chemical resistance is required . . . see chemical resistance chart, referring to both core and cover materials, on Page 66.
- High pressure tree, orchard and vineyard spraying.
- Concrete curing and spraying.
- Paint and solvent transfer.
- Chemical transfer.



#### Service Temperature Range: -40°F (-40°C) to +130°F (+54°C)

Nomin	Nominal Specifications													
Series         Size         Nominal         Nominal         Max. Working         Standard         Approx.           No.         Code         ID         OD         Pressure† (PSI)         Length         Wt. per														
No.	Code	(In)	(mm)	(in)	(mm)	@ 70°F (20°C)	@ 122°F (20°C)	Coils	Pkg.					
A4086 A4086 A4086 A4086	06 08 12 16	3/8 1/2 3/4 1	9.5 12.7 19.1 25.4	.688 .840 1.140 1.400	17.5 21.3 29.0 35.6	800 800 800 400	300 300 250 125	300/100 ft. 300/100 ft. 300/100 ft. 200/100 ft.	33/11 lbs. 45/15 lbs. 72/24 lbs. 65/33 lbs.					

**† Note:** Working Pressure decreases as temperature increases. Pressure ratings can only be obtained with proper coupling procedures.

Note: Use of hydraulic or reusable-type fittings are not recommended for coupling Kuri Tec[®] hose products. Hose claims involving use of these fittings will be disallowed.

NOTE: For details of the following compliances mentioned above, refer to footnotes listed on page 63.

# **RoHS**(16)

Please refer to the back page for the location of your nearest warehouse for availability of products/sizes shown.

# Series A1687 800 PSI PVC/Polyurethane Blend Reinforced Spray Hose

Unique PVC/polyurethane blended core provides excellent resistance to hydrocarbon-based tree spray, lawn care and pest control chemicals. Reinforced with high tensile strength yarn. PVC ribbed cover provides abrasion resistance.

#### **Construction:**

- Tube Black PVC/polyurethane blend.
- Reinforcement High tensile strength yarn two-pass spiral construction.
- Cover Ribbed PVC.

#### **Features:**

- Extremely tough and kink resistant.
- PVC/polyurethane blended core provides better chemical resistance than comparable all-PVC hoses.
- Ribbed cover provides excellent abrasion-resistance.

- 800 PSI working pressure.
- Pin-pricked cover vents vapor . . . helps prevent ballooning.
- Silicone-free.

**Performance-Plus** 

TREE SPRAYING

One-piece lengths.

#### **Applications:**

- Tree and orchard spraying.
- Agricultural spraying.
- Commercial weed spraying.



#### Service Temperature Range: +15°F (-10°C) to +160°F (+70°C)

Nom	inal S	pecifi	catior	IS									
Series No.         Size Code         Nominal ID         Nominal OD         Max. Working Pressure† (PSI)         Standard Coil         Approx. Wt. per Pkg.           300 ft         (In)         (mm)         @ 70°E (20°C)         @ 122°E (50°C)         Lengths         300 ft         300 ft         Coil         120°E (50°C)         Lengths         120°E (50°E)         Lengths         120°E (50°E)         1													
No.	Code	(In)	(mm)	(In)	(mm)	@ 70°F (20°C)	@ 122°F (50°C)	Lengths	300 ft. Coil	400 ft. Coil			
A1687	06	3/8	9.5	.650	16.5	800	450	300 or 400 ft.	41 lbs.	54 lbs.			
A1687	08	1/2	12.7	.850	21.6	800	450	300 or 400 ft.	68 lbs.	90 lbs.			
A1687	10	5/8	15.9	1.030	26.2	800	400	300 ft.	96 lbs.	—			
A1687	12	3/4	19.1	1.170	29.7	800	400	300 ft.	126 lbs.	_ /			

**† Note:** Working Pressure decreases as temperature increases. Pressure ratings can only be obtained with proper coupling procedures.

Note: Use of hydraulic or reusable-type fittings are not recommended for coupling Kuri Tec[®] hose products. Hose claims involving use of these fittings will be disallowed.



CONTROL SPRAYING!

Unique PVC/polyurethane blended core provides excellent resistance to hydrocarbon-based lawn care and pest control chemicals. Reinforced with high tensile strength yarn. PVC ribbed cover provides abrasion resistance.

#### **Construction:**

- Tube Black PVC/polyurethane blend.
- Reinforcement High tensile strength yarn two-pass spiral construction.
- Cover Ribbed PVC.

#### **Features:**

- Extremely tough and kink resistant.
- PVC/polyurethane blended core provides better chemical resistance than comparable all-PVC hoses.
- Ribbed cover provides excellent abrasion-resistance.

- 600 PSI working pressure.
- Pin-pricked cover vents vapor . . . helps prevent ballooning.
- Silicone-free.
- One-piece lengths.

#### **Applications:**

- Agricultural spraying.
- Commercial weed spraying.
- Pest control spraying.

## Service Temperature Range: +15°F (-10°C) to +160°F (+70°C)

1	omina	<b>Specifications</b>	1
		opoontoations	

	_									
Series	Size	Nomir	nal ID				Vorking re† (PSI)	Standard Coil	Approx. Wt. per Pkg.	
No.	Code	(In)	(mm)	(In)	(mm)	@ 70°F (20°C)	@ 122°F (50°C)	Lengths	300 ft. Coil	400 ft. Coil
A1661	06	3/8	9.5	.650	16.5	600	350	300 or 400 ft.	41 lbs.	54 lbs.
A1661	08	1/2	12.7	.790	20.1	600	350	300 or 400 ft.	57 lbs.	76 lbs.
A1661	10	5/8	15.9	1.030	26.2	600	300	300 ft.	96 lbs.	—
A1661	12	3/4	19.1	1.170	29.7	600	300	300 ft.	126 lbs.	ノ

**† Note:** Working Pressure decreases as temperature increases. Pressure ratings can only be obtained with proper coupling procedures.

Note: Use of hydraulic or reusable-type fittings are not recommended for coupling Kuri Tec[®] hose products. Hose claims involving use of these fittings will be disallowed.

# Series K4131, K4132, K4137 600 PSI PVC Spray Reinforced Hose



Excellent quality spray hoses made with premium quality PVC compounds, ideally-suited for lawn and ornamental spray applications using wettable powder chemicals. (Not recommended for high pressure tree spray applications.)

## **Construction:**

- K4131 Yellow, K4132 Orange and K4137 Mint Green.
- Tube Yellow, Orange, or Mint Green PVC.
- Reinforcement High tensile strength yarn; one-pass spiral construction.
- Cover Yellow, Orange, or Mint Green ribbed PVC.

#### **Features:**

- Economically priced.
- Ribbed cover for reduced drag and increased flexibility.
- Pin-pricked cover vents vapor . . . helps prevent ballooning.
- Non-marking.

- Light weight easily coiled after use.
- Longitudinal reinforcing yarns enhance coupling retention and reduce elongation under pressure.
- Chemical resistance of quality PVC for the transfer or spraying of "wettable powder" type chemicals. Not recommended for use with emulsifiable chemicals based on hydrocarbon carriers.
- Silicone-free.
- One-piece lengths.

#### **Applications:**

- Lawn spraying.
- Agricultural spraying.
- Vineyard spraying.
- Nursery spraying.
- · Building washdown.

#### Service Temperature Range: +25°F (-5°C) to +150°F (+65°C)

Non	ninal S	<b>Specifica</b>	tions									
	dard Stoc		Size	Nomi	nal ID	Nominal OD		Max. Working Pressure† (PSI)		Standard Coil	Approx. Wt. per Pkg.	
K4131 Yellow	K4132 Orange	K4137 Mint Green	Code	(In)	(mm)	(In)	(mm)	@ 70°F (20°C)	@ 122°F (50°C)	Lengths	300 ft.	400 ft.
~	~	<b>v</b>	06	3/8	9.5	.625	15.9	600	250	300 or 400 ft.	35 lbs.	46 lbs.
~	~	<b>v</b>	08	1/2	12.7	.790	20.0	600	250	300 or 400 ft.	54 lbs.	72 lbs.

**† Note:** Working Pressure decreases as temperature increases. Pressure ratings can only be obtained with proper coupling procedures.
 **Note:** Use of hydraulic or reusable-type fittings are not recommended for coupling Kuri Tec[®] hose products. Hose claims involving use of these fittings will be disallowed.



Unique PVC/polyurethane blended core provides excellent resistance to hydrocarbon-based lawn care and pest control chemicals. Reinforced with high tensile strength yarn. PVC ribbed cover provides abrasion resistance.

#### **Construction:**

- Tube Black PVC/polyurethane blend.
- Reinforcement High tensile strength yarn.
- Cover Ribbed PVC.

#### Features:

- Extremely tough and kink resistant.
- PVC/polyurethane blended core provides better chemical resistance than comparable all-PVC hoses.

- Ribbed cover provides excellent abrasion-resistance.
- 300 PSI working pressure.
- Pin-pricked cover vents vapor . . . helps prevent ballooning.
- Silicone-free.
- One-piece lengths.

#### **Applications:**

- Pest control spraying.
- Agricultural spraying.
- Commercial weed spraying.

#### Service Temperature Range: +15°F (-10°C) to +160°F (+70°C)

## **Nominal Specifications**

Series	Code		nal ID	Nomii	nal OD		Vorking re† (PSI)	Standard Coil	Approx. Wt. per Pkg.	
No.	Code	(In)	(mm)	(In)	(mm)	@ 70°F (20°C)	@ 122°F (50°C)	Lengths	300 ft. Coil	400 ft. Coil
A1628	06	3/8	9.5	.625	15.9	300	150	300 or 400 ft.	36 lbs.	47 lbs.
A1628	08	1/2	12.7	.770	19.6	300	150	300 or 400 ft.	49 lbs.	65 lbs.
A1628	12	3/4	19.1	1.060	26.9	200	100	300 ft.	80 lbs.	—
A1628	16	1	25.4	1.306	33.2	200	100	200 ft.	67	bs.

**† Note:** Working Pressure decreases as temperature increases. Pressure ratings can only be obtained with proper coupling procedures.
 **Note:** Use of hydraulic or reusable-type fittings are not recommended for coupling Kuri Tec[®] hose products. Hose claims involving use of these fittings will be disallowed.

# Series K4350 EVA Yarn-Reinforced Spray Hose



A yarn reinforced EVA hose suitable for low pressure spraying and transfer of agricultural chemicals.

#### **Construction:**

- Tube Translucent EVA copolymer.
- Reinforcement High tensile strength yarn.
- Cover Translucent EVA copolymer.

## **Features:**

- Highly flexible.
- Higher working pressures than non-reinforced EVA tubing.
- Excellent low temperature flexibility.
- Excellent chemical-resistance.

- Silicone-free.
- One-piece lengths.
- RoHS⁽¹⁶⁾ compliant.

#### **Applications:**

- Agricultural spray applications, including anhydrous ammonia fertilizer.
- Low pressure lawn spray.
- Low pressure transfer of liquids and gases, including chemicals.

## Service Temperature Range: -30°F (-35°C) to +150°F (+65°C)

Non	ninal S	pecif	icatio	ns											
Series	Di i Rgi														
No.	Code	(In)	(mm)	(In)	(mm)	@ 70°F (20°C)	@ 122°F (50°C)	Coil	Reel	Coil	Reel				
K4350	06	3/8	9.5	.594	15.1	300	100	300 ft.	500 ft.	22 lbs.	41 lbs.				
K4350	08	1/2	12.7	.719	18.3	250	75	300 ft.	500 ft.	26 lbs.	51 lbs.				
K4350	12	3/4	19.1	.970	24.6	150	40	300 ft.		36 lbs.	—				
K4350	16	1	25.4	1.313	33.4	150	30	200 ft.	—	47 lbs.	レーノ				

**† Note:** Working Pressure decreases as temperature increases. Pressure ratings can only be obtained with proper coupling procedures.

NOTE: For details of the following compliances mentioned above, refer to footnotes listed on page 63.

# **RoHS**⁽¹⁶⁾



# Series A9350 Polyethylene Yarn-Reinforced Dual Line Spray Hose

Special light weight dual line reinforced hose which offers chemical resistance along with ease of handling for spraying of herbicides and fertilizers.

#### **Construction:**

- Tube Special translucent LLDPE.
- Reinforcement High tensile strength yarn.
- Cover Special "low friction" translucent copolymer.

#### **Features:**

- Extremely light weight.
- Exceptionally low resistance to dragging.

- Both core and cover offer excellent chemical-resistance and resistance to environmental stress cracking.
- Silicone-free.
- One-piece lengths.
- RoHS(16) compliant.

#### **Applications:**

- Spot herbicide treatment, while fertilizing.
- Automatic dilution of liquid concentrate at the spray head.

#### Service Temperature Range: -30°F (-35°C) to +150°F (+65°C)

## **Nominal Specifications**

Numma	i She		auv	115								
		Lin	ie 1			Lin	e 2		Max. Working	Pressure† (PSI)	Standard	Approx.
Part No.	Nom	inal ID	Nomi	nal OD	Nom	inal ID	Nomi	nal OD	@ 70°F (20°C)	@ 122°F (50°C)	Length	Wt. per
NU.	(In)	(mm)	(In)	(mm)	(In)	(mm)	(In)	(mm)	@ 70 F (20 C)	@ 122 F (50 C)	Coils	Pkg.
A9350-04060-039	5 1/4	6.5	.457	11.6	3/8	9.5	.593	15.1	250	100	300 ft.	37 lbs.
A9350-04060-049	5 1/4	6.5	.457	11.6	3/8	9.5	.593	15.1	250	100	400 ft.	49 lbs.
A9350-04080-038		6.5	.457	11.6	1/2	12.7	.740	18.8	250	100	300 ft.	46 lbs.
*A9350-04080-045	5 1/4	6.5	.457	11.6	1/2	12.7	.740	18.8	250	100		

Note: Individual components of Series A9350 Dual Line Spray Hose are available on special order as Series A1710S.

**† Note:** Working Pressure decreases as temperature increases. Pressure ratings can only be obtained with proper coupling procedures.

NOTE: For details of the following compliances mentioned above, refer to footnotes listed on page 63.

*Non stock item.

# RoHS⁽¹⁶⁾

# Kuri Tec® Performance – Plus Warranty Program

Subject to the provisions below, products sold or distributed by Seller are warranted to be free from defects in material and workmanship for the following time periods:

 For Kuri Tec[®] Series K4131, K4132, K4137, A1628, A1661, A1687 and A9350 spray hoses — a period of three years from the date of purchase.

Use of hydraulic or reusable-type fittings are not recommended for coupling Kuri  $\text{Tec}^{\otimes}$  spray hose products. Hose claims involving use of these fittings will be disallowed.

A phone call to our Customer Service Department; in the U.S., Kuriyama of America, Inc., Schaumburg, IL (847)-755-0360 or in Canada, (519) 753-6717 Kuri Tec Corporation, Brantford, ON, Canada should be made to report any product claims." "The Seller, Kuriyama of America, Inc. or Kuri Tec Corporation, (please refer to address information on back page of catalog) may require a prepaid return of the affected hose before the following refund/credit schedule can be implemented. Note: Any hose that is to be returned must be fully drained. MSDS, Material Safety Data Sheets must also be submitted to Kuriyama of America, Inc. or Kuri Tec Corporation (please refer to address information on back page of catalog), via mail or fax prior to any authorized return.

For claims made the Seller's liability is limited exclusively to the following:

1. For claims made during the first year: Full replacement of hose or a credit of the original purchase price at Seller's option.

- For claims made during the second year, for spray hoses having a three year warranty: A credit for two thirds of the original purchase price will be refunded as a credit.
- For claims made during the third year, for spray hoses having a three year warranty: A credit for one third of the original purchase price will be refunded as a credit.

This warranty is in lieu of and excludes all other warranties, expressed, implied, statutory, or otherwise created under applicable law including, but not limited to, the warranty of merchantability and the warranty of fitness for a particular purpose. In no event shall seller or the manufacturer of the product be liable for special, incidental, or consequential damages, including loss of profits, whether or not caused by or resulting from the negligence of seller and/or the manufacturer of the product, unless specifically provided herein. In addition, this warranty shall not apply to any products or portions thereof which have been subjected to abuse, misuse, improper

installation, maintenance, or operation, electrical failure or abnormal conditions, and to products which have been tampered with, altered, modified, repaired, reworked by anyone not approved by seller, or used in any manner inconsistent with the provisions of the "Cautionary Statement" above or any instructions or specifications provided with or for the product. No distributor is authorized to extend any other warranty on behalf of the Seller.

2/2005

#### Please refer to the back page for the location of your nearest warehouse for availability of products/sizes shown.

# **Considerations for Selecting and Using Spray Hose**

One of the most demanding hose applications is chemical spray, as seen in lawn care and pest control. The hose is subject to both internal and external stress. Internal hose stress results from the high pressures used and the aggressive nature of the chemicals. External stress is applied to the hose by pulling and dragging the hose, as well as exposure to the freshly applied chemicals.

Several Kuri Tec[®] hoses are offered for use in chemical spray applications and, in order to obtain optimum performance and service life, it is essential that the proper hose be selected and that proper care be taken in handling the hose.

## What type of chemical is being conveyed?

In general, lawn care and pest control chemicals fall into two classifications, based on the physical form of the substance: wettable powders (WP) and emulsifiable liquid concentrates (EC).

Wettable powders are supplied in dry powder or granular form and are dissolved in water to create a sprayable solution. The substances are generally stable when in solution and will not "settle out" when allowed to stand. All of our pest control, lawn, and tree chemical spray hoses will handle most of these wettable concentrates in aqueous solutions at normal suggested concentrations.

Emulsifiable concentrates are supplied in a liquid form in which the herbicide or pesticide is dissolved in a carrier that is itself a solvent or oil-based substance. When mixed with water, these substances become "emulsions" in which the chemicals are not truly dissolved in the water. When allowed to stand, the chemicals will separate from the water, generally floating to the top. The emulsified carriers themselves have an effect on the hose's core tube and, in combination with the other chemicals being used, can have a significant effect on the hose material when they separate and form a more concentrated phase.

For emulsifiable concentrate chemicals, we suggest the use of Kuri Tec hoses using PVC/Polyurethane blend compounds in the core tube, such as Series A1628, A1661 and A1687. "All PVC" spray hoses such as Series K4131

are not suggested for use with these chemicals, because of the possibility of phase separation in the mixture.

Regardless of the type of hose used with the emulsifiable concentrate chemicals, it is recommended that the hose be drained if it is going to stand for an extended period of time, since even on a reel the chemicals may separate out of the water emulsion and collect in concentrated bands at the top of the reel.

NOTE: All Kuri Tec hose suggestions are for aqueous solutions or emulsions of the chemical herbicide, pesticide or fertilizer in the suggested concentrations. For transfer of an emulsifiable concentrate in its pure form, a premium chemical spray hose such as Series A4086, with its polyethylene liner, is suggested.

# At what working pressure and operating temperature will the hose be used?

All hoses, but particularly thermoplastic hoses, are affected by temperature. As the operating temperature rises, the material will soften slightly and the working and burst pressures will be reduced. It is not unusual for the hose temperature in a lawn spraying application to rise to 120° F. in summer. The individual pressure rating tables should be consulted to determine the maximum working pressure at 122° F. In general, one can expect a reduction of 40% to 60% in the working pressure rating at 120° F., when compared to the working pressures for the same hose at 70° F. This factor must be considered when selecting the proper hose.

## What type of fittings should be used?

As explained in the Fitting Compatibility Guide on pages 64-65, a double-barbed fitting held in place with two band clamps appears to be the best choice for Kuri Tec spray hoses. In addition, the use of spring guards is highly recommended in order to prevent kinking of the hose at the fittings. Properly crimped ferrules over multi-barbed fittings are also suitable, provided a gap is provided at the end of the ferrule to avoid "wicking" of the fluid along the yarn.


			Descript	ion			Suit	ability
Series	Core		Jacket F	Properties		Working	Wettable	Emulsifiable
	Materials	Material	Color	Surface	Perforations	Pressure† (PSI @ 70°F)	Powders	Liquids
K3150	PVC	PVC	Clear	Smooth	No	250	Yes	No
K4131, 32, 37	PVC	PVC	Yellow	Ribbed	Yes	600	Yes	No
A1628	PVC/TPU	PVC	Grey	Ribbed	Yes	300	Yes	Yes
A1661 (i)	PVC/TPU	PVC	Yellow	Ribbed	Yes	600	Yes	Yes
A1687 (i)	PVC/TPU	PVC	Green	Ribbed	Yes	800	Yes	Yes
A4086 (i)	LLDPE	TPE	Blue	Smooth	Yes	800	Yes	Yes (ii)
A1710S	LLDPE	EVA	Translucent	Smooth	No	250	Yes	Yes (ii)
K4350	EVA	EVA	Translucent	Smooth	No	150 - 250	Yes	Yes (ii)

# **Summary of Suggested Spray Hose Applications**

**† Note:** Working Pressure decreases as temperature increases. Pressure ratings can only be obtained with proper coupling procedures.

**NOTE** : (i) Two-pass reinforcement provides improved kink resistance and pressure performance.

(ii) Suitable for transfer of emulsifiable concentrate in undiluted form.



# Series A1243 Non-Toxic PVC Air Breathing Hose

A specially-designed non-toxic air breathing hose that provides low temperature flexibility and low odor.

#### **Construction:**

- Tube Clear PVC compound, formulated in compliance with FDA⁽⁰³⁾ and RoHS⁽¹⁶⁾ requirements.
- Reinforcement High tensile strength yarn.
- Cover Non-toxic, U. V. and weather resistant black PVC compound.

#### **Features:**

- Good low temperature flexibility.
- Low odor, compared with traditional rubber hose.
- Heavy wall construction matches the dimensions of rubber hose.

- Light-wall version available (1/4" size).
- One-piece lengths.
- Hose meets NIOSH⁽¹⁴⁾ requirements for Type C respirator.

## Applications:

- General Type C air supply lines.
- Paint spray booths.
- Indoor, in-plant air service.
- Outdoor, open air service.

# Service Temperature Range: -15°F (-26°C) to +150°F (+65°C)

Nomi	Nominal Specifications														
Series	No Code US COD														
NO.	Code	(In)	(mm)	(In)	(mm)	@ 70°F (20°C)	@ 122°F (50°C)	Coils	Pkg.						
A1243H	04	1/4	6.5	.625	15.9	250	150	300 ft.	42 lbs.						
A1243	04	1/4	6.5	.500	12.7	250	150	500 ft.	40 lbs.						
A1243H	06	3/8	9.5	.688	17.5	250	150	300 ft.	43 lbs.						
A1243H	08	1/2	12.7	.840	21.3	250	150	300 ft.	66 lbs.						

**† Note:** Working Pressure decreases as temperature increases. Pressure ratings can only be obtained with proper coupling procedures.

NOTE: NIOSH only certifies complete breathing respirators and does not issue certifications on individual components, such as hoses. All replacement hoses for NIOSH-certified apparatus must have prior NIOSH certification as a part of that unit.

NOTE: For details of the following compliances mentioned above, refer to footnotes listed on page 63.

# FDA⁽⁰³⁾, NIOSH⁽¹⁴⁾, RoHS⁽¹⁶⁾

Please refer to the back page for the location of your nearest warehouse for availability of products/sizes shown.

# Series A1263 **Low Temperature Non-Toxic PVC Air Breathing Hose**



This specially-designed non-toxic/low odor air breathing hose provides air service in extreme low temperature conditions.

## **Construction:**

- Tube Clear PVC compound, formulated in compliance with FDA⁽⁰³⁾ and RoHS⁽¹⁶⁾ requirements.
- Reinforcement High tensile strength yarn.
- Cover Non-toxic, U. V. and weather resistant black PVC compound.

#### Features:

- Provides increased low temperature flexibility versus Series A1243 hose.
- Low odor, compared with traditional rubber hose.
- · Heavy wall construction matches the dimensions of rubber hose.

- One-piece lengths.
- Hose meets NIOSH⁽¹⁴⁾ requirements for Type C respirator.

## **Applications:**

- Outdoor, open air service in extreme low temperature conditions.
- General Type C air supply lines.
- Paint spray booths.
- Indoor, in-plant air service.


Nomi	nal Sp	ecifica	tions						
Series	Size	Nom	ninal D		ninal OD	Max. W Pressur		Standard Length	Approx. Wt. per
No.	Code	(In)	(mm)	(In)	(mm)	@ 70°F (20°C)	@ 122°F (50°C)	Coils	Pkg.
A1263 A1263	04 06	1/4 3/8	6.5 9.5	.585 .720	14.9 18.3	300 300	180 180	500 ft. 300 ft.	64 lbs. 52 lbs.

Service Temperature Range: -40°F (-40°C) to +150°F (+65°C)

**† Note:** Working Pressure decreases as temperature increases. Pressure ratings can only be obtained with proper coupling procedures. NOTE: NIOSH only certifies complete breathing respirators and does not issue certifications on individual components, such as hoses. All replacement hoses for NIOSH-certified apparatus must have prior NIOSH certification as a part of that unit.

NOTE: For details of the following compliances mentioned above, refer to footnotes listed on page 63.

# FDA⁽⁰³⁾. NIOSH⁽¹⁴⁾. RoHS⁽¹⁶⁾



# Series A4164 Conductive PVC Air Hose with PVC Cover

Uniquely different PVC air hose that prevents static build-up without the need of a static wire.

#### **Construction:**

- Tube Co-extruded electrically-conductive PVC.
- Reinforcement Spiral polyester yarn.
- Cover Red weather resistant PVC.

## Features:

- Continuous flexible conductive liner assures contact with fittings, without special preparation or clamping techniques.
- No wires to break when the hose is flexed.
- Distinctive color and branding allows easy identification.
- Silicone-free.
- One-piece lengths.
- Branded as "Conductive Air".
- Non-marking non-perforated cover.

## **Applications:**

- In-plant air service where static dissipation is required.
- Air lines for painting equipment.
- Applications requiring the use of grounded pneumatic tools.

## **Electrical Data:**

- Resistance is less than 100,000 ohms per foot when tested with an ohmmeter, with normal open-circuit output voltage of 500 VDC.
- Note: Conductivity is through the inner liner only. To dissipate static electricity, the hose must be fitted with a grounded conductive coupling. When measured through the wall of the hose, the product demonstrates electrical insulation.

Nom	inal Sp	pecifi	cation	S							
Series	Size	Nomi	nal ID	Nomir	nal OD		Vorking re† (PSI)		idard h Coils		ox. Wt. Pkg.
No.	Code	(In)	(mm)	(In)	(mm)	@ 70°F (20°C)	@ 122°F (50°C)	Reel	Coil	Reel	Coil
A4164 A4164 A4164	04 06 08	1/4 3/8 1/2	6.5 9.5 12.7	.500 .625 .813	12.7 15.9 20.7	300 300 300	180 180 180	500 ft. 500 ft. 500 ft.	100 ft. 100 ft. 100 ft.	44 lbs. 58 lbs. 93 lbs.	8 lbs. 11 lbs. 18 lbs.

#### Service Temperature Range: +14° F (-10° C) to +150° F (+65° C)

**† Note:** Working Pressure decreases as temperature increases. Pressure ratings can only be obtained with proper coupling procedures.

# Series A4176 Conductive PVC Air Hose with Polyurethane Cover

Uniquely different PVC air hose that prevents static build-up without the need of a static wire.

## **Construction:**

- Tube Co-extruded electrically-conductive PVC.
- Reinforcement Spiral polyester yarn.
- Cover Blue polyurethane for superior abrasion resistance.

#### **Features:**

- Continuous flexible conductive liner assures contact with fittings, without special preparation or clamping techniques.
- No wires to break when the hose is flexed.
- Distinctive color and branding allows easy identification.
- Silicone-free.
- One-piece lengths.
- Branded as "Conductive Air".



- Excellent chemical and abrasion resistance afforded by polyurethane cover.
- Non-marking non-perforated cover.

## Applications:

- In-plant air service where static dissipation is required.
- Air lines for painting equipment.
- Applications requiring the use of grounded pneumatic tools.

#### **Electrical Data:**

- Resistance is less than 100,000 ohms per foot when tested with an ohmmeter, with normal open-circuit output voltage of 500 VDC.
- Note: Conductivity is through the inner liner only. To dissipate static electricity, the hose must be fitted with a grounded conductive coupling. When measured through the wall of the hose, the product demonstrates electrical insulation.

Nom	inal Sp	pecifi	cation	S							
Series	Size	Nomi	nal ID	Nomir	nal OD		/orking ·e† (PSI)		idard h Coils		ox. Wt. Pkg.
No.	Code	(In)	(mm)	(In)	(mm)	@ 70°F (20°C)	@ 122°F (50°C)	Reel	Coil	Reel	Coil
A4176 * A4176 A4176	04 06 08	1/4 3/8 1/2	6.5 9.5 12.7	.500 .625 .813	12.7 15.9 20.7	300 300 300	180 180 180	500 ft. 500 ft. 500 ft.	100 ft. 100 ft. 100 ft.	44 lbs. 58 lbs. 93 lbs.	8 lbs. 11 lbs. 18 lbs.

Service Temperature Range:  $+14^{\circ}$  F ( $-10^{\circ}$  C) to  $+150^{\circ}$  F ( $+65^{\circ}$  C)

**† Note:** Working Pressure decreases as temperature increases. Pressure ratings can only be obtained with proper coupling procedures.

*Non stock item.



# NAUTILUS[™] Series K2W Weighted Aeration Tubing

A special weighted flexible PVC tubing that is ideal for trouble free delivery of air to pond aeration systems.

#### **Construction:**

Special black weighted PVC compound ensures durability, reliability and sink-ability while in use.

#### Features:

- Remains flexible for use in a wide range of temperatures.
- Greatly reduces installation time, requires no maintenance following instructions.
- Naturally sinks without the use of additional weights or anchors.
- Available in 3/8", 1/2", 5/8, 3/4 and 1" ID sizes to fit most aeration systems.

• Packaged in coils or reels depending on application lengths required.

#### **Applications:**

- Pond and lake aeration.
- Water recirculation.
- Ice clearing.
- Wastewater lagoons.
- Commercial hatcheries.

Nomina	l Specificat	ions					
Series No.	Size Code	Nomi	nal ID	Nomi	nal OD	Standard Length	Approx. Wt.
		(In)	(mm)	(In)	(mm)	Coils	lbs/Pkg.
K2W	0611	3/8"	9.5	0.690	17.5	300 ft.	60 lbs.
K2W	0815	1/2"	12.7	0.960	24.4	200 ft.	80 lbs.
K2W	1017	5/8"	15.9	1.065	27.1	100 ft.	44 lbs.
K2W	1220	3/4"	19.1	1.275	32.4	100 ft.	63 lbs.
K2W	1627	1"	25.4	1.690	42.9	100 ft.	111 lbs.

Service Temperature Range: 25°F (-4°C) to +150°F (+65°C)

Note: The Nautilus Weighted Aeration Tubing ID sizes and specification information listed above are based on average dimensions. Special ID sizes and lengths are available on request. All products are priced on request. Check with your local sales office for additional details.

# RoHS⁽¹⁶⁾

# Series K7000 Anti-Stat Blasting Tubing


A specially formulated anti-static PVC tubing for the loading of ammonium nitrate/fuel oil blasting agents used in the mining and construction industries.

## **Construction:**

Specially-formulated anti-static PVC compound.

## **Features:**

- Conductivity effectively limits build-up of static electricity; provides path for its safe dissipation to ground.
- Bleeds off static charges built up during pneumatic loading of Ammonium Nitrate/Fuel Oil mixtures.
- Sufficient resistance guards blasting circuit against stray electrical currents.
- Wear resistance smooth interior and exterior surfaces, combined with tough material formulation, provide good wear resistance.
- Self-extinguishing characteristics.
- Excellent flexibility sufficiently flexible to handle easily, yet rigid enough to reach upwards into collars of steeply-inclined holes.



- Easily identifiable co-extruded continuous orange stripe makes tubing visible in underground lighting.
- Embossed branding provides lasting identification.
- Packaged for ease of handling and shipping.

## **Applications:**

- Bulk unloading of ammonium nitrate/fuel oil blasting agents in small diameter holes.
- Successfully used for years with Orica's blast hole chargers, intermediate loaders and the Penberthy Anoloader.
- Mining and construction site blasting.

Nomi	nal Sp	pecifica	tions								
Series	Size	Inside D	iameter	Approx.	. O.D.	Max	к. <b>W.P</b> .	Approx. Wt. per 100 ft.	Approx. Mass per 100 m	Length	/Coil
No.	Code	Inches	mm	Inches	mm	PSI	MPa	(lbs.)	(kg.)	ft.	m
K7000	10	5/8	16	55/64	22	120	0.83	17.5	25	200	61
K7000	12	3/4	19	1 1/16	27	120	0.83	28	40	200	61
K7000	16	1	25	1 21/64	34	120	0.83	38	55	300	91
K7000	20	1 1/4	32	1 5/8	41	120	0.83	55	78	100	30

Service Temperature Range: -30°F (-35°C) to +150°F (+65°C)

NOTE: A new coil of tubing can have its pliancy restored by the application of heat before it is placed in service underground. This will facilitate handling and its attachment to pneumatic loading equipment. Steam or very hot water passed through the coiled tubing will remove the "set" from the new tubing and allow it to be straightened easily. The tubing should then be left to cool in the straight position.



# **Custom Services**

- Custom Colors/Tints
- Striping
- Private Branding (Logos)
- Custom Packaging/Labeling



- Twin Weld (Permanent and Strippable)
- Special Sizes
- In-Line Cut to Length

- Custom Dies
- Assembly Services

# **Custom Compounds/Extrusions**

- Co-extrusions
- Anti-Static
- UV Stabilization
- Anti-Microbial
- Custom Application Compounds

# **Custom Applications**



**Conductive Powder Paint Hoses - Powder Painting Industry.** 

**Dual Conductive Hoses for Air and Spray Applications.** 



**Company Profile** 

Company Na	me	Co	ntact	
Address		City	State	Zip
Phone		_ Fax	E-mail	
Application	Details			
Application _			_What is being transporte	d?
Mostly Indoo	r Use 🗅 🛛 Outdoor Use 🗆	I	Solid 🗅 Liquid 🗅 Gas 🕻	c
Normal worki	ing pressure	psi @ ° F/C	Is it hazardous? Yes 🗅	No 🖵
Max. working	pressure	psi @ ° F/C	Food Grade? Yes	) No 🗆
			Required Approvals?(NS	F, USDA, 3A, IAPMO, etc.)
Developme	nt Details			
ID:	" +/		Color: 🛛 Clear	
OD:	" +/		Translucent (	(Tint) Color:
Wall:	" +/		Opaque (Soli	id) Color:
Cover Finish:	Dull 🗅 High Gloss 🗅		Kuri Tec color acceptable	Color match required
Branding:	Standard Kuri Tec B	Branding		
	Custom Branding –	Message:		
Packaging:	Coils	ft Boxes	ft Reels	ft
	Cut Length	ft/ir	Tolerance	ft/in
Othe	er:			
Annual Volum	ne:	Relea	se Quantity:	
lt's a	s easy as 123!	1. Photocop 2. Complete 3. Fax	-	
For U.S. In Fax Numbe	quiries: ers: (800) 800-032(	0 or (847) 885-099		ada Inquiries: nber: (519) 753-7737

# **ISO 9001 Registration**

Kuri Tec® hose and tubing products are manufactured in our own plants, which are ISO 9001 Registered facilities in Canada and the United States.

The ISO 9001 family of standards represents an international consensus on good management practices with the aim of ensuring that the organization can time

and time again deliver the product or services that meet the customer's quality requirements.

ISO 9001 is a quality assurance model against which a plant's quality system can be audited. The standard sets out the requirements for an organization whose business processes range all the way from design and development to production.

# **Compliance Footnotes for Kuri Tec[®] Catalog Products**

Many of the Kuri Tec hose & tubing products comply with one or more of the regulatory requirements pertaining to specific applications, such as:

- (01) 3A- The PVC compound complies with the criteria in 3-A Sanitary Standards for Multiple-Use Plastic Materials, number 20.
- (02) ASME A112.18.6 When properly coupled with suitable fittings, this hose will pass the performance tests as outlined in the ASME standard A112.18.6 for Flexible Water Connectors.
- (03) FDA The PVC ingredients used are sanctioned for food contact use under CFR title 21, parts 170-199 or FD&C Act, section 409(h), notifications relating to food contact substance.
- (04) FDA Material complies with 21 CFR 177.1350.
- (05) FDA Material complies with 21 CFR 177.1520 (c) 3.1 (b).
- (06) FDA Type 1, Class A, Category 4 Polyethylene (complies with FDA21 CFR 177.1520 for Olefin Polymers (par (c) 3.2a).
- (07) FDA Material conforms to FDA CFR 21-177-2600.
- (08) IAPMO certified under standard TS 25 reinforced hoses for recreational-vehicle pressurized water systems for use with cold water.
- (09) NSF The polyurethane material is listed under NSF Standard 61.
- (10) NSF This hose is certified under NSF/ASNI standard 61: Drinking Water System Components – Health Effects. This product has also been evaluated for use in Mechanical Plumbing Device applications with a maximum use restriction of 130 sq. in./L. This certification applies only to the hose without other components attached to the hose. This hose is certified to NSF/ANSI standard 372: Drinking Water System Components – Lead Content and conforms with the lead content requirements for "lead free" plumbing as defined by California, Vermont, Maryland, and Louisiana state laws and the U.S. Safe Drinking Water Act.
- (11) NSF The inner core tube PVC material is certified under NSF/ ANSI standard 51: Food Equipment Materials and is also certified as Pipes and Related Products under NSF/ANSI standard 61: Drinking Water System Components – Health Effects. The inner core tube PVC material is certified to NSF/ANSI standard 372: Drinking Water System Components – Lead Content and conforms with the lead content requirements for "lead free" plumbing as defined by California, Vermont, Maryland, and Louisiana state laws and the U.S. Safe Drinking Water Act.
- (12) NSF The hose is certified under NSF/ANSI standard 51: Food

Equipment Materials and is also certified as Pipes and Related Products under NSF/ANSI standard 61: Drinking Water System Components – Health Effects. This hose is certified to NSF/ ANSI standard 372: Drinking Water System Components – Lead Content and conforms with the lead content requirements for "lead free" plumbing as defined by California, Vermont, Maryland, and Louisiana state laws and the U.S. Safe Drinking Water Act.

- (13) NSF The hose is certified under NSF/ANSI standard 51: Food Equipment Materials. The inner surface PVC material is also certified as Pipes and Related Products under NSF/ANSI standard 61: Drinking Water System Components – Health Effects. The inner core tube PVC material is certified to NSF/ANSI standard 372: Drinking Water System Components – Lead Content and conforms with the lead content requirements for "lead free" plumbing as defined by California, Vermont, Maryland, and Louisiana state laws and the U.S. Safe Drinking Water Act.
- (14) NIOSH –When coupled with suitable fittings and apparatus, this air breathing hose will satisfy the NIOSH Air-Supply-Line requirements and tests of Type C Respirators as described in Table 8 to 42 CFR Part 84, subpart J including the test for permeation of hose by gasoline. NOTE: NIOSH only certifies complete breathing respirators and does not issue certification on individual components, such as hoses. All replacement hoses for NIOSH-certified apparatus must have prior NIOSH certification as a part of that unit.
- (15) Phthalate Free Manufactured from all phthalate free materials
- (16) RoHS The product complies with the requirements of the EU directive 2002/95/EC which is on the restriction of the use of certain hazardous substances in electrical and electronic equipment.
- (17) UL The clear PVC plastic material has been tested and conforms to UL94 Flame Class HB.
- (18) USDA The PVC hose has been found chemically acceptable for use in slaughtering, processing, transporting, or storage areas in direct contact with meat or poultry food product prepared under Federal Inspection.
- (19) USP The PVC compound has been tested and meets the requirements of the USP guidelines, for Class VI Plastics.
- See Kuri Tec products on our web site for more details.

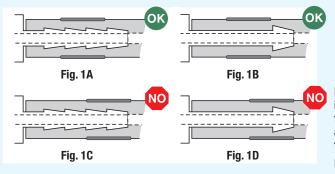


# Fitting Suggestions for Kuri Tec® Hose & Tubing

It is extremely important that the fitting and hose or tubing be properly matched in size and type. The insert should always be slightly larger than the tubing to create a slight expansion of the tube and provide a good consistent seal. If a clamp or ferrule is used to compress the hose, caution must be used to prevent over-crimping the ferrule or over-tightening the clamp. More pressure does not necessarily improve fitting retention.

We do not recommend the use of reusable fittings unless the hose and fitting have been specifically designed to be compatible and have been thoroughly tested in combination prior to use.

## **Clamps over barbed fittings**



In the illustrations above, the clamps are properly positioned in Figure 1A and 1B, directly over the middle barbs and behind the first barb. This is extremely important in the case of single-barb fittings, as shown in Figure 1B, since the barb is generally much larger than the shank of the fitting. The compressed material cannot pass over the barb when under tension, thus securely holding the fitting to the hose.

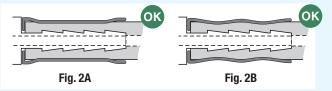
In Figures 1C and 1D, the clamp has been improperly positioned too close to the end of the fitting. In Figure 1C, only the barb nearest the end of the fitting is effective in maintaining fitting retention. The first two barbs serve no purpose whatsoever in providing fitting retention or leak resistance. In Fig. 1D, the situation is even worse, since the clamp can very easily cut the core tube over the enlarged barb, leading to leakage and subsequent cover blisters or bursts.

When choosing multi-barb fittings for use with Kuri Tec hose, as in Fig. 1A and 1C, it is important that the barbs not be too deep. The core tubes in Kuri Tec hoses are generally somewhat harder than conventional rubber tubes and therefore the material cannot flow into the deep barb, as it would with a soft rubber compound.

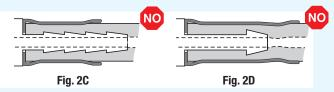


## Ferrules crimped over barbed fittings

When properly crimped, a metal ferrule over a multibarbed fitting can provide excellent fitting retention and leak resistance. However, excessive crimping pressure can damage the core tube, leading to hose failure. Extreme care must also be taken to control the crimping diameter for hydraulic fittings. For this reason, as a general rule we do not recommend the use of one-piece crimped hydraulic fittings with Kuri Techoses.



In figures 2A and 2B above, two styles of crimping die have been used successfully. The ferrules and fittings are properly matched in length.

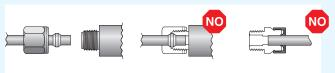


In Fig. 2C, the ferrule is much shorter than the barbed insert. Without the protection of the ferrule, repeated harsh flexing of the hose at the fitting can damage the tube. In addition, the short ferrule does not take full advantage of the sealing or retention properties of the barbed insert.

In figure 2D, there are two potential problems: 1) The excessively-long ferrule can reduce the inside diameter of the hose just beyond the fitting; and 2) a single-barb fitting is not the ideal insert for a crimped ferrule. Because of the increased depth of the single barb, the tube can be cut by the force of the crimping before sufficient compression is exerted on the shank of the fitting.

## **Compression Fittings**

Compression fittings depend solely on contact with the outer surface of the tubing to provide sealing and holding power. There is no seal on the inner surface of the tubing. With the exception of 220/221 Series LLDPE tubing, we do not recommend the use of compression fittings with Kuri Tec hose and tubing. To work properly, the material must be hard and smooth and there must be no yarn reinforcement layer.

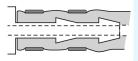


**Compression Sleeve** 

Push-to-connect

## Fitting suggestions for Kuri Tec® spray hoses

In addition to the properly installed fittings shown in Fig. 1A, 1B, 2A and 2B above, we also suggest the use of a two-barb clamped fitting when high pressures are involved.



The double-barb fitting, held in place by two properly positioned clamps, provides excellent fitting retention and

leak resistance without risk of damage to the core tube or deterioration of the yarn reinforcement due to wicking.

#### Hose failure near a fitting

A hose is most susceptible to failure near the fitting. The installation of the fitting involves some risk of damage to the core tube. There is also some possibility of slight leakage along a fitting and subsequent yarn wicking, particularly if a one-piece crimped fitting is used. The greatest amount of flexing often occurs near the fitting at either the supply or service end of the hose.

In the investigation of a hose failure near the fitting, it is essential that the fitting/hose interface be examined. In the field, if the failure or deterioration is isolated to the area near the fitting, it is best to cut off the end of the hose, reinstall a new fitting, and monitor the hose in service to see if the problem reoccurs.

If the problem involves a spray hose and fluid slowly leaking through the cover perforations near the fitting, the most likely cause is wicking along the reinforcing yarn from the end of the hose or from a cut or break in the core tube. Such wicking can extend over several feet and a leak may be seen at a considerable distance from the source of the leak.

If a hose is being returned to the supplier for investigation of a failure, it is essential that the fitting . . . or at least the section of hose in contact with the fitting . . . be returned. Only by examining the inner surface of the tube that was in contact with the fitting can one determine with certainty if the problem began at the fitting.

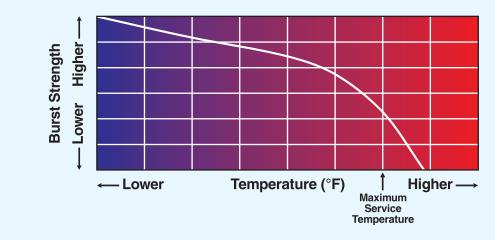
# WARNING

The above comments and fitting suggestions are intended for use as guidelines only. The information provided is based on tests which we believe to be reliable and on our past observations and experience. No warranty is expressed or implied, as applications and methods of fitting installation can vary widely. Before placing a hose in service, the user *must* determine the suitability of the fitting and hose/tube for his or her intended use. The user assumes all risk and liability resulting from the use of any Kuri Tec product with any fitting whatsoever.

# **Temperature Dependence of Pressure Rating**

As a general rule, the working pressure ratings for plastic reinforced hoses are based on room temperature conditions. The maximum allowable pressure for a hose decreases as the temperature increases and the material becomes softer and more elastic. Fitting retention decreases at higher temperatures as the compression on the material declines. Working pressure ratings can be affected significantly by the type of fitting used, the method of attachment, and the temperature to which the hose assembly is exposed in service. Repeated intermittent periods of exposure to elevated temperatures can affect fitting retention and it is, therefore, very difficult to assign working pressure ratings at high temperatures. The graph below demonstrates the overall trend.

# Burst strength decreases as temperature increases



# **Working Pressure Ratings**

Working pressure ratings are given in this catalog at 70°F and 122°F. Between 122°F and the maximum service temperature, it must be noted that a rapid decline in the pressure rating of the hose may occur, and all factors relating to the hose, fittings and service conditions must be taken into consideration.

No warranty is expressed or implied, as applications and methods of fitting installation may vary widely. Before placing a hose in service, the user *must* determine the suitability of the product under the correct working conditions, and assumes all risk and liability in connection therewith.

# **Chemical Resistance Guide**

Many new materials have been developed to handle the wide range of modern chemicals being used in industry today. Many of these materials are now being used in the construction of Kuri Tec[®] hose and tubing products.

The following guide has been prepared to assist the user in the selection of the correct hose for the application. The recommendations are based on the best chemical data available at the time of printing. This guide will be continuously reviewed and new information added as it becomes available.

A material's resistance to the effects of a chemical depends not only upon the particular chemical, but also on other factors such as length of exposure, service temperature, pressure, fluid velocity, and the relative concentration of each component in multi-component mixtures. Therefore, no guarantee is expressed or implied. The chemical resistance ratings for materials are based on pure material samples and may not take into account specific factors related to the material when used in a hose or tube. It is always advisable that the product be tested under actual conditions.

Additionally, the Chemical Resistance Guide which follows does not imply conformance to any food handling regulations or federal or state/provincial laws governing hose and tubing applications.

Before using any Kuri Tec hose/tubing product with any chemical substance the user must determine the suitability of the product for his/her intended use. The user assumes all risk and liability for the use of any Kuri Tec product with any chemical or other substance.

# **Key to Chemical Resistance Guide Ratings**

- E = Excellent Little or no effect due to exposure to the chemical.
- G = Good Satisfactory service expected, but some deterioration may occur after lengthy exposure or under extreme conditions.
- L = Limited Variable resistance depending upon the conditions of use (e.g. nature of the chemical, its concentration, service temperature, pressure, etc.).
- U = Unsuitable Not resistant. Not recommended for use under any conditions.
- C = Cautionary Although the chemical resistance of the material may be good, special factors exist that must be considered in hose applications, such as regulatory issues, permeation of vapors, and safety, health or environmental concerns.
- = No Data

## Key: E=Excellent G=Good L=Limited U=Unsatisfactory C=Cautionary -=No Data

Material Handled	P	/C	PVC Ble	end	Rub Ble	end		) PE (°F)		/A	TI	PU	Material Handled	P	/C	PVC Ble		Ble	nd	LLD	PE (°F)	EV	/A	TP	יט
	70	150	70		-					150	70	150		70	150	70		-					150	70	150
Acetaldehyde Acetate Solvents - Pure Acetic Acid - Glacial Acetic Acid 0-10% Acetic Acid 10-20%	U U L G	U U G L	U U G G	U U G G	L G U E G	U L U G L	G E L E	L G U G	G L U E E	U U E G	U L U U U	U U U U U	Arylsulfonic Acid Asphalt ASTM #1 Oil ASTM #3 Oil ASTM Fuel A	L L L L	U U U U U	L L L L	U U U U U	– L –	-	– L – –	– U –	_ U _ _	– U –	U G G G	U L G G
Acetic Acid 20-30 Pct Acetic Acid 30-60% Acetic Acid 80% Acetic Acid Vapors Acetic Anhydride	G G L G U	L L G U	G G L G U	L L G U	G L U G U	L U L U	E G U G U	G L U L U	E L G L	L U L L	•	U U U U U	ASTM Fuel B ASTM Fuel C Barium Carbonate Barium Chloride Barium Hydroxide	U U E L	U U E L	U U E L	U U E L	– E E E	– E E E	– E E E	– E E E	– E E E	- - - -	G G E G	L E E L
Acetone Acetylene Acrylonitrile Adipic Acid Alcohol (See Type)	U C L G	U C U L	U C L G	U C U L	L U G	U U L –	E U - E	G U - G	L U – E	U U G –	L C - U -	U C - U	Barium Sulfate Barium Sulfide Beer Beet-Sugar Liquor Benzaldehyde	E E E U	E L E U		E E - U	E E E U	E E E U	E E E E	E L E G	E E E L	- - - U	-	E E - U
Allyl Alcohol 96% Allyl Chloride Alum Aluminum Chloride Aluminum Fluoride	U U E G	U U E G	U U E G	U U E G	E G G G	G L G G	E G G G	G L G G	E L G G	G U G L	U U G G	U U G L	Benzene Benzoic Acid Benzol Bismuth Carbonate Black Liquor (Paper industry)	U G U E E	U L U E E	L G L E	U L U E	U G U E	U G U E	E G U E	L G U E	U G U E E	U - U -	U L	U U U E
Aluminum Hydroxide Aluminum Nitrate Aluminum Oxychloride Aluminum Sulfate Ammonia - Aqueous	L E E L	L E E U	L E E L	L E E U	G E G G	G E G G	G E G E	G E G G	G E G E	G - -	G L G U	L L G U	Bleach - 12.5% Active CL Borax Boric Acid Boron Trifluoride Brake Fluid	G E E U	L E E U	G E E U	L E E U	G E E E	L E E -	G E E E	L E E E	G E E E	- - - -	L G E U	U E U E U
Ammonia - Dry Gas Ammonia - Liquid Ammonium Carbonate Ammonium Chloride Ammonium Fluoride 25%	L U E U	U U E U	L U E U	U U E U	E G E G	E L E G	E E E G	G L E G	E E E G	– U –	U U G L	U U E L U	Brine Bromic Acid Bromine - Liquid Bromine - Water Butadiene	E U U L	E L U U U	E U U L	E L U U L	E G U U U	E G U U U	E G U U U	E G U U U	E G U U U	– U U U	Ű	U U U U
Ammonium Hydroxide 28% Ammonium Metaphosphate Ammonium Nitrate Ammonium Persulfate Ammonium Phosphate	L E E G	U E E G	L E E G	U E E G	G G E G	G G E G	E G E E	E G E G	E E E E	E - -	L G G G	U G G G	Butane Butanol - Primary Butanol - Secondary Butter Butyl Acetate	C U U L U	C U U L U	C U U L	C U U U	U E E U	U G G U	U E L U	U G L U	U G G U	U - - U	L L –	C U U - U
Ammonium Phosphate – Neutral Ammonium Sulfate Ammonium Sulfide Ammonium Thiocyanate	E E E	E E E	E E E	E E E	G E E	G E E	E E E	G E E	E E E	- - -	G E G	G E G	Butyl Alcohol Butyl Cellosolve Butyl Phenol Butylene Butyric Acid 20%	L U L C L	U U U C U	L U L C L	L U U C U	E G U U U	G L U U U	E U U U	G G U U U	E - U - U	- U - U	L - C L	U - C U
Amyl Acetate Amyl Alcohol Amyl Chloride Aniline Aniline Chlorohydrate	U L U U U	U U U U U	U L U U U	U U U U U	U G U U U	U L U U U	L G U U U	U L U U U	U G U U U	– L – U U	U U - U U	U U - U U	Calcium Bisulfite Calcium Carbonate Calcium Chlorate Calcium Chloride Calcium Hydroxide	E E E L	E E E L	E E E L	E E E L	E E E E	E E E E	E E E E	E E E E	E E E E	- - - -	E G E	E L G L
Aniline Hydrochloride Animal Oils Anthraquinone Anthraqunonesulfonic Acid Antimony Trichloride	U L E E	U U E E	U L E E	U U E E	U U E E	U U E E	U L E E	U U E E	U L E E	U U - -	U G - U E	U L - U E	Calcium Hypochlorite Calcium Nitrate Calcium Sulfate Cane Sugar Liquors Carbon Bisulfide	E E E U	E E E U	E E U	E E U	E E G U	E E G U	G E G U	E E G U	G E G U	- - - U		U E - -
Apple (Sauce or Juice) Aqua Regia Aromatic Hydrocarbons Arsenic Acid 80%	E L U E	E U U G	– L – E	– U – G	– U – E	– U – G	E U – E	E U G	– U – G	_ U _	– U – U	– U – U	Carbon Dioxide (Aqueous Solution) Carbon Dioxide Gas (Wet) Carbon Monoxide	E E E	E E E	E E E	E E E	E E G	E E G	E E G	E E G	E E G	- -	Е	E E E



# **HEMICAL RESISTANCE**

## Key: E=Excellent G=Good L=Limited U=Unsatisfactory C=Cautionary – =No Data

Material Handled	P١	/C	PVC Ble	nd	Rub Ble	nd	LLL		E/	/A	TF	PU	]	Material Handled	PV	C	PVC Ble		Ble	nd	LLU		EV	A	TP	U
	70	150	70		-			• (°F) 150		150	70	150			70	150	70		-			(°F) 150		150	70 ·	150
Carbon Tetrachloride Carbonic Acid Casein Castor Oil Catsup	U L E E	U U L G	L G E E	U G E E	U G E	U G E	L G E	U G E U –	U G E	U G - U -	L U E	U U E E	J	Diethylene Glycol Diglycolic Acid Di-isodecyl Phthalate Dimethylamine Dioctyl Phthalate	G E U U U	L G U U U	G E - U U	L	E E U	L G	E E -		G E –		U _ _	
Caustic Potash Caustic Soda Cellosolve Chloracetic Acid Chloral Hydrate	L L E E	L U U E	L G E	L L U E	L G U U	L L U U	L G U	L	L G L U L	– U U U	L G	U U L U L		Disodium Phosphate Distilled Water Ethers Ethyl Acetate Ethyl Acrylate	E U U U	E U U U	E L L U	E U U U		E U U -		E L G	E U L	– E U U	E	E L L U
Chloric Acid 20% Chlorinated Hydrocarbons Chlorine Gas (Dry) Chlorine Gas (Moist) Chlorine Water 2%	E U G L G	E U G U L	E U G L G	E U G L	– U U U L	– U U U U	– U U G	– U U U L	– U U G	– U U U L	-	U U U U U		Ethyl Alcohol 0-50% Ethyl Alcohol 50-98% Ethyl Chloride Ethyl Ether Ethylene Bromide	G L U U E	L U U U U	E G U U U	G L U U U	L U U	U	E U U U		G L U U U	L U U U U	U G	L G U L U
Chlorine Water Saturated Chlorobenzene Chloroform Chlorsulfonic Acid Chrome Alum	L U U L E	U U U U E	L U U L E	U U U U E	– U U G	– U U G	E U L U E	G U U G	E U U U E	L U U G	-	– U U U E		Ethylene Dichloride Ethylene Glycol Ethylene Oxide Fatty Acids Ferric Chloride	U E U E	U E U E E	U E U E E	U E U E	U E U G E	U G U L E	U E U G E	U G U L E	U E U L E	U G U U	G U	U L U L E
Chromic Acid 10% Chromic Acid 25% Chromic Acid 30% Chromic Acid 40% Chromic Acid 50%	G G L L	L U U U	L	L U U U	G L L L	L U U U	G G L L	L U U U	<b>.</b>	– U U U	U U	U U U U U		Ferric Nitrate Ferric Sulfate Ferrous Chloride Ferrous Sulfate Fish Solubles	E E E E	E E E E	E E E E	E E E U	E E E E	E E E E	E E E E	E E E E	E E E E		E E	E E E G
Chromic Acid Plating Solution Cider Citric Acid Coal Tar	– E E U	– L U	– – E U	– – E U	– – E U	– – E U	– E U	– G U	E E U	E L E U	U - U U	U - U U		Fluorine Gas - Dry Fluorine Gas - Wet Fluoroboric Acid Fluorosilicic Acid Foric Acid	U U E E	U U E L	U U E E E	U U E L	G	U U E L G	Е	U U G G	G	_	Ŭ E	U U E U U
Coconut Oil Copper Chloride Copper Cyanide Copper Fluoride 2% Copper Nitrate	G E E E	L E E G	E E E E	G E E E	G E E E	L E E G	G E E E	L E E G	L E E E	U   	E E E E	E - E E		Formaldehyde (40% Aqueous) Formic Acid 3% Formic Acid 10% Formic Acid 25%	U - -	U _ _	G  	G - -	G - -	L - -	G - -	L - -	E E E	G E E		- - -
Copper Sulfate Corn Oils Cottonseed Oil Creosote Cresol	E G U U	G G L U U	E - E U -	E - E U -	E - U U	E G U U	E L U U	E U G U U	E E U U	– – U U		E  E  U		Formic Acid 50% Formic Acid 100% Freon-12 Fructose Fruit Pulps and Juices	– L E E	– U E E	– G –	- L -	Е	– L E E	– G E E	– L E E	Ē	E U - -	E	– E E E
Cresylic Acid 50% Crude Oil - Sour Crude Oil - Sweet Cyclohexane Cyclohexanol	U L U U	U U U U U	L L U U	L U U U U	U U U L L	U U U U U	U U G G	U U G L	U U U L E	U U U L	E G	U E L U		Fuel Oil Furfural Furfuryl Alcohol Gallic Acid Gas - Coke Oven	G U E G	L U E G	G U E G	L U E G	U _	U _	U _	U U E -	U U U E	U U U -	Ū _ _	G U - G
Cyclohexanone Demineralized Water Dextrin Dextrose Di-acetone Alcohol	U E E E	Е			U E E	U E E E	G E E E	L E E G	_	L E - -	U E E E			Gas - Natural (Dry) Gas - Natural (Wet) Gasoline Gasoline - Refined Gasoline - Sour	C C U L L	C C U U U	C C U G	C C U U U	L	U U U U U	U U G L U		– U	U U - U U	C E E	C C G G
Diazo Salts Dichlorobenzene Diesel Oils Diethyl Ether	E U L U	E U U U	E U L U		E  	_	E L G	G U L	_	– U – U	– G G	L		Gelatine Glucose Glycerine (Glycerol) Glycol	E E E	E E E		E E E		E E E	E E E		E E E		_	

## Key: E=Excellent G=Good L=Limited U=Unsatisfactory C=Cautionary -=No Data

Motorial Harrie	PV	/C	PVC Ble		Rub Ble		LLC	DPE	E\	/A	T	PU		Motoriel Handler	P\	/C	PVC/ Blen		Rubl Blei		LLD	PE	EV	Ά	TP	U
Material Handled	70	150	70		emp					150	70	150		Material Handled	70	150	<b>70</b> 1		-		ure	• •	70	150	70 ·	150
Glycolic Acid 30% Grease Green Liquor (Paper industry) Heptane	E E E L	E L E U	E E G	E G E U		E _		E - E U		- - U			-	L Linseed Oil Liquors (Chemical) Lubricating Oils Magnesium Carbonate Magnesium Chloride	E E G E E	E G L E E	E E G E	E G G E E	U _ U	U - U E E	L E U	U G U	L E U E E		E - E E	E - E E E
Hexadecanol Hexane Hexanol, Tertiary Hydrobromic Acid 20% Hydrochloric Acid 10%	– L E E	– U G G	– L E E	– U G G	– G G E	– L G E	– E G E	U E G E	U - G E	U - U - E	– G U U	- - U U		Magnesium Hydroxide Magnesium Nitrate Magnesium Sulfate Maleic Acid 25% Aqueous Maleic Acid 50%	L E E	L E E E	Е	L E E	E E G	E E G	Е	E G	E E E E	– – E E	E	L E U
Hydrochloric Acid 48% Hydrofluoric Acid 4% Hydrofluoric Acid 10% Hydrofluoric Acid 48% Hydrofluoric Acid 60%	E G G G	G G L U U	E G G G	G G L U	E G G G	G G L L	E G G G	G G L L	G E E E	– E E E	U U U U U	U U U U U		Maleic Acid Concentrated Malic Acid Mayonnaise Mercuric Chloride Mercuric Cyanide	– E G U	– E L U	– G	– E G U	– G G G	_ G	G — G	_ G	E G G G	G - G G	_	– U – L
Hydrofluorosilic Acid Hydrogen Hydrogen Bromide (Dry) Hydrogen Chloride (Dry) Hydrogen Cyanide	G C - C	L C - C	G C - C	L C - C	- C - C	- C - C	- C - C	- C - C	– C E C	– E E C	U C - U	U C - U		Mercurous Nitrate Mercury Methyl Acetate Methyl Alcohol Methyl Bromide	G G U L U	G G U U U	G U L	G G U U U	-	G	G	G	G G U E U	– L U – U	_	G  U 
Hydrogen Peroxide 3 -12% Hydrogen Peroxide 30% Hydrogen Peroxide 50% Hydrogen Peroxide 90% Hydrogen Phosphide	E E U E	G G L U L	E E U E	G G L U L	G G U G	L U U G	G G U G	L U U G	G G U U E	L U U E	L U	L L U U		Methyl Chloride Methyl Ethyl Ketone Methyl Isobutyl Ketone Methyl Sulfate Methyl Sulfaric Acid	U U U E E	U U G E	Ŭ E	U U G E	L –	U U U G	E E -	G G	U L L E	U U U E	L – E	U U G U
Hydrogen Sulfide (Aqueous Solution) Hydrogen Sulfide - Dry Hydrombromic Acid 20% Hydroquinone	E E E	E E G E	E E E	E E G E	E E G E	G G E	E E G E	G G E	E E G E		– – U E	– – U E		Methylated Spirit Methylene Chloride Milk Mineral Oils Mineral Spirits	U E G	– U E L	-	– U – E	_	– U – U	E	-	E U G L	G U L U	_	– U – E
Hypochlorous Acid Inks Iodine (In Alcohol) Iso-octane Isopropyl Acetate	E U L U	E - U U U	E - U L	E - U U -	E - U -	G - U -	E E U -	G E U -	L E U –	U E U -	L - U -	U - U -		Molasses Monochlorobenzene Naphtha Napthalene Nickel Acetate	E U U U E	E U U E	U L	E U U U E	E  U L E	E  U U E	_ G	_ L	E  U E	– U U	_ G	E  U  E
Isopropylalcohol Jelly Jet Fuels JP 3, 4, 5 Kerosene Ketones	E U U U	G E U U U	E U L U	G - U U U	E - U U L	– U U	E - L E	E - U G	E - U L	– – U U	E	– L G L		Nickel Chloride Nickel Nitrate Nickel Sulphate Nicotine Nicotine Acid	E E E E	E E E G	E E E	E E E E	E E E E	E E E E	E E E	E E E	E E E E	- - - -	E E C	E E C C
Kraft Liquor (Paper industry) Lacquer Thinners Lactic Acid 28% Lard Oil Lauric Acid	E U E E	E U E G E	E U E E	E U E E	E G E G	G L L L	E E G L	G G L U		– U – L	– G L E L	– U G U		Nitric Acid (Anhydrous) Nitric Acid 10% Nitric Acid 25% Nitric Acid 35% Nitric Acid 40%	U E G G	U G L L	G G G	U L L L	G L	L U	G G G	G G U	U G L L	U G L U U	U U U U U	U U
Lauryl Chloride Lauryl Sulfate Lead Acetate Lead Arsenate Lead Nitrate	E E E E	E E E E	E E E E	E E E E	L U E -	U U E -	L U E -	U U E -	L U E E	– U – E E	– E	G - E -		Nitric Acid 50% Nitric Acid 60% Nitric Acid 68% Nitric Acid 70% Nitrobenzene	G G L U U	U U U U U	G L U	U U U U U	U U	U U U	L U U	U U		U U U U U	U U U U U	U U U
Lead Tetra-ethyl Lemon Juice Lime Sulfur Linoleic Acid	E E E	E G E E	E - E E	E - E E	_ G _	_ G	_ G	_ G _	E - G -	E - -	- - L	- - U		Nitrous Oxide Oils and Fats Oils, Petroleum Oleic Acid	E E G	E G G L	Е		G	L	– G L	L	G	– U U U	Е	E E U



# CHEMICAL RESISTANCE

## Key: E=Excellent G=Good L=Limited U=Unsatisfactory C=Cautionary -=No Data

EVA TPU

70 150 70 150

E – E E E – E E E – G G E – E G

E – G G E – – –

C C C C E - G G E - E E

E – E G

E – U U EEEE EEEE G – G L

UUGL E – E E E E - -E – E E E – E E E – E E

- - E E UUCC E E - -E – G L UUUU E E - -_ _ _ _ - - - -E E - -EEEL GLUU E E - -E – U U E E – – E – E E

E – E E E – E E G L G U E – E E E – E E

E – E E E – E E E – E E E – E E E – E E E – E E E - E GE – E E

	P۱	C	PVC Ble		Rut Ble	ober end	LLD	PE	E\	/A	T	PU	]		P	VC	PVC Ble	/PU nd	Rub Ble		LLD	PE	E
Material Handled					-		ture							Material Handled					-			(°F)	
L Oleum Orange Juice Oxalic Acid Oxygen Ozone	70 U E E E L	150 U E G G U	70 U E E L	125 U - G U	U - G	U	U G E	U L	U - G		U _ U	150 U U U E -	J	Potassium Bromide Potassium Carbonate Potassium Chlorate Potassium Chloride Potassium Chromate 40%	F E E E E E	150 E E E E E	F E E E E E	E E E E E E	E E E E E	150 G E E E	E E E E E	G E E E	E E E E E E
Palmitic Acid 10% Palmitic Acid 70% Paraffin Pentane Peracetic Acid 40%	E L L U	E U G U U	E L L U	<b>.</b>	G		G G	L U L	L		-	U U G U		Potassium Cuprocyanide Potassium Cyanide Potassium Dichromate 40% Potassium Ferricyanide Potassium Fluoride	E C E E E	E C E E	E C E E E	E C E E	E C E E E	E C E E	E C E E		E C E E E
Perchlorethylene Perchloric Acid 10% Perchloric Acid 70% Petrol Petroleum Ether	U G L U L	U L U U L	L U	U L U U L		U G L U		_ G L _	– G U U	-	– U U –	-		Potassium Hydroxide 10% Potassium Hydroxide 20% Potassium Hydroxide 35% Potassium Hydroxide Conc. Potassium Hypochlorite	L U U G	L U U L	L U U G	L U U L	E G G	E L G	E E G	Е	E G E E
Phenol Phenylhydrazine Phenylhydrazine Hydrochloride	U U L	U U U	UL	U	U L L	U	U L L	U U U	U _	U -	U _	U _		Potassium Nitrate Potassium Perborate Potassium Perchlorite Potassium	E E E	E E E	E E E	E E E	G G G	G L G	G G G	L	E G
Phosgene (Gas) Phosgene (Liquid) Phosphoric Acid 0-25% Phosphoric Acid 25-50% Phosphoric Acid 50-90% Phosphorus (Yellow)	C U E E G	C U G G L	C - E E G	C - G G L	– E E	– G	– E G L	– G G L	C - E E E U		Ū	– U U U		Permanganate 10% Potassium Persulfate Potassium Phosphate Potassium Sulfate Potassium Sulfide Potassium Thiosulfate	G - E E E	G E E E E	E E E E E	E E E E E	E - E E E	E - E E E	E - E E E	E  E	U E E E E E
Phosphorus Pentoxide Phosphorus Trichloride Photographic Developers Photographic Emulsions Photographic Fixers	L U L L		L U L L	U U	_	L U - -	Е	E E	Е	Е	- L -			Power Steering Fluid Propane Propargyl Alcohol Propyl Alcohol Propylene Dichloride	E C E U	L C E L U	E C E U	L C E U	– G E U	– U G U	– U G U		U E U
Picric Acid Pitch Plating Solutions Brass Cadmium	U G E E	U L E E	U G E E	U L E E	G - G G	U - G G	G E G	U G G	G - L L	L - -	U - E E	U - E E		Propylene Glycol Prune Juice Ritchfield "A" Weed Killer Salicylic Acid Salt Water	– E – E	– E L –	– – E – E	– G – E	- - - E	- - - E	- - - E	- - - E	E  E E
Chromium Copper Gold Judium Lead	G E E E	G E E E	G E E E	G E E E	U G G G	U G G G	U G G G		U L L L	U - - -	G E E E	G E E E E		Selenic Acid Shortening Silicic Acid Silicone Fluids Silver Cyanide	E G E E	G L E E	E - E - E	G - E - E	G - E - E	L - E - E	G E E E	L E E E	
Nickel Rhodium Silver Tin Zinc	E E E E	E E E G	E E E E	E E E E	G G G G	G G G G	G G G G	G G G G	L L L L	- - - -	E E E E	E E E E		Silver Nitrate Silver Plating Solutions Soap Solution Sodium Acetate Sodium Acid Sulfate	E E E E	E G E E	E E E E	E G E E	E E E E	E G E E	E G E E	E G L E	E G E
Potable Water Potassium Acid Sulfate Potassium Antimonate Potassium Bicarbonate Potassium Bichromate	E E E E	G E E E	– E E E	– E E E	– E E E	– G E E	E E E E	E G E E	Е	G - - -	– E E E	– E E E		Sodium Antimonate Sodium Arsenite Sodium Benzoate Sodium Bicarbonate Sodium Bisulfate	E E E E	E G E E	E E E E	E E E E	E E E E	E E E E	E E E E	E E E E	E E E
Potassium Bisulfite Potassium Bisulphate Potassium Borate 1% Potassium Bromate 10%	E G E E	E L E E	E  E E	E  E E	E  E E	E  G	E E E	E E G	E E E	- - -	E  E E	E - E E		Sodium Bisulfite Sodium Bromide Sodium Carbonate (Soda Ash)	E E	E E E	E E E	E E E	E E E	E E E	E E E	E	E E

## Key: E=Excellent G=Good L=Limited U=Unsatisfactory C=Cautionary -=No Data

Material Handled	P١	C	PVC Ble		Ble	end	LLI		E	/A	Т	PU	]	Material Handled	PV	C	PVC Ble		Ble	nd	LLD		EV	Ά	TF	PU
	70	150	70		-			e (°F) 150		150	70	150			70	150	70		-		ture 70			150	70	150
Sodium Chlorate Sodium Chloride Sodium Cyanide Sodium Dichromate Sodium Ferricyanide	G E E E	L E G E	G E E E	L E G E	E E E E	E E E E	E E E E	E E E E	E E E E		G E E E	G G E G E	-	Titanium Trichloride Toluol or Toluene Tomato Juice Transformer Oil Transmission Fluid	– U E – E	– U E L	– L – E	– U – L	– U –	– U –	– E G –	– G L –	U U L U	U U U U	– L – E	– U – E
Sodium Ferrocyanide Sodium Fluoride Sodium Hydroxide 10% Sodium Hydroxide 35% Sodium Hydroxide 50%	E L U U	E L U U	E L U U	E L U U	E E E	E E E	E E E	E E E	E E E	- - - -	E G L	E G L U		Tributyl Phosphate Trichlorobenzene Trichloroethylene Tricresyl Phosphate Triethanolamine	U U U U L	U U U U U	U U L U G	U U U U U	– U L G	– U L	– G L G	– L L L	– U U U L	– U U U	– L U	– U U
Sodium Hypochlorite Sodium Nitrate Sodium Nitrite Sodium Phosphate-Acid Sodium Silicate	E E G E	E E G E	E E G E	E E G E	E E E E	E E E E	E E E E	E E E E	E E E E	- - - -	U E U E	U E U E		Triethylamine Trimethyl Propane Trisodium Phosphate Turpentine Urea	G L L L E	L U E U E	G L G E	L U E L	– E L E	– E U E	– E G E	– E L E	– E U E	- - - -	– E E E	– E G E
Sodium Sulfate Sodium Sulfide Sodium Sulfite Sodium Thisulfate (Hypo) Soft Drinks	E E E E	E E E G	E E E	E E E E	E E E E	E E E	E E E E	E E E E	E E E G	- - - L	E E E	E E G		Urine Varnish Varsol Vegetable Oils Vinegar	E U G E	E U L E	E U - G	E U - L	E G - E	E L - G	E G E –	E L G G	E U - U E	– U – U	E E - G	E G - L
Soya Oil Soybean Oil Stannic Chloride Stannous Chloride Starch	E G E E	G L G -	– E E	– E G	– E E	– E E	– E E	– E E	– E E E	- - - E	– – E –	– G G		Vinyl Acetate Vinyl Chloride Water-Acid Mine Water Water-Distilled Water-Fresh	U U E E	U U E E	U U E E	U U E E	L – E E	U - E E E	L – E E	U  E E E	U - E E E	U - - -	U - G G	U - U U U
Stearic Acid Stoddard Solvent Styrene Sucrose Sulfur	L U G	L U U G	L G U G	L U G	E G - E	E L - E	E G - E	E L - E	E L E E	– U – E	L G - -	U U - -		Water-Salt Whey Whiskey White Gasoline White Liquor (Paper industry)	E L E E	E G U E E	E - E E	E - E E	E - U -	E - U -	E G E U	E L U U	E G - U -	– L – U	G - E -	U - G -
Sulfuric Acid 0-10% Sulfuric Acid 10-40% Sulfuric Acid 50-60% Sulfuric Acid 70% Sulfuric Acid 95%	E E E U	G G G U	E E E U	G G G U	E G L U	G G L U U	E G L U	G G U U	G G L U	– G L U U	U U U U U	U U U U U		Wines Xylene or Xylol Zinc Chloride Zinc Chromate Zinc Cyanide	G U E E	L U E E	– E E	U E E E	U E E E	– U E E	E G E E	E L E E	– U E E	– U – –	– G E E	– E E E
Sulfuric Acid 95% to Fuming Sulfurous Acid Sulphur Dioxide - Liquid Sulphur Dioxide Gas - Dry	L E L E	L E U E	L E L E	L E U E	U G U G	U L U G	U G U G	U L U G	U L U E	U U U G	U U 	U U -		Zinc Nitrate Zinc Sulfate	E E	E E	E E	E E	E E	E E	E E	E E	E E	_	E E	E E
Sulphur Dioxide Gas - Wet	L	Ū	Ĺ	U	G	L	G	L	Ē	L	-	-		Mixtures of Acids: Nitric 15%, Hydrofluoric 4%	Е	G	E	G	_	_	_	_	_	_	U	U
Sulphur Trioxide Sulphurous Acid 10% Sulphurous Acid 30% Tallow Tannic Acid	E - - E	G - - E	E - - E	G - - E	U - - E	U - - E	U - - E	U - - E	U E U E	U E U U E	- - - L	- - - U		Sodium Dichromate 13%, Nitric Acid 16%, Water	E		E		E			E	E	E	E	L
Tanning Extracts Tanning Liquors Tartaric Acid Tea (Brewed) Tetraethyl Lead	– E E G	– E G L	– E – G	– E E G	– G E –	– L E –	– G E		_	E - L -	– – L – G	– – U – G														
Tetrahydrofurane Thionyl Chloride Tin Chloride Titanium Tertachloride	U U E E	U U E U	U U E E	U U E U	U U -	U U -	U U -	U U —	U U -	U U _	U U E L	U U E U														

## CONTACT OUR SALES/WAREHOUSE LOCATIONS BELOW WHICH SERVE YOUR AREA

SOUTHWEST WAREHOUSE KURIYAMA OF AMERICA, INC. HOUSTON 531 PORTWALL STREET, SUITE 100 HOUSTON, TX 77029 Phone: (713) 674-8212 Toll Free Phone: (800) 501-6808 FAX: (713) 674-5214 Toll Free FAX: (800) 800-5214

WESTERN WAREHOUSE KURIYAMA OF AMERICA, INC. SANTA FE SPRINGS 10749 SHOEMAKER AVENUE SANTA FE SPRINGS, CA 90670-4039 Phone: (562) 941-4507 FAX: (562) 941-4507 FAX: (562) 941-8940 Toll-Free FAX: (800) 326-8940

SOUTHEAST WAREHOUSE FORTNEY SALES CO., INC. 4221 CANTRELL ROAD NW ACWORTH, GA 30101 Phone: (770) 427-6528 FAX: (770) 423-9249 Toll Free FAX: (800) 423-9249 Web Site: www.fortneysales.com E-Mail: sales@fortneysales.com

EASTERN WAREHOUSE EASTERN RUBBER & PLASTICS CO., INC. 100 GOLDMAN DR. PLUMSTED INDUSTRIAL PARK CREAM RIDGE, NJ 08514 Phone: (609) 758-0100 FAX: (609) 758-0102 Toll Free FAX: (800) 445-7138 Web Site: www.easternrubber.com E-Mail: sales@easternrubber.com

#### IN CANADA:

KURI TEC CORPORATION BOX 21052, L P M P O 140 ROY BOULEVARD BRANTFORD, ONT, CANADA N3R 7W9 Phone: (519) 753-6717 FAX: (519) 753-7737 Web Site: www.kuritec.com E-Mail: sales@kuritec.com

## **IN MEXICO:**

KURIYAMA DE MÉXICO S DE RL DE CV AV JOSE PALOMO MARTINEZ NO 520-20 BODEGA 5

PARQUE INDUSTRIAL OMOLAP APODACA, N.L. CP:66633, MÉXICO Telefonos: (81) 1086-1870 O 71 Lada sin Costo 01 800 822 52 00 FAX: (81) 1086-1869 Internet: www.kuriyama.com Correo Electronico: ventas@kuriyama.com



Visit us www.kuriyama.com On the Web!



# Kuriyama of America, Inc.

Headquarters, Sales Office and Warehouse Location 360 E. State Parkway, Schaumburg, IL 60173-5335 Phone: (847) 755-0360 • Toll-free FAX: (800) 800-0320

International FAX: (847) 885-0996 Web Site: www.kuriyama.com E-Mail: sales@kuriyama.com



**Distributed by:** 

16



©2016 Kuriyama of America, Inc. All rights reserved.